

Staff Report for Item 8a

To: Chairman Bryan Green and Historic Architectural Review

Commission Members

From: Kelly Perkins, MHP

HARC Assistant Planner

Meeting Date: July 28, 2015

Applicant: One Call Construction

Application Number: H15-01-0958

Address: #626 Grinnell Street

Description of Work:

Construction of new trellis.

Site Facts:

The frame vernacular structure at 626 Grinnell Street is listed as a contributing resource, constructed c.1906. This house currently has a trellis and a shed in the rear. Neither of these structures appear on the 1962 Sanborn map or in any historic photos, and it is obvious they are not historic.

Guidelines Cited in Review:

Outbuildings (pages 40-41), specifically guidelines 1, 3, 7, 10, and 11.

Staff Analysis

This Certificate of Appropriateness proposes demolishing a shed and an existing trellis and constructing a new trellis in the backyard. The new trellis will be larger in footprint which the dimensions of 25 feet by 19 feet, and it will be almost 9 feet tall.

Consistency with Guidelines

It is staff's opinion that the proposed trellis is consistent with the guidelines. The guidelines state that trellises are to be reviewed on a case-by-case basis. In this instance, there will be no adverse effect on the historic house and neighborhood, as the trellis is not visible, will be more attractive than the existing trellis, and will not alter the mass or scale of the structure.

APPLICATION

2794-11111-016

COMBINATION APPLICATION: FLOODPLAIN, CONSTRUCTION AND HARC

\$50.00 APPLICATION FEE NON-REFUNDABLE



City of Key West

3140 FLAGLER AVENUE KEY WEST, FLORIDA 33040 Phone: 305.809.3956

HARC PERMIT N	- 958	BUILDING PERA	2574	INITIAL & DATE
FLOODPLAIN PI	ERMIT			REVISION #
FLOOD ZONE	PANEL#	ELEV. L. FL.	SUBSTANTIAL YES	MPROVEMENT NO%

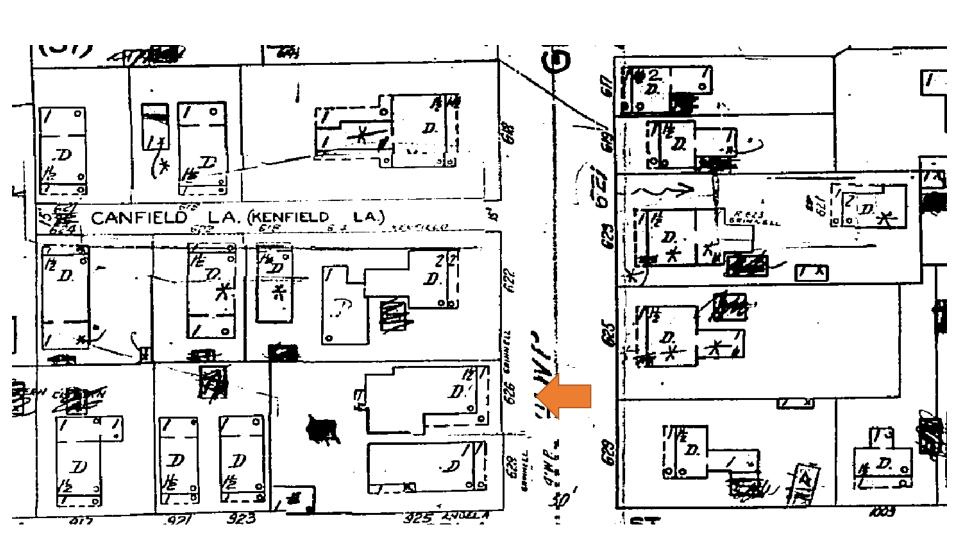
PEST, Same a second year	bry-er-fliger				YEŞ	NO	%
ADDRESS OF PROPOSED PROJECT:	626 Grinnell St. Key	/ West, FI	33040			# OF UNITS	
RE # OR ALTERNATE KEY:	00011020-000000						
NAME ON DEED:	Christopher Belland			PHONE NUMBER			
OWNER'S MAILING ADDRESS:	626 Grinnell St. Key	/ West, FI	33040	EMAIL			
CONTRACTOR COMPANY NAME:	One Call Construction	on, Inc		PHONE NUMBER	305-29	4-0945	
CONTRACTOR'S CONTACT PERSON:	David Pouliot	EMAIL dave@constructionk					com
ARCHITECT / ENGINEER'S NAME:	James Hoffman			PHONE NUMBER	(615) 9	955-0975	
ARCHITECT / ENGINEER'S ADDRESS:	7680 Buffalo Road,		. cais :	aubur aubur	narchite	ct@gmail.c	om
	Nashville TN 37221	JUN Z	O Para				
HARC: PROJECT LOCATED IN HISTORIC		DV.		EE PART C FO	R HARC AF	PPLICATION.)	
CONTRACT PRICE FOR PROJECT OR ES	STIMATED TOTAL FOR MAT	LABOR &	PROFIT:	\$800.00			
FLORIDA STATUTE 837.06: WHOEVER KNOWINGL PERFORMANCE OF HIS OR HER OFFICIAL DUTY S							
PROJECT TYPE: \(ONE OR TWO FAN		COMMER			MODEL		
CHANGE OF USE /				WITHIN FLOOD			
DEMOLITION	SITE WORK INTERIO			AFTER-THE-FA			
DETAILED PROJECT DESCRIPTION INCL	1		,	Remove	existing		
Tool Shed. Jemo +	rellis. Con	nstru	ct n	lw 7	rell	2:1	
							The control of the last
W.G. OPT-INGS ALL REDEOUGLEY ADDROVAL OFF	ALL LOCACITETICALS AND LATER	ALEA MID OF LIFE	DARWING AG AT		Ami poste Ti in		
OWNER PRINT NAME: Christopher Bell		CIES AND OTHER QUALIFIER P	DINT NAME:	avid Poul		DESCRIBED PROJE	EUI:
OWNER SIGNATURE:		QUALIFIER S		avia i odi			
Notary Signature as to owner.	25	Notary Signati	ure as to qualifier:			V	
STATE OF FLORIDA; COUNTY OF MONROE						SCRIBED BEFORE	EME
THISDAY OF	20	THIS	DAY OF	- Jan			-
24/15		- Cles	TAX	OKSA	IA DAV		
2 E E E E E E E E E E E E E E E E E E E				MY COMMIS EXPIRES	SION # EE June 12, 2	207688	
Personally known or produced 57 00	as identification.	Personally known	(407) 393-015 or produced	3 / FioridaNo	aryService.co	n s Identific	ation.
10 W 10 10 10 10 10 10 10 10 10 10 10 10 10							

PART B:

SUPPLEMENTARY PROJECT DETAILS TO AVOID DELAYS / CALL-BACKS

PROPERTY STRUCTURES AFFECTED BY PROJECT	MAIN STRUCTURE	ACCESSORY STRUCTURE SITE
ACCESSORY STRUCTURES: GAR		
FENCE STRUCTURES: 4 FT POOLS: INGROUND ABOVE		
PUBLIC POOLS REQUIRE BD. OF HEALTH LICE!		
PUBLIC POOLS REQUIRE BD. OF HEALTH LICEY		
ROOFING: NEW ROOF-OV		AWNINGBLT. UPTPOOTHER
FLORIDA ACCESSIBILITY CODE:20		,,,,,,,,,,,,,,,,,,,,,,,,,,,,,,,,,,,,,,,
		REPLACE SKIN ONLYBOULEVARD ZONE
SQ. FT. OF EACH SIGN FA	PROJECTING AWNING	HANGING WINDOW
SUBCONTRACTORS / SPECIALTY CONTRACTORS SI		
		INTAKE / EXH. FANSLPG TANKS
	STEM AIR HANDLER C	
ELECTRICAL:LIGHTING _	RECEPTACLES HOOK-UP	EQUIPMENTLOW VOLTAGE
		ASE3 PHASEAMPS
	TERAL PER BLDGINGROUN WOMEN'S UNISEX	ID GREASE INTCPTRS LPG TANKS
112011100WIO WEIG	WOMENO ONIOLX	ACCESSIBLE
PART C: HARC APPLICATI	ON FOR A CERTIFICATE	E OF APPROPRIATENESS
APPLICATION FEES: PAINTING SINGLE FAMILY:	\$10 STAFF APPROVAL: \$50	COMMISSION REVIEW \$100
PLEASE ATTACH APPROPRIATE VARIANCES / RESOL	UTIONS FROM HARC, PLANNING	BOARD OR TREE COMMISSION.
ATTENTION: NO BUILDING PERMITS WILL BE ISSUED	PRIOR TO HARC APPROVAL.	
PLEASE SEND ELECTRONIC SUBMISSIONS TO: hard		
INDICATE TYPE OF CERTIFICATE. OF APPROPRIATE	NESS:GENERAL _DEMOL	ITIONSIGNPAINTINGOTHER
ADDITIONAL INFORMATION:		
PROJECT SPECIFICATIONS: PLEASE PROVIDE PHOT	OS OF EXISTING CONDITIONS, PL TORIGINAL MATERIAL:	ANS, PRODUCT SAMPLES, TECHNICAL DATA IPROPOSED MATERIAL:
PROTESTORE A PROTESTORE A PARTICIPANT		
	ty "	
DEMOLITION, DI EACE FILL OUT THE HADO ADDENDI	V 500 0000000 00000 0000	
DEMOLITION: PLEASE FILL OUT THE HARC APPENDI	-	
DEMOLITION OF HISTORIC STRUCTURES IS NO	T ENCOURAGED BY THE HISTOR	IC ARCHITECTURAL REVIEW COMMISSION.
SIGNAGE: (SEE PART B) BUSINESS SIGN BI	RAND SIGNOTHER:	
BUSINESS LICENSE #	F FAÇADE MOUNTED, SQ. FT. OF	FAÇADE
		Oper: KEYUBLD Type: OC Drawer: 1 Date: 6/24/15 53 Receipt no: 26349
		py 2015 1000958 Receipt no: 26349
		* BUILDING PERKITS-NEW Trans number: 1.00 \$100.00
		" VISH/MASIERC 30539A 3
		Trans date: 6/24/15 Times 4350.00
	P 2 - 4 2	Time: 12:34:83

		SIGN SPECIFICATIONS		
SIGN COPY:		PROPOSED MATERIALS:	ISIGNS WITH	ILLUMINATION:
			TYPE OF LT	G.:
			LTG. LINEA	. FTG.:
MAX. HGT. OF FONTS:			COLOR ANI	TOTAL LUMENS:
IF USING LIGHT FIXTURES PLE	ASE INDICATE HOW MANY:	INCLUDE SPEC, SHEET W	TH LOCATIONS AND COLORS.	
OFFICIAL USE ONLY:	HARC S	STAFF OR COMMISSION RE	VIFW	Media
		ERRED FOR FUTURE CONS		EN END ADD'I INCO
HARC MEETING DATE:		HARC MEETING DATE:		
		HARC MEETING DATE:	HARC MEET	ING DATE:
REASONS OR CONDITIONS:				Salar College
STAFF REVIEW COMMENTS:				
		1		
HARC PLANNER SIGNATURE AI	ND DATE:	HARC CHAIRP	ERSON SIGNATURE AND DATE	
PART D: S	TATE OF FLORIDA	OFFICIAL NOTIFICA	ATIONS AND WAR	NINGS
		IRE TO RECORD A 'NOTICE OF CO		
		EMENT MUST BE RECORDED WIT IANCING CONSULT WITH YOUR L		ID A COPY POSTED ON THE JOB SITE ORE RECORDING A NOTICE
				PLIED FOR IN THIS APPLICATION,
		003 AND TO NOTIFY THE FLORIDA		
				AL RESTRICTIONS APPLICABLE TO THIS
				EQUIRED FROM OTHER GOVERNMENT
		HER STATE AGENCIES; ARMY CO		
FEDERAL LAW REQUIRES LEAD	PAINT ABATEMENT PER THE ST	TANDARDS OF THE USDEP ON S	TRUCTURES BUILT PRIOR TO	978.
DEFICIAL USE ONLY BY PLANS	EXAMINER OR CHIEF BUILDING	OFFICIAL:		IONA AD DI EVALE ADDROVAL
HARC FEES:	BLDG. FEES:	FIRE MARSHAL FEE:	IMPACT FEES:	CBO OR PL. EXAM. APPROVAL:
				DATE:
				1



1962 Sanborn Map

PROJECT PHOTOS




Property Appraiser's Photograph, c. 1965. Monroe County Public Library.









Chris Belland 626 Grinnell St. Key West, FL 33040



Project Information:

Site Address: Owner:

Chris Belland 626 Grinnell St. Key West, FL

APN: Scope:

00011020000000 **Exterior Improvements**

Vicinity Map:



TOTAL CONSTRUCTION, INC. One Call Does It All

1901 Flagler Ave - Key West, FL 33040 Tel: 305-294-0945 - Fax: 305-359-3226

CGC1327352

Sheet Index:

G-1 General Information

Site Survey **G-2**

General Notes & Design Pressures G-3

As-Built GF **A-1**

A-1.1 **Demolition Plan GF**

A-1.2 Proposed GF

A-1.3 Sliding Door Details

A-2 As-Built SF

A-2.1 **Demolition Plan SF** A-2.2 Proposed SF

A-3 As-Built Rear Yard

A-3.1 **Demolition Plan Rear Yard**

A-3.2 **Proposed Deck Foundation**

Proposed Deck Framing Plan A-3.3

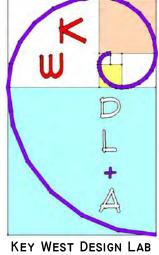
A-3.4 **Proposed Trellis**

A-3.5 **Trellis Details**

A-3.6 **Gate Details**

A-3.7 **Proposed Pool Equipment Shed**

Details



ASSOCIATES, LLC

AA26002848 1901 FLAGLER AVENUE KEY WEST, FL 33040



JAMES MARR HOFFMAN AR 15,729 (615) 955-0975

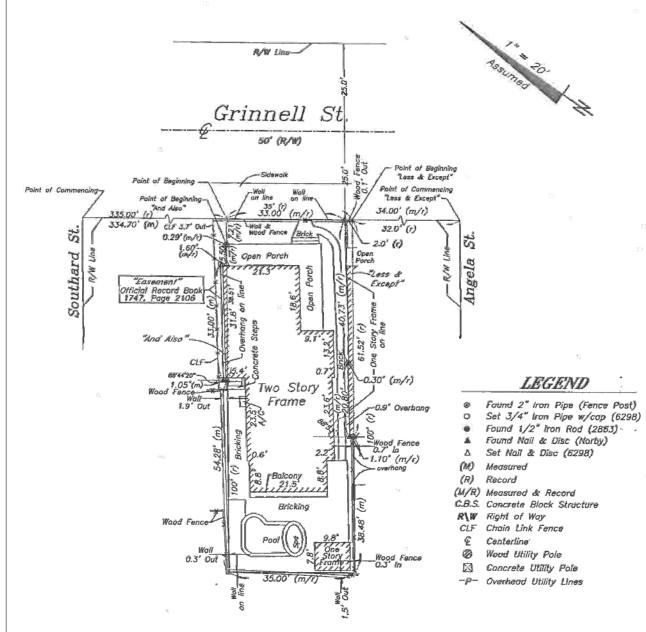
Exterior Improvements Chris Belland 626 Grinnell St. Key West, FL 33040

General Information

06/08/2015

Sheet 01 of 19

Boundary Survey Map of part of Lot 1, Square 57, Island of Key West



- 1. The legal description shown hereon was furnished by the client or their agent. This survey does not determine or imply ownership.
- 2. Underground foundations and utilities were not located.
- 3. All angles are 90° (Measured & Record) unless otherwise noted.
- 4. Street address: 626 Grinnell Street, Key West, FL.
- 5. This survey is not valid without the signature and the original raised seal of a Florida licensed surveyor and mapper.
- 6. Lands shown hereon were not abstracted for rights-of-way, easements, ownership, or other instruments of record.
- 7. North Arrow is assumed and based on the legal description.
- 8. Date of field work: March 2, 2015
- 9. Ownership of fences is undeterminable, unless otherwise noted.
- 10. Adjoiners are not furnished.
- 11. The Survey Report is not full and complete without the attached Survey Map.
- 12. All bricking and concrete is not shown.

In the City of Key West, Monroe County, Florida, being a part of Lot One (1), Square Fifty-seven (57), of the Map of the Island of Key West, delineated in February 1829 by William A. Whitehead, but more particularly described as follows: COMMENCING at a point Three Hundred Thirty-five (335) feet from the corner of Southard and Grinnell Streets and running thence along said Grinnell Street in a Southeasterly direction Thirty-five (35) feet; thence at right angles in a Southwesterly direction One Hundred (100) feet; thence at right angles in a Northwesterly direction Thirty-five (35) feet; thence at right angles in a Northeasterly direction One Hundred (100) feet, back to the Point of Beginning. LESS & EXCEPT;

A parcel of land on the Island of Key West and known on William A. Whitehead's map of said Island delineated in February A.D. 1829, as a part of Lot One (1) in Square Fifty-seven (57), said parcel being further described by metes and bounds as follows: COMMENCING at the intersection of the NW'ly right of way line of Angela Street with the SW'ly right of way line of Grinnell Street and run thence NW'ly along the SW'ly right of way line of the said Grinnell Street for a distance of 32.0 feet to the Point of Beginning; thence SW'ly and at right angles for a distance of 61.52 feet to the SW'ly face of an existing one story frame structure; thence NW'ly at right angles and along the said structure for a distance of 1.10 feet; thence NE'ly with a deflection angle of 88'53' to the right and along the said structure for a distance of 20.8 feet; thence SE'ly at right angles and along the said structure for a distance of 0.30 feet; thence NE'ly at right angles and along the said structure and along an existing wood fence for a distance of 40.73 feet to the SWly right of way line of the said Grinnell Street; thence SE'ly and along the said Grinnell Street for a distance of 2.0 feet back to the Point of Beginning. AND ALSO:

A parcel of land on the Island of Key West and known on William A. Whitehead's map of said Island delineated in February A.D. 1829, as a part of Lot One (1) in Square Fifty-seven (57), said parcel being further described by metes and bounds as follows: COMMENCING at the intersection of the Southeasterly right of way line of Southard Street with the Southwesterly right of way line of Grinnell Street and run thence Southeasterly along the Southwesterly right of way line of the said Grinnell Street for a distance of 335.00 feet; thence Southwesterly and at right angles for a distance of 7.21 feet to the Northeasterly face of an existing open porch, said point also being the Point of Beginning; thence continue Southwesterly along the previously mentioned course for a distance of 38.51 feet to the Southwesterly face of an overhang on an existing two story frame structure; thence Northwesterly with a deflection angle of 88°44'20" to the right and along the said face of the overhang for a distance of 1.05 feet; thence Northeasterly and at right angles along the Northwesterly face of said overhang for a distance of 33.00 feet; thence Southeasterly and at right angles along the Northeasterly face of said overhang for a distance of 1.60 feet to the Northwesterly face of the said open porch; thence Northeasterly and at right angles along the Northwesterly face of said porch for a distance of 5.50 feet; thence Southeasterly and at right angles along the Northeasterly face of said open porch for a distance of 0.29 feet back to the Point of Beginning.

BOUNDARY SURVEY FOR: Chris Belland and Piper Smith; City National Bank of Florida; Smith Oropeza Hawks, P.L.; Old Republic National Title Insurance Company;

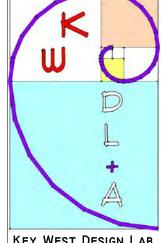
I HEREBY CERTIFY that this survey was made under my responsible charge and meets the Standard of Practice as set forth by the Florida Board of Professional Surveyors & Mappers in Chapter 5J-17, Florida Administrative Code, pursuant to Section 472.027, Florida Statutes.

THIS SURVEY IS NOT J. Lynn O'Flynn, PSM ASSIGNABLE Florida Reg. #6298

March 6, 2015

Sheet Two of Two Sheets

LYNN O'FLYNN, Inc.



KEY WEST DESIGN LAB

ASSOCIATES, LLC

AA26002848 1901 FLAGLER AVENUE KEY WEST, FL 33040 (305) 440-3960

Exterior Improvements 626 Grinnell St Chris Belland

Survey

06/08/15

Sheet One of Two Sheets

The construction, Inc.

One Call Does It All

Sheet 02 of 19

Basic Wind Speed, V: 180 mph	ASD: P = 0.6w	
Exposure Category: C	K_d = 1.0	Minimum Building 65.0 ft Dimension, L:
Mean Roof Height, h: 20.0 ft	GC_pi = 0.18	End Zone (a): 6.5 ft
Enclosure Type: Enclosed Roof Type: Gable	K_zt = 1.0	a = 10% of LHD (6.5 ft) or 0.4h (8.0 ft), whichever is
Roof Pitch: 7.00 : 12 (30.3 degrees)	K_h = 0.90	smaller but not less than 4% of LHD (2.6 ft) or 3 ft.
	q h = 74.81 ps	f
Width Height Mark (in) (in) Zone Shutter?	Area (sqft) K_z	Design q_z GC_p+ GC_p- Pressures (psf)
1 42.0 52.0 5	15.17 0.90 7	74.81 0.97 -1.34 +51.53 -68.05
2 42.0 52.0 5	15.17 0.90 7	74.81 0.97 -1.34 +51.53 -68.05
Basic Wind Speed, V: 180 mph Exposure Category: C Mean Roof Height, h: 20.0 ft	ASD: P = 0.6w K_d = 1.0	Minimum Building 22.0 ft Dimension, L:
Enclosure Type: Enclosed	GC_pi = 0.18	End Zone (a): 3.0 ft
Roof Type: Gable	K_zt = 1.0	a = 10% of LHD (2.2 ft) or 0.4h (8.0 ft), whichever is
Roof Pitch: 7.00 : 12 (30.3 degrees)	K_h = 0.90	smaller but not less than 4% of LHD (0.9 ft) or 3 ft.
Sliding Door Wall	q_h = 74.81 psf	
Width Height Mark (in) (in) Zone Shutter?	Area (sqft) K_z	Design q_z GC_p+ GC_p- Pressures (psf)
Mark (m) Lune Shutter:		
1 180.0 80.0 5		

Design Pressures for new Sliding Glass Doors - See (A-1.3)

General Conditions

American Institute of Architects A201,

General Conditions of the Contract for Construction, is hereby incorporated by reference and shall be the guideline for direction for subjects related to the work not expressly described in this document -

Code Data - 2010 FBC - Existing Building

This work shall comply with the 2010
Florida Building Code and with The City
of Key West's ordinances, amendments,
rules and regulations -

Chapter 7 - Alterations, Level 2

Alterations outlined in this scope of work shall comply with this chapter -

Chapter 14 - Construction Safeguards:
Project is not accessible to the public.
Private SFR shall be maintained in a safe workmanlike manner during the execution of alterations -

1401.3 - Required exits, existing structural elements, fire protection devices, and sanitary safeguards shall be maintained at all times during repairs.

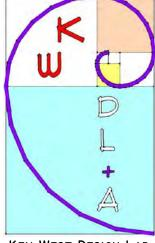
Prior to selective demolition of areas, walls, floors and roof structures shall be appropriately braced and shored to prevent collapse. Adjacent building areas are to be unoccupied during the demolition process.

Hidden Conditions:

During repairs, if structural components are determined to be damaged, damaged materials shall be removed and replaced with like kind and new connections/anchorage shall be made with appropriate *Simpson* hardware or conventional hardware as necessary -

Attachment Details						
Footers to Beams	Simpson HD5B					
Internal Structural Framing	Simpson HUS Hangars'					
Deck Framing	Simpson LUS Hangars*					
Wall Framing Bottom Plate	Simpson SP1					
Wall Framing Top Plate	Simpson SP2					
Top Plate to Roof	Simpson MTS16 MIN					
Flat Straps on all structural Headers from						
Jack to Cripple	Simpson HRS*					





KEY WEST DESIGN LAB

ASSOCIATES, LLC

AA26002848 1901 FLAGLER AVENUE KEY WEST, FL 33040 (305) 440-3960



JAMES MARR HOFFMAN AR 15,729 (615) 955-0975 AUBURNARCHITECT@GMAIL.COM

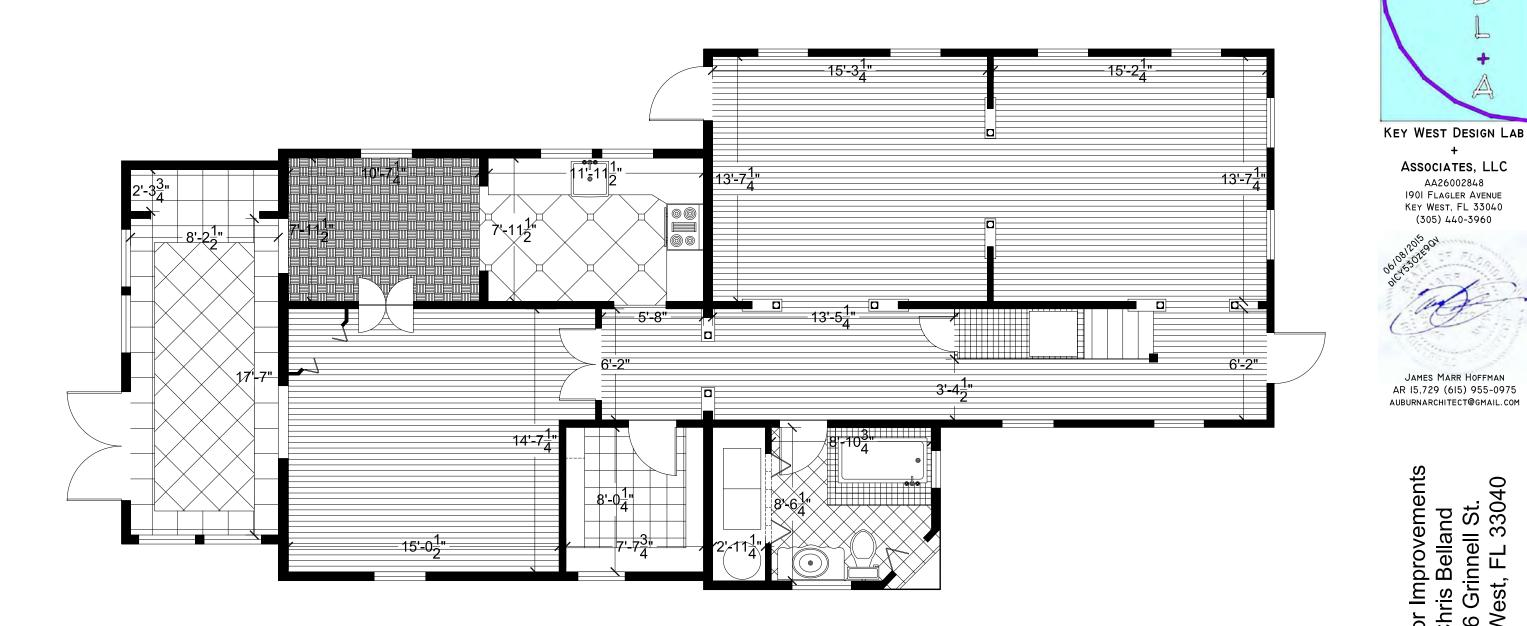
Exterior Improvements Chris Belland 626 Grinnell St. Key West, FL 33040

General Notes & Design Pressures

06/08/15

G-3

Sheet 03 of 19





ASSOCIATES, LLC

AA26002848
1901 FLAGLER AVENUE
KEY WEST, FL 33040
(305) 440-3960

JAMES MARR HOFFMAN AR 15,729 (615) 955-0975 AUBURNARCHITECT@GMAIL.COM

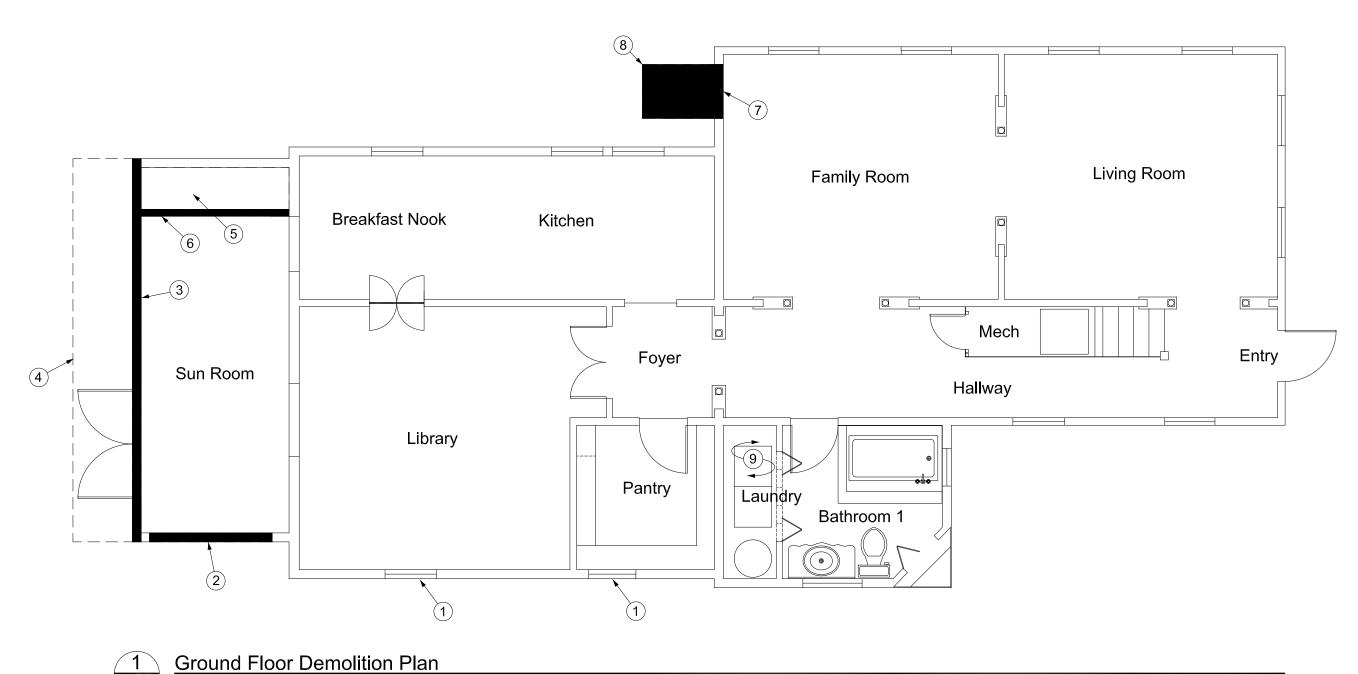
As-Built GF Floor Plan

Scale: 3/16" = 1'-0"

06/08/15

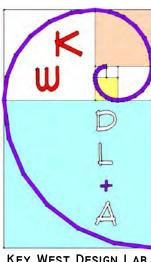


As-Built Ground Floor



- (1) Remove Plexiglas Covers Over Side Windows -
- (2) Remove (2) Side Windows and Wall Material in Sun Room for New Windows and Mull Bar -
- (3) Remove Exterior Wall in Sun Room -
- (4) Remove Fascia and Roof back to Exterior Wall -
- (5) Remove of Interior Finishes in Sun Room Closet -
- (6) Remove Wall Material in Sun Room Closet -

- (7) Remove Exterior Door in Family Room -
- (8) Remove Roof Overhang from Exterior Door in Family Room -
- (9) Remove Ceiling Material as Necessary in Laundry Room for Laundry Chute -



KEY WEST DESIGN LAB

ASSOCIATES, LLC

AA26002848 1901 FLAGLER AVENUE KEY WEST, FL 33040 (305) 440-3960



JAMES MARR HOFFMAN AR 15,729 (615) 955-0975 AUBURNARCHITECT@GMAIL.COM

Exterior Improvements Chris Belland 626 Grinnell St. Key West, FL 33040

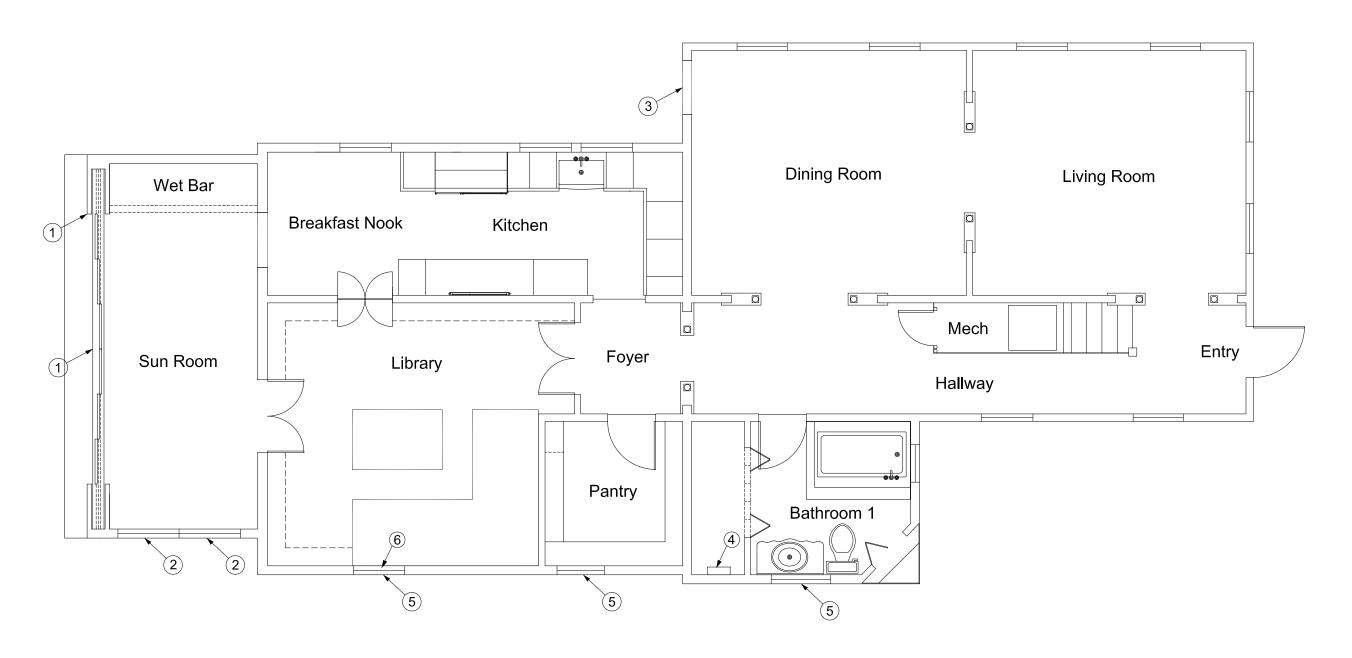
Ground Floor **Demolition Plan**

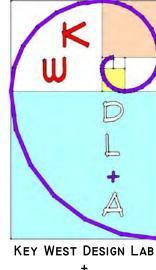
06/08/15

Sheet 05 of 19

The Call Construction, Inc.

Scale: 3/16" = 1'-0"





ASSOCIATES, LLC

AA26002848 1901 FLAGLER AVENUE KEY WEST, FL 33040 (305) 440-3960



JAMES MARR HOFFMAN AR 15,729 (615) 955-0975 AUBURNARCHITECT@GMAIL.COM

Exterior Improvements Chris Belland 626 Grinnell St. Key West, FL 33040

Proposed GF Plan

06/08/15

The Call Does 91 All"

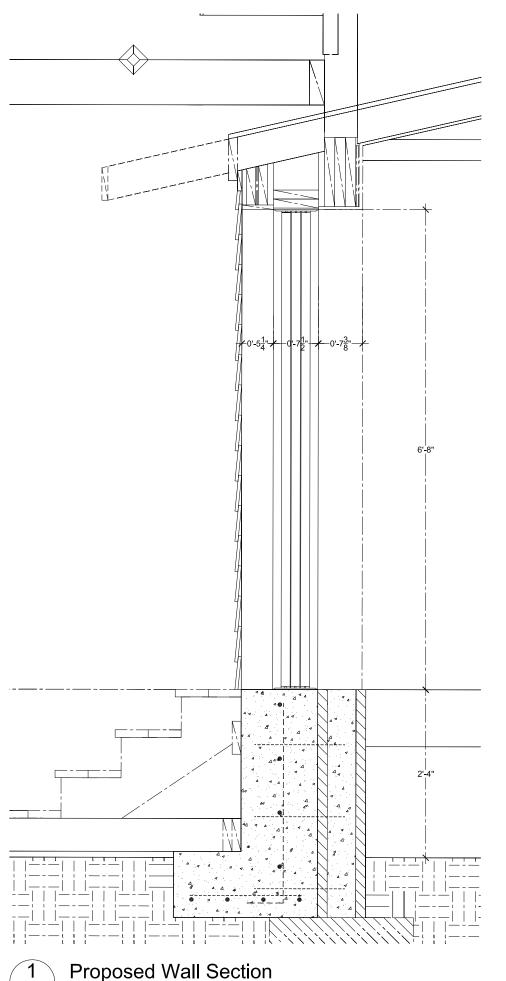
Sheet 06 of 19

Scale: 3/16" = 1'-0"

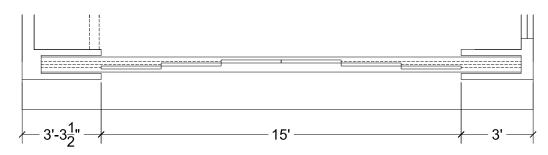
Proposed Ground Floor Plan A-1.2

Notes/Scope of Work:

- (1) Replace Exterior Wall in Sun Room with Sliding Pocket Door (See Details on Sheet (A-1.3) - See Design Pressures on (G-3) -
- (2) Replace Side Wall Windows in Sun Room with (2) larger windows separated by mull bar - See Design Pressures on (G-3) -
- (3) Fill in wall cavity from Exterior Door Provide PT 2x4 framing with Simpson SP1 brackets on top and bottom of new framing - Provide Lap Siding saw-toothed into existing - Provide R-13 Insulation -Provide 1x4 wood infill on interior wall, saw-tooth into existing -
- (4) Replace Water Heater with New Tankless Water heater -
- (5) Provide new poly carb shutters See Details (A-4)
- (6) Infill Window in Library w/ PT 2x framing Provide 1x4 wood infill on interior wall saw-toothed into existing -

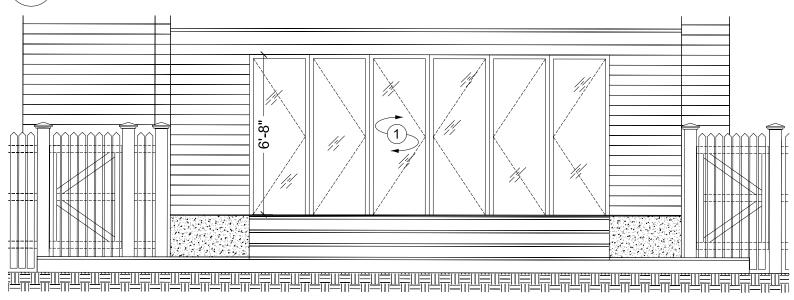


A-1.3



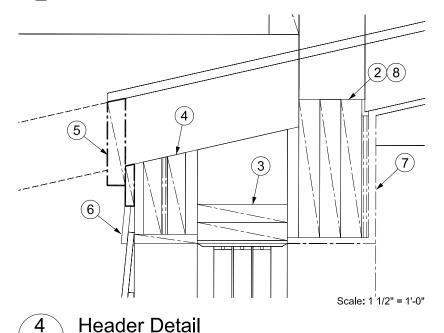
Proposed Plan

Scale: 1/4" = 1'-0"



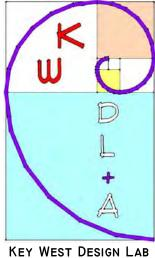
Proposed Rear Elevation

Scale: 1/4" = 1'-0"



Notes/Scope of Work:

- (1) Replace Exterior Wall in Sun Room with Sliding Pocket Door - See Details this Sheet -
- (2) Provide (3) 1 3/4" x 11 1/2" LVL's See Detail (A-4)
- (3) Provide PT (2) 2x Track Header -
- (4) Provide PT 3 1/2" x Varies Header -
- (5) Provide PT 2x Fascia -
- (6) Provide PT Lap Siding to match existing on 30# Felt on 3/4" CDX Exp1 Plywood on PT 2x4 Studs @ 16"oc w/ 3/4" CDZ Exp1 Plywood interior w/
- 1/4" Cement Board interior -(7) Provide Gypsum Wall Board on 3/4" CDX Exp 1 Plywood on
- (3) LVL Header w/ 3/4" CDX Exp 1 Plywood exterior w/ 1/4" Cement Board exterior -
- (8) Provide (4) PT 2x6 Jacks at LVL Beam Ends Provide Simpson HD9B @ base of jacks -



ASSOCIATES, LLC

AA26002848 1901 FLAGLER AVENUE KEY WEST, FL 33040 (305) 440-3960



JAMES MARR HOFFMAN AR 15,729 (615) 955-0975 AUBURNARCHITECT@GMAIL.COM

Exterior Improvements Chris Belland 626 Grinnell St. Key West, FL 33040

New Pocket Slider Details

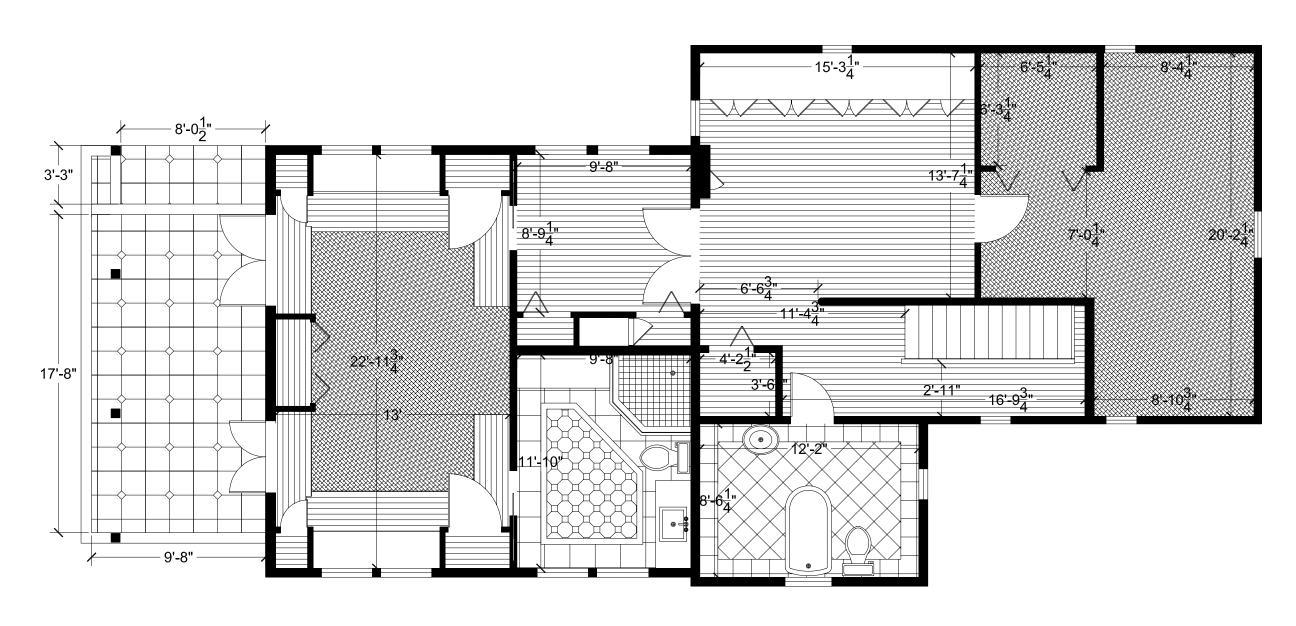
NE CALL CONSTRUCTION, INC.

06/08/15

Sheet 07 of 19

Scale: 3/4" = 1'-0"

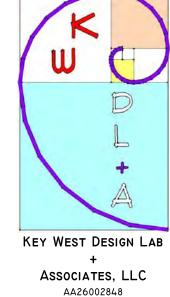
A-1.3





As-Built Second Floor

Scale: 3/16" = 1'-0"




ASSOCIATES, LLC

AA26002848

1901 FLAGLER AVENUE
KEY WEST, FL 33040

(305) 440-3960



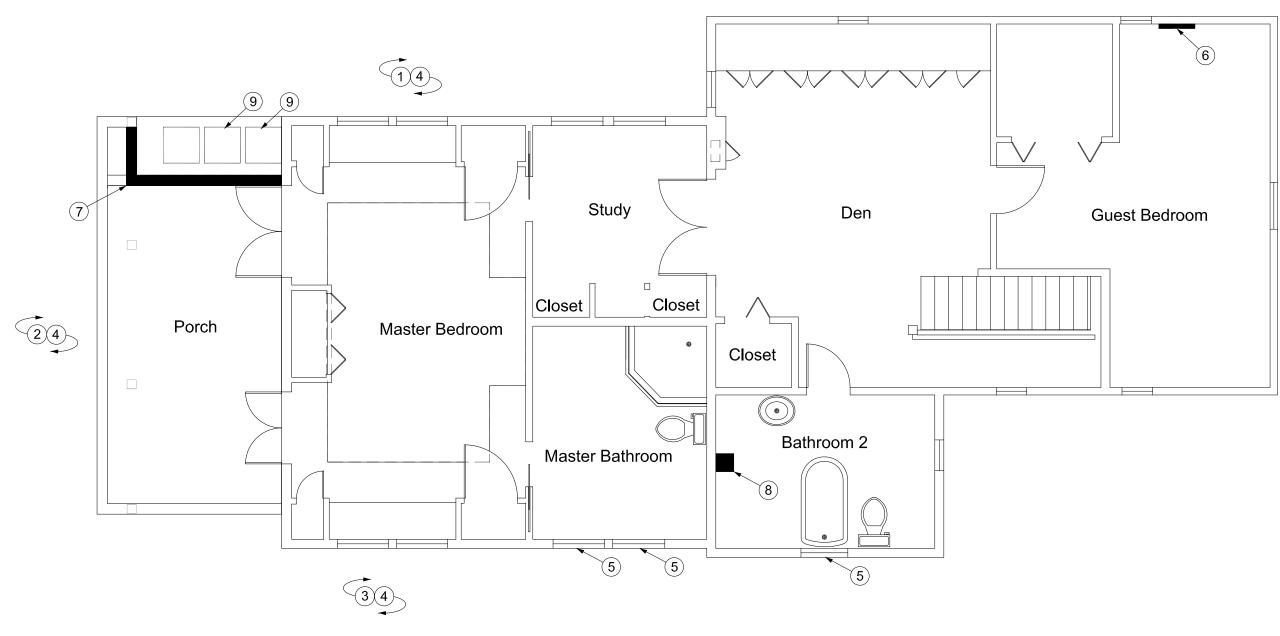
AUBURNARCHITECT@GMAIL.COM

Exterior Improvements Chris Belland 626 Grinnell St. Key West, FL 33040

As-Built SF Floor Plan

06/08/15



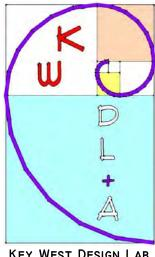


Second Floor Demolition Plan

Scale: 3/16" = 1'-0"

Notes/Scope of Work:

- (1) Remove Gutter Systems (approx. 38 LF) on Left of House -
- (2) Remove Gutter Systems (approx. 25 LF) on Rear of House -
- (3) Remove Gutter Systems (approx. 3 LF) on Right of House -
- (4) Remove Damaged Fascia Board as Necessary -
- (5) Remove Yellowing Plexiglas Shutters Over Side Windows -
- (6) Remove A/C Unit in Guest Bedroom -
- (7) Remove Rail System on Upper Deck Separating Condensing Units from Deck -
- (8) Remove Floor Material as Necessary in Bathroom 2 for Laundry Chute -
- (9) Remove (2) Condensing Units -



KEY WEST DESIGN LAB

ASSOCIATES, LLC

AA26002848 1901 FLAGLER AVENUE KEY WEST, FL 33040 (305) 440-3960



JAMES MARR HOFFMAN AR 15,729 (615) 955-0975 AUBURNARCHITECT@GMAIL.COM

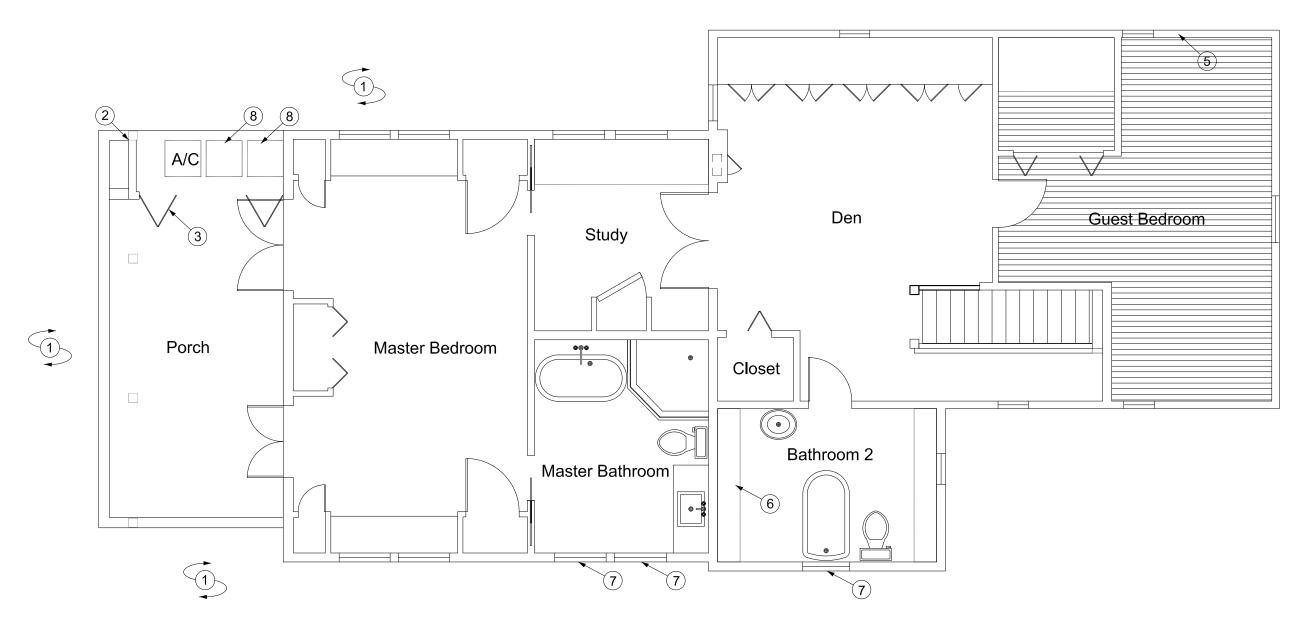
Exterior Improvements Chris Belland 626 Grinnell St. Key West, FL 33040

Second Floor **Demolition Plan**

06/08/15

Sheet 09 of 19

The Call Construction, Inc.



A-2.2

Proposed Second Floor Plan

Notes/Scope of Work:

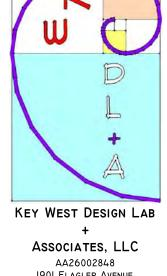
(1) Replace damaged Fascia Board with 1x Pressure Treated Material -

- (2) Replace Railing in Porch Area with New Wall Provide PT 2x4 framing with appropriate *Simpson* hardware - Provide *Simpson* SP1 anchors top and bottom of studs - Provide Lap Siding saw-toothed into existing -
- (3) Provide Plantation Louvered Doors in New Framing for Access to AC Units -
- Framing Provide Lap Siding saw-toothed into existing -Provide of R-13 Insulation - Provide 1x4 infill on Interior Wall, saw-tooth into existing -
- (6) Provide Laundry Chute from Bathroom 2 to Laundry Room with
- (7) Replace damaged Poly Carbonate See Details (A-4)

(5) Fill In Wall Cavity from Removed AC Unit - Provide PT 2x4 framing with Simpson SP1 anchors on top and bottom of New

appropriate framing and finishes -

(8) Provide (2) New 2 Ton 16 SEER REEM AC Units -



1901 FLAGLER AVENUE KEY WEST, FL 33040 (305) 440-3960



JAMES MARR HOFFMAN AR 15,729 (615) 955-0975 AUBURNARCHITECT@GMAIL.COM

Exterior Improvements Chris Belland 626 Grinnell St. Key West, FL 33040

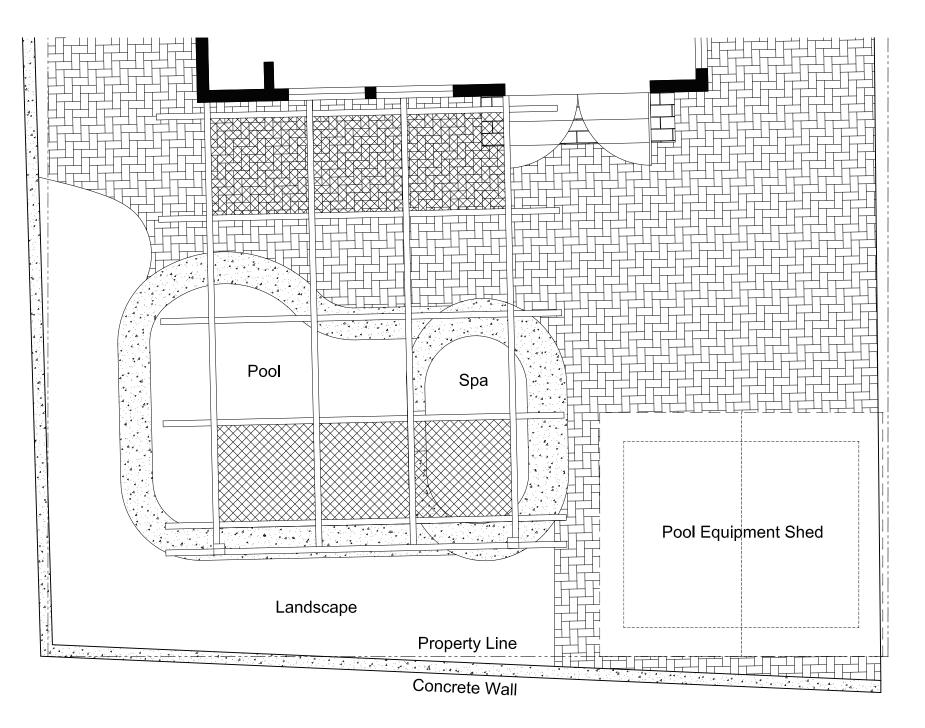
Proposed SF Plan

06/08/15

Sheet 10 of 19

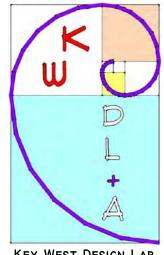
®NE CALL CONSTRUCTION, INC.

Scale: 3/16" = 1'-0"



Existing Rear Yard


Scale: 1/4" = 1'-0"



KEY WEST DESIGN LAB

ASSOCIATES, LLC

AA26002848 1901 FLAGLER AVENUE KEY WEST, FL 33040 (305) 440-3960



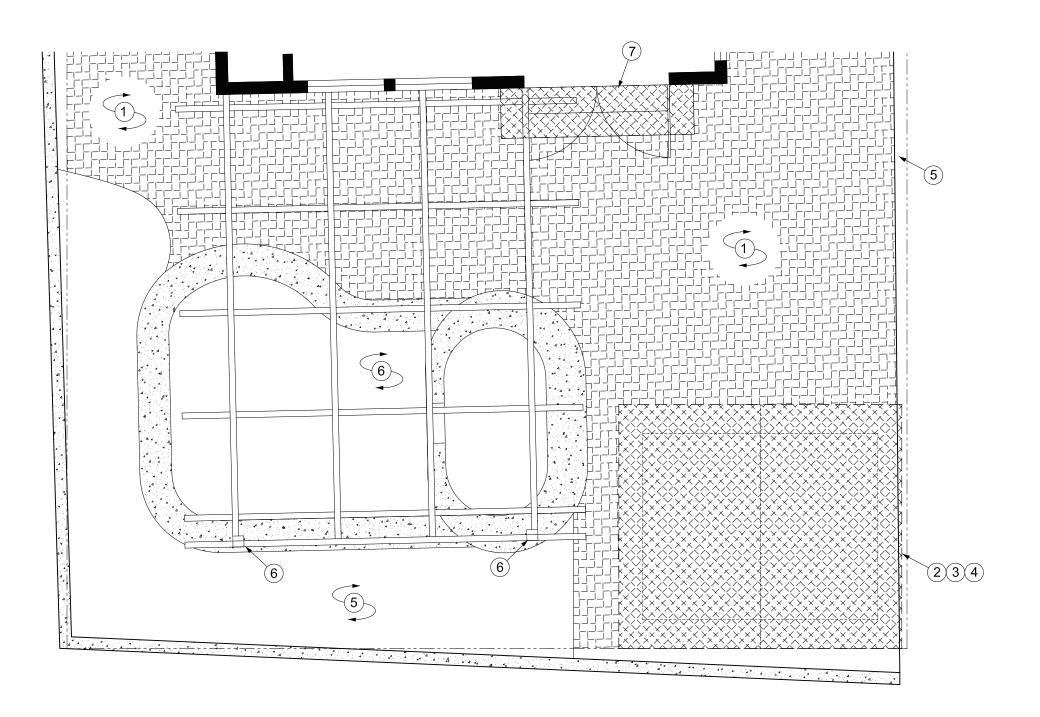
JAMES MARR HOFFMAN AR 15,729 (615) 955-0975 AUBURNARCHITECT@GMAIL.COM

Exterior Improvements Chris Belland 626 Grinnell St. Key West, FL 33040

As-Built Rear Yard

06/08/15







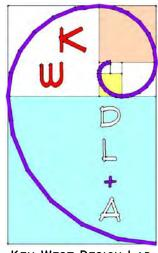
Rear Yard Selective Demolition

Scale: 1/4" = 1'-0"

Notes / Scope of Work:

- (1) Remove of brick pavers from rear yard -
- (2) Remove of pool equipment from pool shed (Salvage Equipment) -
- (3) Remove pool shed -
- (4) Remove concrete slab in shed area -
- (5) Remove landscaping -
- (6) Selectively remove existing damaged trellis materials (Parts of the existing trellis shall remain) -
- (7) Remove Stair -





KEY WEST DESIGN LAB

ASSOCIATES, LLC

AA26002848
1901 FLAGLER AVENUE
KEY WEST, FL 33040
(305) 440-3960



JAMES MARR HOFFMAN AR 15,729 (615) 955-0975 AUBURNARCHITECT@GMAIL.COM

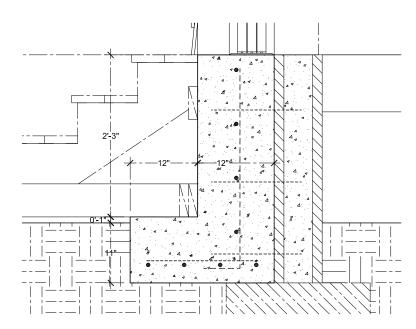
Exterior Renovations Chris Belland 626 Grinnell St. Key West, FL 33040

Rear Yard Selective Demolition

06/08/15

A-3.1

Sheet 12 of 19



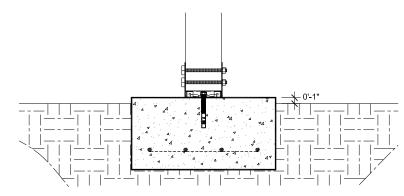


Stem Wall & Footing

Notes:

Scale: 3/4" = 1'-0"

(1) Provide 12x39 Stem Wall with integral 24x12 Footing - Provide 4,000psi Regular Concrete - Provide #5 @ 8"oc both ways in Stem Wall, Provide 6" hook on vertical bars in Stem Wall, Provide 15" #4 dowels embedded 4" in existing block 12" oc vertical & 24"oc horizontal - Remove face of block at top course and fill cells solid or epoxy set dowels in existing wall if cells are filled and embed a minimum of 4" - Provide 12x24 footing w/ 4,000psi Regular Concrete and #5 @ 6"oc in both directions -



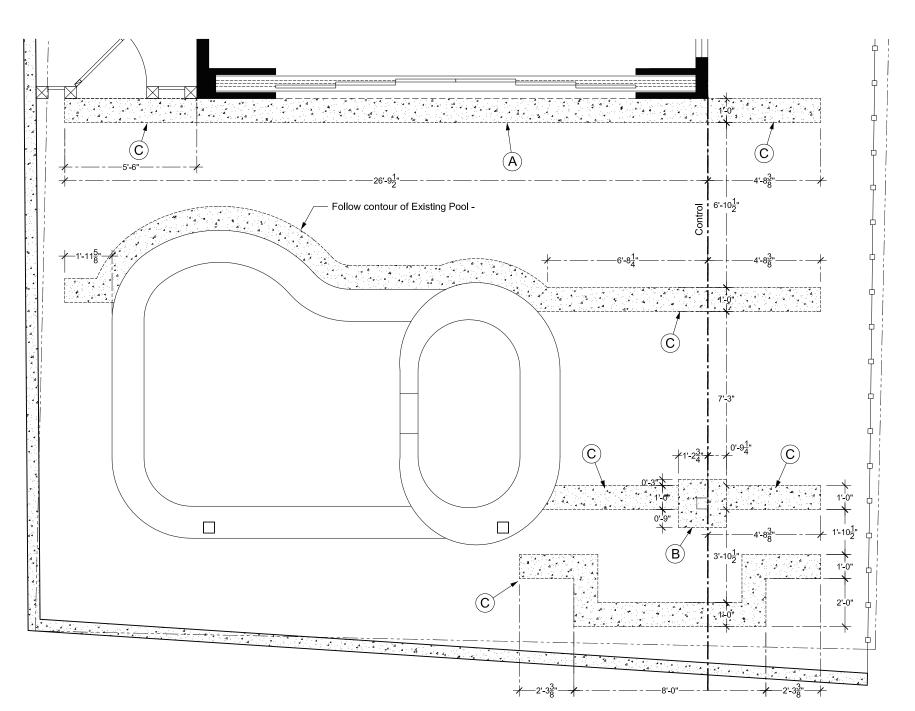


Trellis Spot Footer

Scale: 3/4" = 1'-0"

Notes:

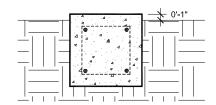
- (1) Provide 24x24x12 Spot Footing Provide 4,000psi Regular Concrete - Provide #5 @ 6" Both Ways -
- (2) Provide Simpson CB66 post base for new PT6x6 -Anchor Simpson CB66 with 5/8" x 6" wedge anchor or equivalent threaded rod epoxy set -
- (3) Provide new PT 6x6 post with (2) 5/8" thru bolt assemblies -





Proposed Rear Deck Foundation

Scale: 1/4" = 1'-0"





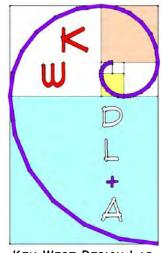
Typical Deck Grade Beam

Notes:

(1) Provide 12x12 Grade Beam as shown - Provide 4,000 psi Regular Concrete - Provide (4)#5 & 8x8 hoops @ 6" o.c. -Provide 30" laps each way @ each bar @ corners & other locations where bars are not continuous -

Scale: 1" = 1'-0"





KEY WEST DESIGN LAB

ASSOCIATES, LLC

AA26002848 1901 FLAGLER AVENUE KEY WEST, FL 33040 (305) 440-3960



JAMES MARR HOFFMAN AR 15,729 (615) 955-0975 AUBURNARCHITECT@GMAIL.COM

Exterior Improvements Chris Belland 626 Grinnell St.

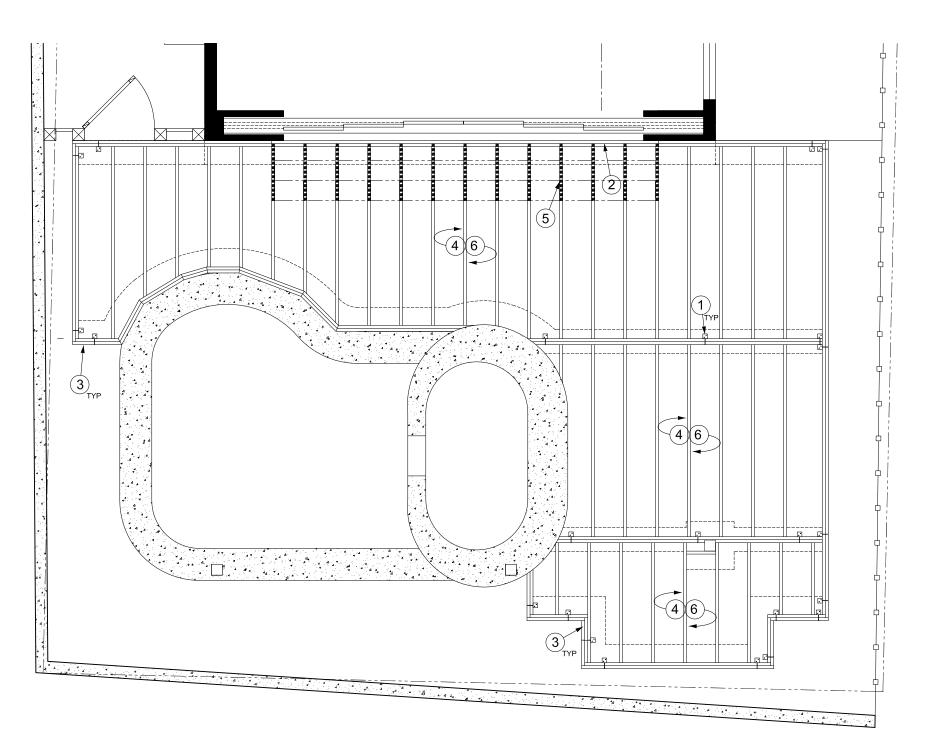
Proposed Rear Deck Foundation

06/08/2015

A - 3.2

Sheet 13 of 19

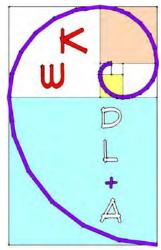
- (1) Provide appropriate Simpson hardware cast in concrete to anchor outer rim joists and beams - See Simpson Schedule on sheet (G-3) - Or, 4x4x4x1/4" Galv clip angles w/ (2) 5/8" threaded rod epoxy set in concrete, embed minimum of 4" & (2) 5/8" thru bolt assemblies thru beams - Anchorage at beam ends & intersections & @ 2'-8"oc with embedded straps or 8'-0"oc with clip angles -
- (2) Provide PT 2x6 ledger board against concrete stem wall for stair bearing & attach with 1/4" Redheads @ 8"oc staggered -Double Pt 2x6 ledger below for deck joist w/ same attachment -
- (3) Provide double PT 2x6 outer rim joists around deck perimeter -Wrap rim joist around pool edge and attach to pool wall w/ 1/4 Redheads @ 8"oc staggered -
- (4) Provide PT 2x6 deck joist @ 16"o.c. anchored to rim joists with Simpson LUS26 hangers -
- (5) Provide PT 2x stringers for three steps from house to deck -Provide risers no more than 7" and 11" treads - Provide appropriate Simpson hangers to ledger and Simpson straps to deck framing - See Simpson schedule sheet (G-3) -
- (6) Provide PT 5/4 decking over deck joist -





Proposed Deck Framing Plan

Scale: 1/4" = 1'-0"



KEY WEST DESIGN LAB

ASSOCIATES, LLC

AA26002848 1901 FLAGLER AVENUE KEY WEST, FL 33040 (305) 440-3960



JAMES MARR HOFFMAN AR 15,729 (615) 955-0975 AUBURNARCHITECT@GMAIL.COM

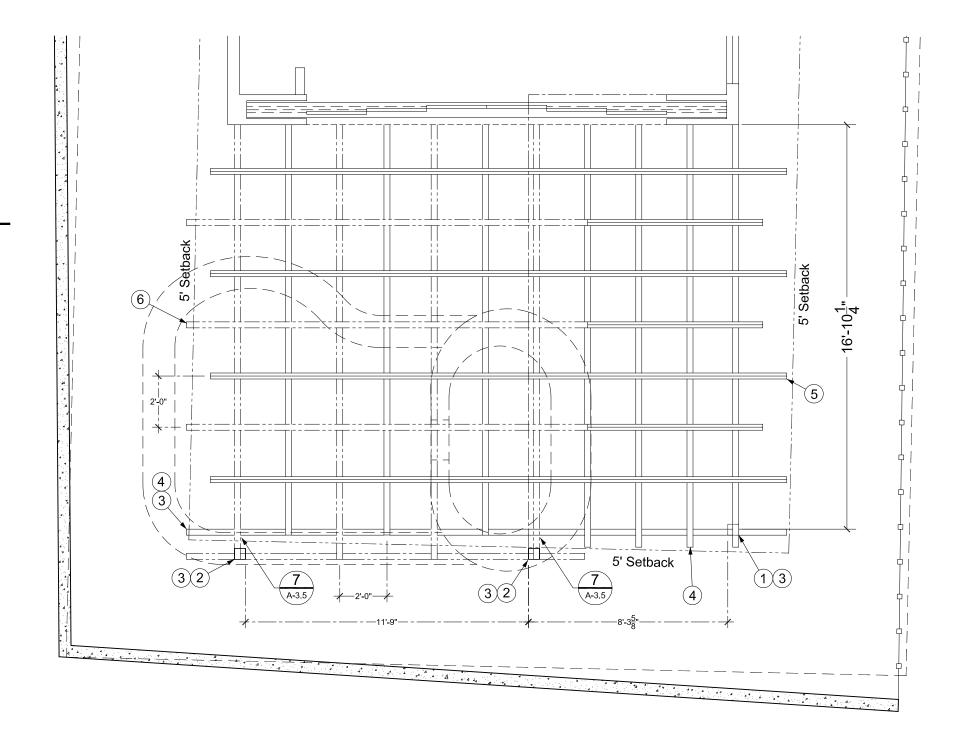
Exterior Improvements 626 Grinnell St **Chris Belland**

Proposed Deck Framing Plan

06/08/15

®NE CALL CONSTRUCTION, INC. Sheet 14 of 19

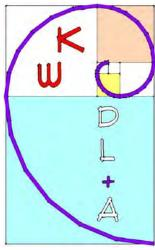
- (1) Provide new PT 6x6 post -
- (2) Modify existing 6x6 posts with lap joints as required to remove damaged material (See lap detail (3/A-3.5))
- (3) Provide PT 3x12 beam (See connection detail (5/A-3.5))
- (4) Provide PT 3x12 rafters 24" o.c. with rafter tail (see (6/3.5))
- (5) Provide PT 4x4 purlins every 24"oc with decorative ends (See (4/A-3.5))
- (6) Existing Trellis elements to remain -



A-3.4

Proposed Trellis Plan

Scale: 1/4" = 1'-0"



KEY WEST DESIGN LAB

ASSOCIATES, LLC

AA26002848 1901 FLAGLER AVENUE KEY WEST, FL 33040 (305) 440-3960



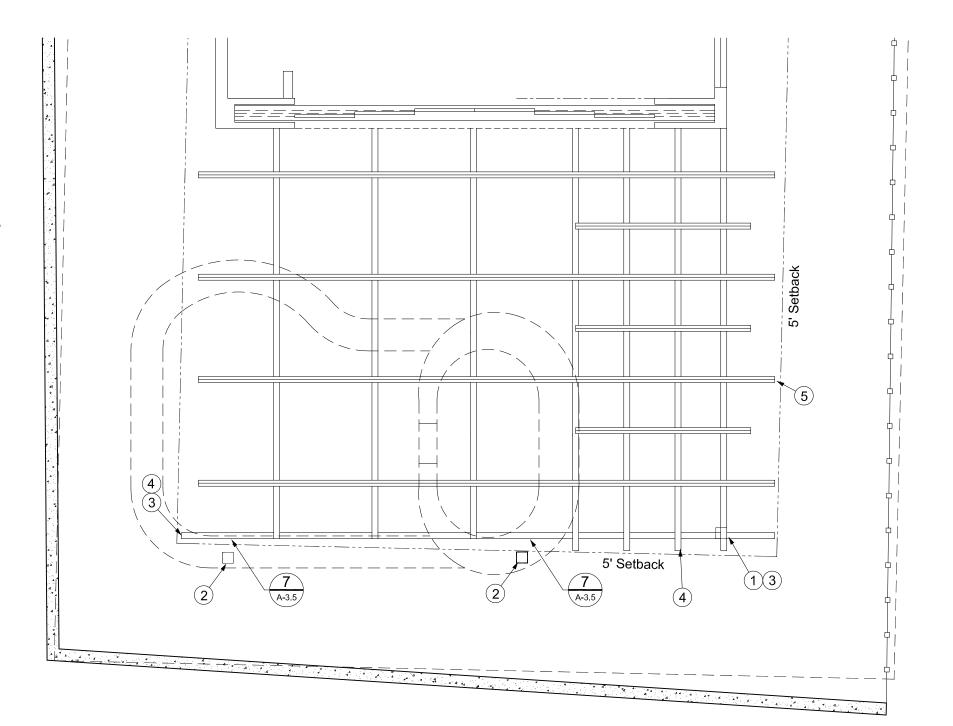
JAMES MARR HOFFMAN AR 15,729 (615) 955-0975 AUBURNARCHITECT@GMAIL.COM

Exterior Improvements Chris Belland 626 Grinnell St. Key West, FL 33040

Proposed Trellis

06/08/15

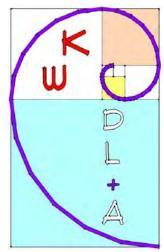
- (1) Provide new PT 6x6 post -
- (2) Modify existing 6x6 posts with lap joints as required to remove damaged material (See lap detail (3/A-3.5))
- (3) Provide PT 3x12 beam (See connection detail (5/A-3.5))
- (4) Provide PT 3x12 rafters 24" o.c. with rafter tail (see (6/3.5))
- (5) Provide PT 4x4 purlins every 24"oc with decorative ends (See (4/A-3.5))



1 A-3.4

Proposed Trellis Plan

Scale: 1/4" = 1'-0"



KEY WEST DESIGN LAB

ASSOCIATES, LLC

AA26002848 1901 FLAGLER AVENUE KEY WEST, FL 33040 (305) 440-3960

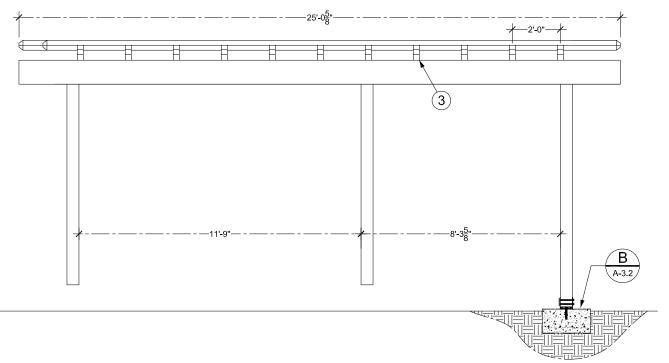


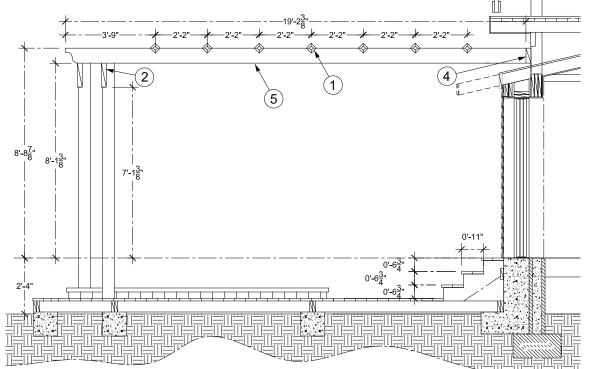
JAMES MARR HOFFMAN AR 15,729 (615) 955-0975 AUBURNARCHITECT@GMAIL.COM

Exterior Improvements Chris Belland 626 Grinnell St. Key West, FL 33040

Proposed Trellis (see original for existing and proposed final)

> 07/17/15 Rev 1





A-3.5

(2) 5/8" Thru Bolts

(2) 5/8" Thru Bolts

Proposed Southwest Elevation

Proposed Southeast Elevation

- (2) Provide PT 3x12 w/ (2) 5/8" thru bolt assemblies thru beam and
- post top (TYP) See (5/A-3.5)
- (3) Provide Simpson H2.5A both sides of rafter at rear beam -
- ledger w/ reverse flanges -

∤0'-4"∤0'-4"∤



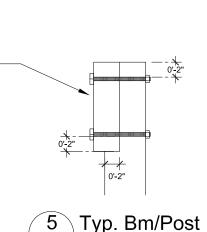
Trellis Brace

Scale: 3/4" = 1'-0"

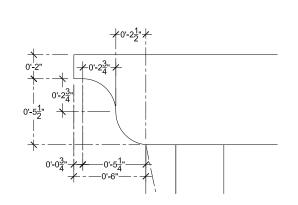
Notes/Scope of Work:

(1) Anchor PT 4x4 purlins w/ 6" Timber Tech's (TYP) -

- (4) Provide PT 3x8 Ledger w/ (2) 5/8" x 6" Galv Lag Bolts to Existing
- (5) Provide PT 3x8 Rafters Provide appropriate Simpson hangers at
- (6) Provide PT 6"x8"x18" Brace w/ (3) galv 5/8" thru bolt assemblies -



Typ. Lap Joint



A-3.5

Typical Rafter Tail Detail

Exterior Improvements Chris Belland 626 Grinnell St

KEY WEST DESIGN LAB

ASSOCIATES, LLC AA26002848 1901 FLAGLER AVENUE KEY WEST, FL 33040 (305) 440-3960

JAMES MARR HOFFMAN

AR 15,729 (615) 955-0975

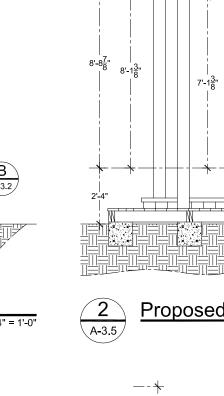
AUBURNARCHITECT@GMAIL.COM

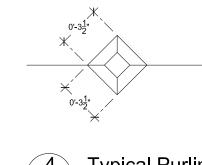
Proposed Trellis & Details

06/08/15

THE CALL CONSTRUCTION, INC.

Sheet 16 of 19

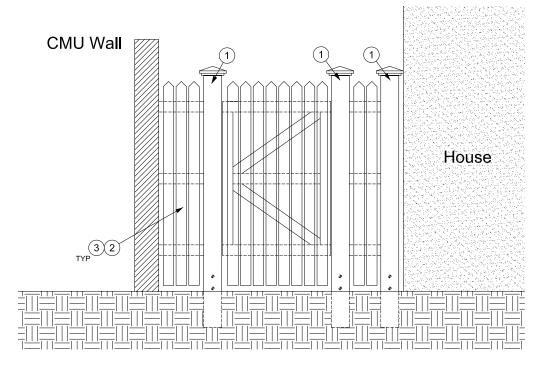






Typical Purlin End Detail

Scale: 1 1/2" = 1'-0"



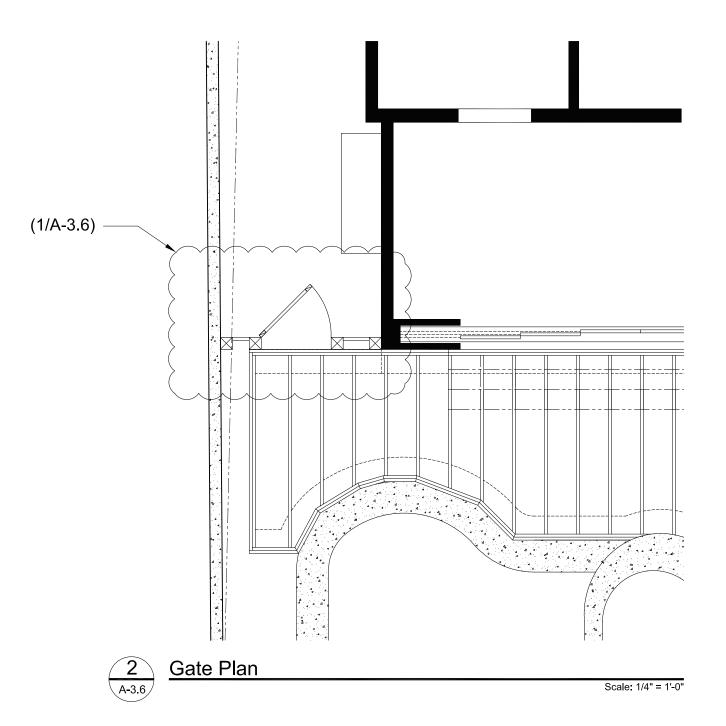


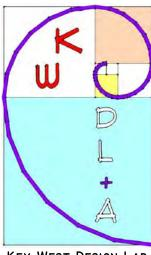
Gate Elevation

Scale: 3/8" = 1'-0"

Notes/Scope of Work:

- (1) Provide PT 6x6 posts Anchor posts to decking rim joist w/ (2) galv 5/8" thru bolt assemblies - Drive post 12" deep - Provide PT blocking as required at house and
- (2) Provide fencing sections and gates to match existing fencing and gate system -
- (3) PT 2x4 runners and cross bracing, inset runners into back of posts Provide PT 1x4 pickets to match existing -
- (4) Provide Sherman Williams Prep Right primer Apply (2) coats Sherman Williams Duration gloss white -






KEY WEST DESIGN LAB

ASSOCIATES, LLC

AA26002848 1901 FLAGLER AVENUE KEY WEST, FL 33040 (305) 440-3960



JAMES MARR HOFFMAN AR 15,729 (615) 955-0975 AUBURNARCHITECT@GMAIL.COM

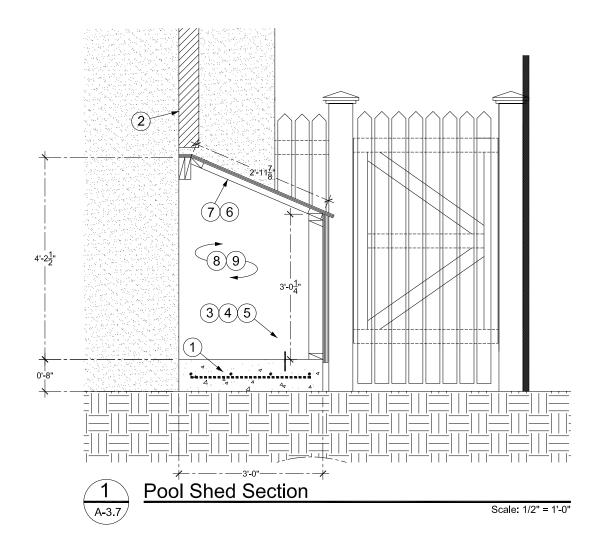
Exterior Improvements 626 Grinnell St **Chris Belland**

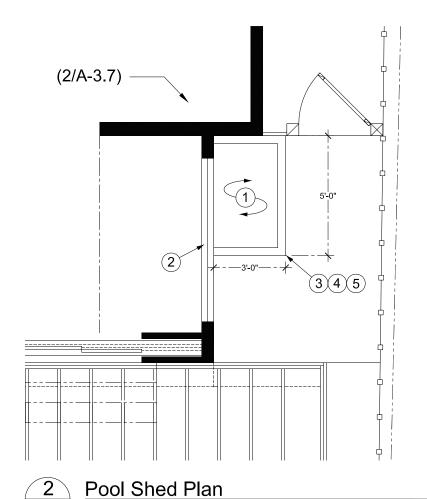
Gate Details

06/08/15



Sheet 17 of 19



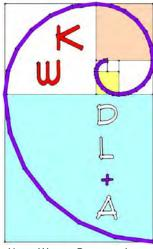


A-3.7

(1) Provide 3'x5'x8" concrete pad - Provide 4,000psi regular concrete -Provide #5 @ 8"oc both ways -

Scale: 1/4" = 1'-0"

- (2) Pool Equipment Shed below existing window -
- (3) Provide PT 2x4 framing Anchor to pad with appropriate Simpson hardware - See Schedule sheet (G-3) -
- (4) Provide 3/4" plywood sheeting on PT 2x4 framing Provide 10d ring shank nails @ 4"oc around perimeters and 6" in the field -
- (5) Provide 1/2" x 6" PT siding over plywood -
- (6) Provide 3/4" plywood roof system hinged to PT2x6 blocking attached to the side of the house - Provide PT2x4 frame on the flat for roof/door frame - Shape edges as necessary as shown -
- (7) Provide galvinized aluminum roof -
- (8) Relocate existing pool equipment to new location -
- (9) Provide rough electrical and plumbing as necessary for salvaged equipment -



KEY WEST DESIGN LAB

ASSOCIATES, LLC

AA26002848 1901 FLAGLER AVENUE KEY WEST, FL 33040 (305) 440-3960



JAMES MARR HOFFMAN AR 15,729 (615) 955-0975 AUBURNARCHITECT@GMAIL.COM

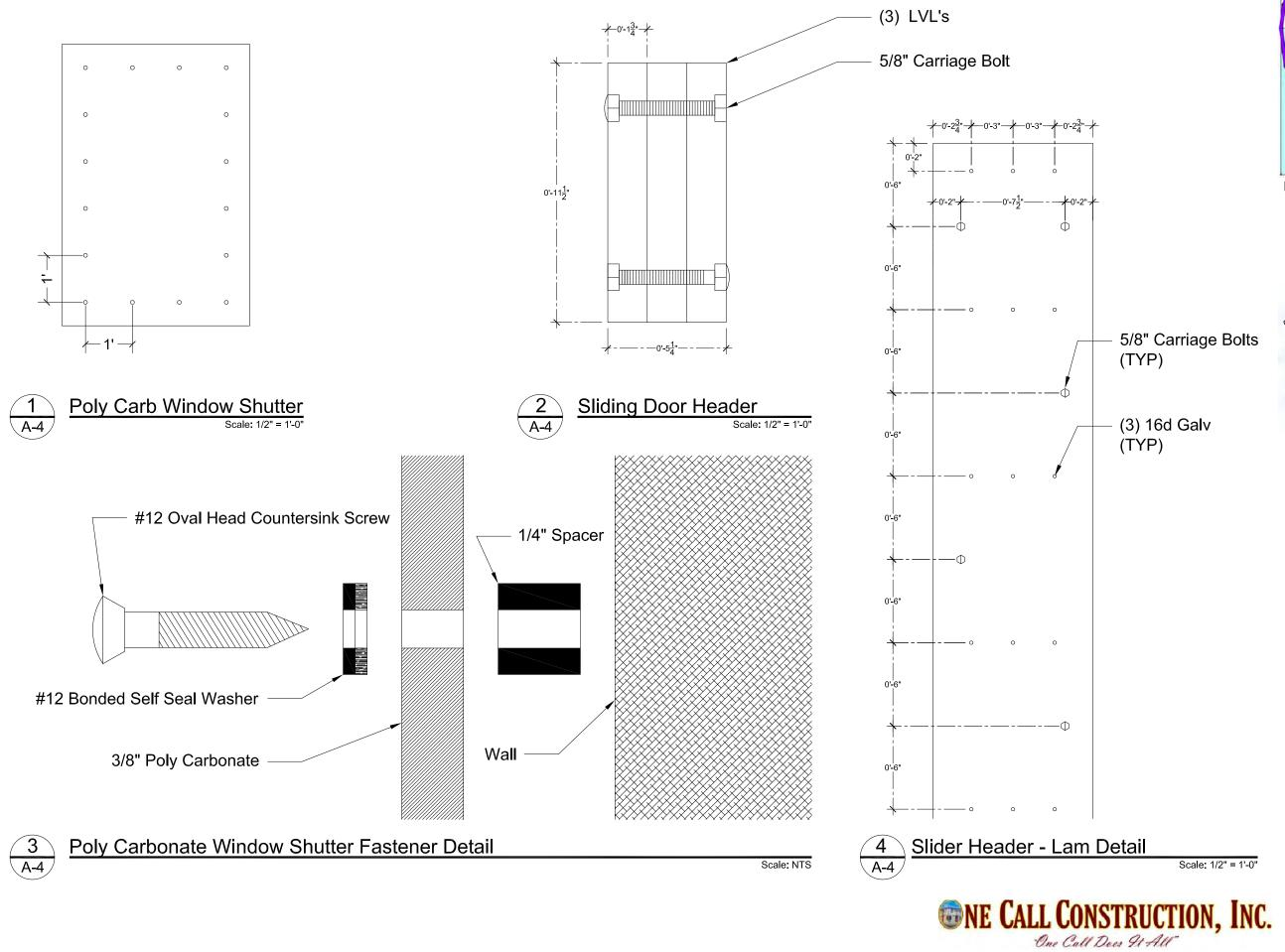
Exterior Improvements Chris Belland 626 Grinnell St. Key West, FL 33040

Proposed Pool **Equipment Shed**

06/08/15

The Call Construction, Inc.

Sheet 18 of 19



K D L + A

KEY WEST DESIGN LAB

ASSOCIATES, LLC

AA26002848
1901 FLAGLER AVENUE
KEY WEST, FL 33040
(305) 440-3960



JAMES MARR HOFFMAN AR 15,729 (615) 955-0975 AUBURNARCHITECT@GMAIL.COM

Exterior Improvement Chris Belland 626 Grinnell St. Key West, FL 33040

Details

06/08/15

A-4

Sheet 19 of 19



Notes/Scope of Work:

Removal pool shed



Notes/Scope of Work:

Removal of damaged trellis members and lattice



Notes/Scope of Work:

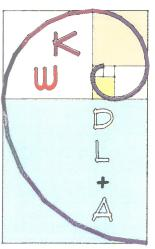
Removal of damages 6x6 posts and damaged trellis members



Notes/Scope of Work:

Example trellis - framing is identical as well as spacing of members. The ends of the framing members have the same decorative ending that we would like to use as well.





KEY WEST DESIGN LAB

ASSOCIATES, LLC

AA26002848 1901 FLAGLER AVENUE KEY WEST, FL 33040 (305) 440-3960

JAMES MARR HOFFMAN AR 15,729 (615) 955-0975 AUBURNARCHITECT@GMAIL.COM

Home Remodel

Demolition Plan

Chris Belland 626 Grinnell St. Key West, FL 33040

4.03.15



The Historic Architectural Review Commission will hold a public hearing <u>at 5:30 p.m., July 28, 2015 at Old City</u> <u>Hall, 510 Greene Street</u>, Key West, Florida. The purpose of the hearing will be to consider a request for:

CONSTRUCTION OF NEW TRELLIS. DEMOLITION OF WOOD FRAME SHED AND WOOD TRELLIS.

FOR-#626 GRINNELL STREET

Applicant – One Call Construction

Application #H15-01-0958

If you wish to see the application or have any questions, you may visit the Planning Department during regular office hours at 3140 Flagler Avenue, call 305-809-3975 or visit our website at www.cityofkeywest-fl.gov.

THIS NOTICE CAN NOT BE REMOVED FROM THE SITE UNTIL HARC FINAL DETERMINATION



HARC POSTING AFFIDAVIT

STATE OF FLORIDA:

COUNTY OF MONROE:
BEFORE ME, the undersigned authority, personally appeared authority, personally appeared authority, who, first being duly sworn, on oath,
depose and says that the following statements are true and correct to the best of his/her knowledge and belief:
1. That a legal notice for Public Notice of Hearing of the Historic Architectural Review Commission (HARC) was placed on the following address: 626 Grinnel Street Rey Worf F 33040 on the 22nd day of July , 2015.
This legal notice(s) contained an area of at least 8.5"x11".
The property was posted to notice a public hearing before the Key West Historic Architectural Review Commission to be held on
The legal notice(s) is/are clearly visible from the public street adjacent to the property.
The Certificate of Appropriateness number for this legal notice is
2. A photograph of that legal notice posted in the property is attached hereto.
Signed Name of Affiant:
Date: 7/80/15 Address: 1901 Flagler All City: Lay West FL 33040 State, Zip: FL 33040
The forgoing instrument was acknowledged before me on this 22nd day of July , 2015. By (Print name of Affiant) David Poulity who is
By (Print name of Affiant) David Pouli 67 who is personally known to me or has produced as
identification and who did take an oath.
NOTARY PUBLIC Sign Name: Sheree Clark Print Name: Sheree Clark
Notary Public - State of Florida (seal) My Commission Expires: 03/18 My Commission Expires: 03/18 Bonded through 1st State Insurance

PROPERTY APPRAISER INFORMATION



Key West (305) 292-3420 Marathon (305) 289-2550 Plantation Key (305) 852-7130

Property Record Card -

Maps are now launching the new map application version.

Alternate Key: 1011312 Parcel ID: 00011020-000000

Ownership Details

Mailing Address:

BELLAND CHRISTOPHER C 626 GRINNELL ST

KEY WEST, FL 33040-7177

All Owners:

BELLAND CHRISTOPHER C, SMITH PIPER L H/W

Property Details

PC Code: 01 - SINGLE FAMILY

Millage Group: 10KW Affordable No Housing: Section-

Township- 06-68-25

Range:

Property 626 GRINNELL ST KEY WEST Location:

Legal KW PT LOT 1 SQR 57 H3-98 OR64-371/72 OR249-513/14 OR665-454-459 OR910-2477AFF OR1039-1062/1063P/R

Description: OR1747-2095/96 OR1747-2097/99 OR1747-2100/01 OR1747-2102/03 OR1747-2104/05 OR1747-2106/11E

OR1987-1343/45R/S OR1987-1346/48 OR2731-1383/84

Click Map Image to open interactive viewer

7/22/2015 1:51 PM 1 of 6



Exemptions

Exemption	Amount
44 - ADDL HOMESTEAD	25,000.00
39 - 25000 HOMESTEAD	25,000.00

Land Details

Land Use Code	Frontage	Depth	Land Area
01SD - RES SUPERIOR DRY	0	0	3,456.00 SF

Building Summary

Number of Buildings: 1
Number of Commercial Buildings: 0

Total Living Area: 2529 Year Built: 1908

Building 1 Details

Building Type R1Condition AQuality Grade 600Effective Age 15Perimeter 324Depreciation % 16Year Built 1908Special Arch 0Grnd Floor Area 2,529

Functional Obs 0 Economic Obs 0

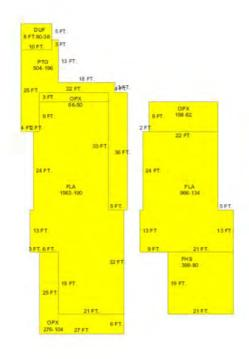
Inclusions: R1 includes 1 3-fixture bath and 1 kitchen.

Roof Type IRR/CUSTOM Roof Cover METAL Foundation WD CONC PADS
Heat 1 FCD/AIR DUCTED Heat 2 NONE Bedrooms 2

Heat Src 1 ELECTRIC Heat Src 2 NONE

Extra Features:

2 Fix Bath 0 Vacuum 0 3 Fix Bath **Garbage Disposal** 0 4 Fix Bath Compactor 0 Security 0 5 Fix Bath 6 Fix Bath Intercom 0 7 Fix Bath 0 Fireplaces 0 Extra Fix 0 Dishwasher 0



Sections:

Nb	r Type	Ext Wall	# Stories	Year Built	Attic	A/C	Basement %	Finished Basement %	Area
1	FLA	12:ABOVE AVERAGE WOOD	1	1989	N	Y	0.00	0.00	1,563

http://www.mcpafl.org/PropSearch.aspx

2	<u>OPX</u>		1	1989			0.00	0.00	276
3	<u>PTO</u>		1	2002			0.00	0.00	504
4	<u>FLA</u>	12:ABOVE AVERAGE WOOD	1	1989	N	Υ	0.00	0.00	966
5	<u>FHS</u>	12:ABOVE AVERAGE WOOD	1	1989	N	Υ	0.00	0.00	399
6	<u>OPX</u>		1	2002			0.00	0.00	198
7	DUF	1:WD FRAME	1	1989	N	N	0.00	0.00	80
8	<u>OPX</u>		1	1989			0.00	0.00	66

Misc Improvement Details

Nbr	Туре	# Units	Length	Width	Year Built	Roll Year	Grade	Life
1	FN2:FENCES	273 SF	39	7	1986	1987	2	30
3	FN2:FENCES	390 SF	65	6	1979	1980	4	30
6	FN2:FENCES	140 SF	35	4	1988	1989	2	30
7	PT5:TILE PATIO	24 SF	0	0	2002	2003	4	50
8	PT5:TILE PATIO	42 SF	0	0	2002	2003	1	50
9	PO4:RES POOL	128 SF	16	8	2002	2003	5	50
10	HT2:HOT TUB	1 UT	0	0	2002	2003	2	50

Appraiser Notes

2013-11-25 MLS \$1,379,000 2/3 VERY MOTIVATED SELLER; OFFERS ENCOURAGED. GRACIOUS HOME WITH LARGE, COMFORTABLE LIVING AREAS HIDDEN BEHIND THE FACADE OF A CONCH COTTAGE. CURRENTLY CONFIGURED AS A TWO BEDROOM /THREE FULL BATH HOME, THIS PROPERTY HAS THE POTENTIAL AND SQUARE FOOTAGE FOR RECONFIGURATION TO A THREE BEDROOM HOME. FORMAL LIVING AND DINING ROOMS, A MASTER BEDROOM WITH PRIVATE PORCH AND A HEATED POOL AND SPA IN A SECLUDED SETTING MAKE THIS A PROPERTY THAT SHOULD BE SEEN BY ANYONE INTERESTED IN THE OLD TOWN AREA. PLENTY OF STORAGE & CLOSET SPACE. HURRICANE SHUTTERS ALL AROUND, SOLAR ASSISTED HOT WATER AND FOUR ZONE A/C ARE AMONG THE MANY CONVENIENCE AND GREEN LIVING FEATURE

2011-04-26 MLS SEE626GRINNELL.COM

3/11/04: SOLD FOR \$1,325,000 - BKC

2012-03-09 MLS \$1,175,000 2/3 MAJOR PRICE REDUCTION. GRACIOUS HOME WITH LARGE, COMFORTABLE LIVING AREAS HIDDEN BEHIND THE FACADE OF A CONCH COTTAGE. CURRENTLY CONFIGURED AS A TWO BEDROOM /THREE FULL BATH HOME, THIS PROPERTY HAS THE POTENTIAL AND SQUARE FOOTAGE FOR RECONFIGURATION TO A THREE BEDROOM HOME. IT IS A SUPERB RENOVATION WITH PLENTY OF SPACES TO LIVE IN AND ENJOY, LOCATED IN A GREAT AREA. FORMAL LIVING AND DINING ROOMS, A MASTER BEDROOM WITH PRIVATE DECK AND A HEATED POOL AND SPA IN A SECLUDED SETTING MAKE THIS A PROPERTY THAT SHOULD BE SEEN BY ANYONE INTERESTED IN THE OLD TOWN AREA. PLENTY OF STORAGE & CLOSET SPACE. HURRICANE SHUTTERS ALL AROUND, SOLAR ASSISTED HOT WATER AND FOUR ZONE A/C ARE AMONG THE MANY CONVENIENCE AND GREEN LIVING FEATURE

2011-02-17 MLS \$1,389,400 2/3 CURRENTLY CONFIGURED AS A TWO BEDROOM /THREE FULL BATH HOME, THIS PROPERTY HAS THE POTENTIAL AND SQUARE FOOTAGE FOR RECONFIGURATION TO A THREE BEDROOM HOME. IT IS A SUPERB RENOVATION WITH PLENTY OF SPACES TO LIVE IN AND ENJOY, LOCATED IN A GREAT AREA. FORMAL LIVING AND DINING ROOMS, A MASTER BEDROOM WITH PRIVATE DECK AND A HEATED POOL AND SPA IN A SECLUDED SETTING MAKE THIS A PROPERTY THAT SHOULD BE SEEN BY ANYONE INTERESTED IN THE OLD TOWN AREA. HURRICANE SHUTTERS ALL AROUND, SOLAR ASSISTED HOT WATER AND FOUR ZONE A/C ARE AMONG THE MANY CONVENIENCE AND GREEN LIVING FEATURES

2002 - PROPERTY WAS CHANGED FROM A 2 FAMILY TO A SINGLE FAMILY. 2003-05-02 (005) ASKING \$1,375,000 FROM THE KWCITZEN

Building Permits

Bldg	Number	Date Issued	Date Completed	Amount Description	Notes
	15-1944	05/20/2015		1,800	WALL DEMO CONSISTS OF NON STRUCTURAL WALLS FOR BOTH FLOORS. GROUND FLOOR: REMOVAL OF ENTERTAINMENT CLOSET IN LIBRARY, KITCHEN FINISHES, WALL MATERIAL AS NECESSARY IN KITCHEN FOR ELECTRICAL AND PLUMBING UPGRADES AND WALL BETWEEN KITCHEN AND BREAKFAST NOOK. SECOND FLOOR: REMOVAL OF RAILING ON PORCH AREA, TWO VANITIES IN MASTER BATHROOM. BI-FOLD DOORS IN STUDT (IN CLOSET), WALL IN STUDY BETWEEN BOTH CLOSETS, HALF RAILINGS ON TOP OF STAIRWAY, RAILINGS ON GUEST BEDROOM SIDE, CARPET IN MASTER BEDROOM AND CARPET IN GUEST BEDROOM TO EXPOSE WOOD FLOOR.
	15-2325	06/15/2015		7,500	100 AMP CIRCUIT PANEL, OUTLETS, KITCHEN AND LIBRARY FIXTURES, HARD-WIRE SMOKE DETECTORS. (FULL DESCRIPTION ATTACHED TO PLANS)
	15-2274	06/15/2015		3,500	INSTALLATION OF ROUGH PLUMBUNG: FOR WET BAR IN FLORIDA ROOM, IN KITCHEN FOR SINK, FOR POT FILLER OVER KITCHEN STOVE, CLAW FOOT TUB WAS REMOVED. REMOVE AND REPLACE TOILET IN LOWER BATHROOM. REMOVAL OF VANITY IN MASTER BATH.
	15-2324	06/15/2015		55,000	INTERIOR RENOVATION: KITCHEN, WET BAR, LIBRARY, STUDY, M/B, MASTER BATH, UPPER BEDROOM, UPPER COMMON ROOM AND STAIRWAY. ATTACHMENT TO PLANS HAS FULL SCOPE.
	B941241	04/01/1994	12/01/1994	900	REPLACE SIDING & PAINT
	0104049	01/02/2002	09/04/2002	10,000	CENTRAL AC
	01-4076	01/04/2002	09/04/2002	20,000	MASTER BEDRM & BATH
	02-0301	02/08/2002	09/04/2002	16,700	POOL
	02-0512	03/01/2002	09/04/2002	15,000	RENOVATIONS
	03-2104	06/13/2003	09/15/2003	18,000	METAL SHINGLE ROOF
	03-2112	06/13/2003	09/15/2003	800	PORCH ROOF
	04-0745	03/11/2004	09/29/2004	2,400	INTERIOR REPAIRS

Parcel Value History

Certified Roll Values.

View Taxes for this Parcel.

Roll Year	Total Bldg Value	Total Misc Improvement Value	Total Land Value	Total Just (Market) Value	Total Assessed Value	School Exempt Value	School Taxable Value
2014	340,390	17,103	685,897	1,043,390	752,378	25,000	727,378
2013	348,400	17,488	573,537	939,425	741,259	25,000	716,259
2012	352,404	17,874	525,442	895,720	728,868	25,000	703,868
2011	352,404	18,259	598,257	968,920	707,639	25,000	682,639
2010	358,681	18,646	319,854	697,181	697,181	25,000	672,181
2009	403,012	19,031	486,178	908,221	908,221	25,000	883,221
2008	374,427	19,417	602,823	996,667	996,667	25,000	971,667
2007	529,834	16,711	459,867	1,006,412	1,006,412	25,000	981,412
2006	964,442	17,045	327,247	1,308,734	1,256,098	25,500	1,230,598
2005	909,331	17,382	292,800	1,219,513	1,219,513	25,500	1,194,013
2004	488,187	17,745	241,129	747,061	747,061	747,061	0

2003	468,321	18,116	124,180	610,617	610,617	610,617	0
2002	497,317	3,410	106,440	607,167	607,167	607,167	0
2001	432,834	3,454	105,000	541,288	250,655	25,000	225,655
2000	445,564	3,805	66,500	515,869	242,100	25,000	217,100
1999	376,820	3,294	66,500	446,614	228,495	25,000	203,495
1998	241,862	2,451	66,500	310,813	208,157	25,000	183,157
1997	219,363	2,322	59,500	281,186	201,501	25,000	176,501
1996	144,635	1,686	59,500	205,821	186,900	25,000	161,900
1995	131,779	1,598	59,500	192,876	181,312	25,000	156,312
1994	113,879	1,484	59,500	174,863	174,863	25,000	149,863
1993	113,879	1,548	59,500	174,926	174,926	25,000	149,926
1992	114,225	1,624	59,500	175,349	175,349	25,000	150,349
1991	114,225	1,698	59,500	175,424	175,424	25,000	150,424
1990	113,408	1,782	46,375	161,565	161,565	25,000	136,565
1989	61,783	1,505	45,500	108,788	108,788	25,000	83,788
1988	50,661	1,134	40,250	92,045	92,045	25,000	67,045
1987	39,895	0	23,975	63,870	63,870	25,000	38,870
1986	40,082	0	23,100	63,182	63,182	25,000	38,182
1985	39,021	0	14,245	53,266	53,266	25,000	28,266
1984	36,781	0	14,245	51,026	51,026	25,000	26,026
1983	36,781	0	14,245	51,026	51,026	25,000	26,026
1982	37,425	0	14,245	51,670	51,670	25,000	26,670

Parcel Sales History

NOTE: Sales do not generally show up in our computer system until about two to three months after the date of sale. If a recent sale does not show up in this list, please allow more time for the sale record to be processed. Thank you for your patience and understanding.

Sale Date	Official Records Book/Page	Price	Instrument	Qualification
3/25/2015	2731 / 1383	1,300,000	WD	02
3/11/2004	1987 / 1343	1,325,000	WD	<u>Q</u>
11/30/2001	1747 / 2095	625,000	WD	<u>o</u>

This page has been visited 124,614 times.

Monroe County Property Appraiser Scott P. Russell, CFA P.O. Box 1176 Key West, FL 33041-1176