social report

Social Media Quarter

Key West Historic Seaport

November 1, 2016 - January 31, 2017

Cross Channel Report 1 Facebook Page 1 Instagram Account

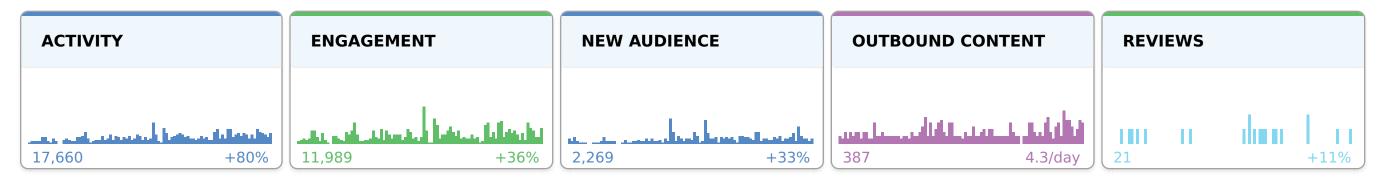
1 Twitter Profile

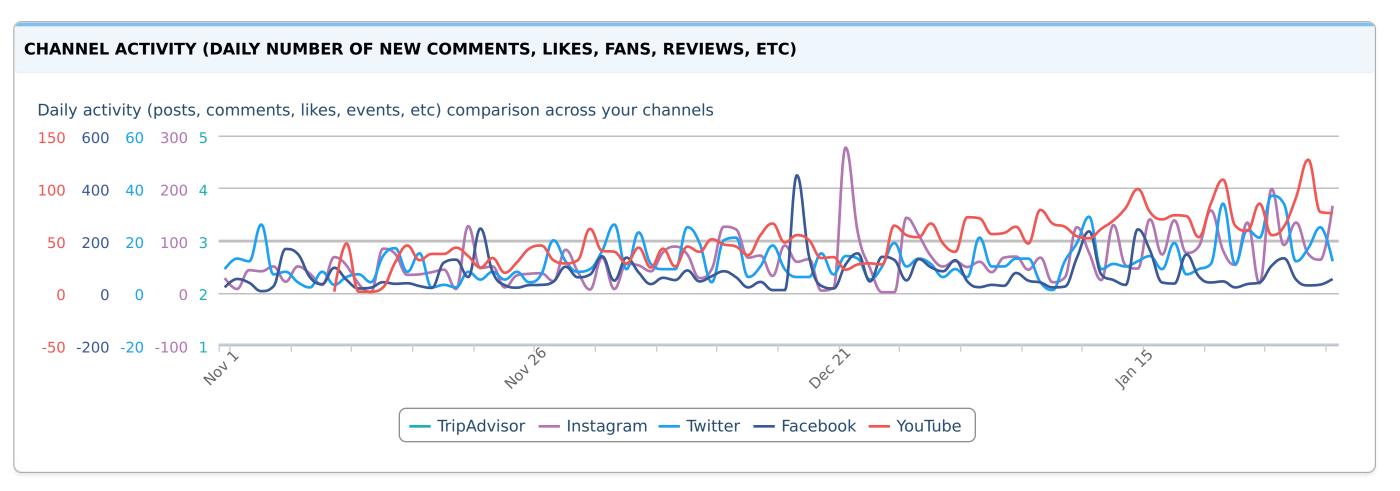
1 TripAdvisor Attraction

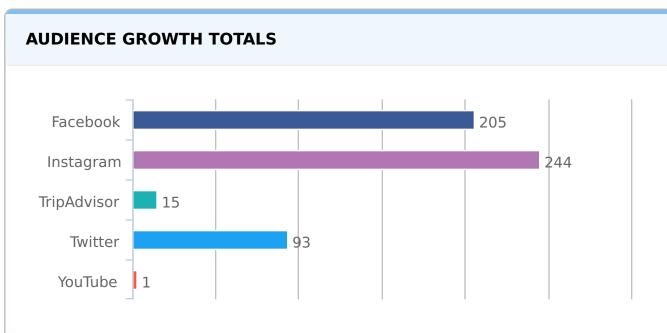
1 YouTube Channel

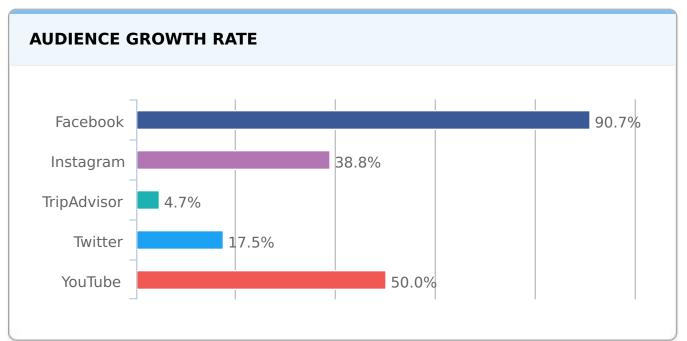
Prepared by: ADEPT Strategy & Public Relations

Cross Channel

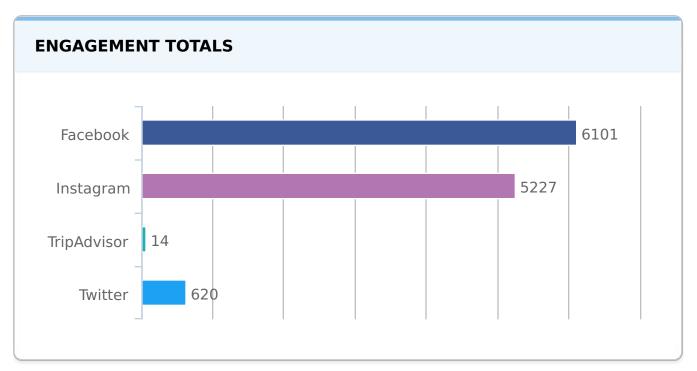


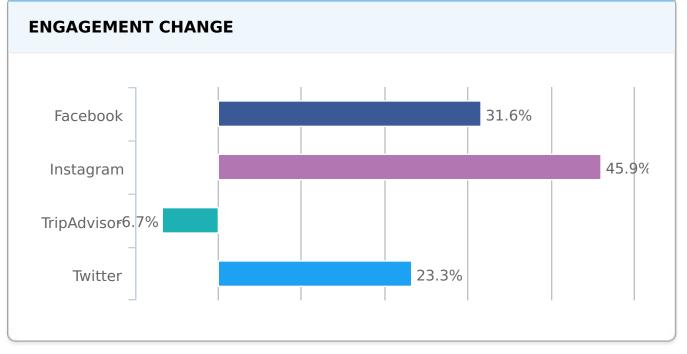






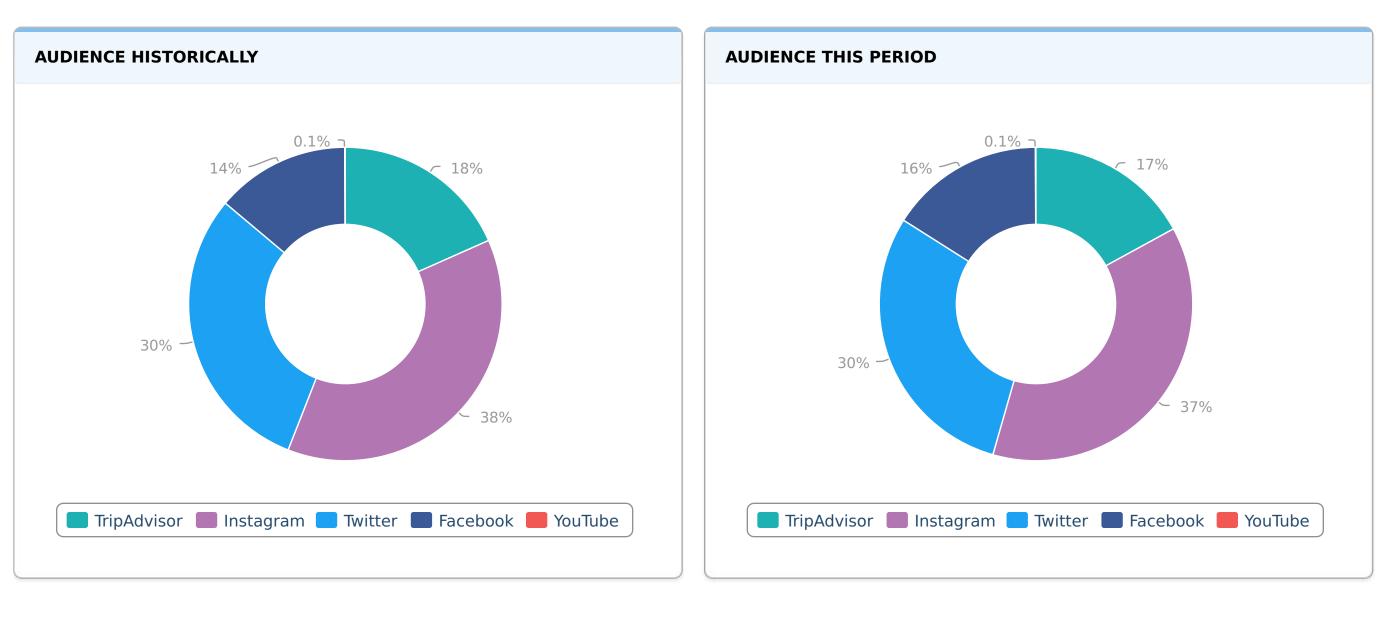
Instagram accounted for the most audience growth, with **244** new followers added. **Facebook** was your fastest-growing channel, with **90.71%** friend growth.

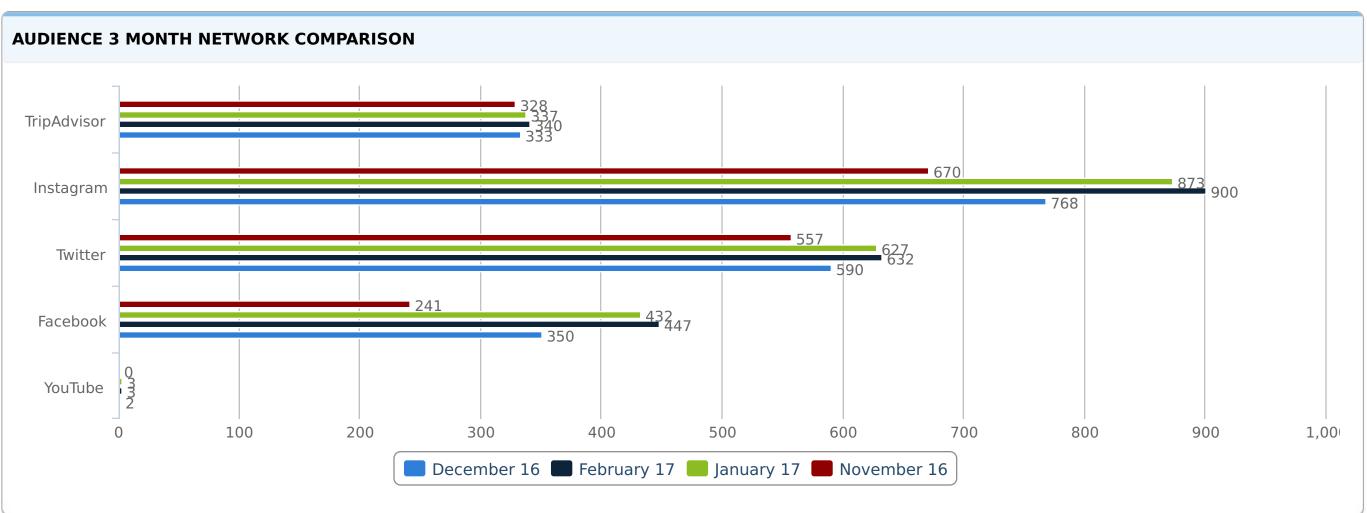


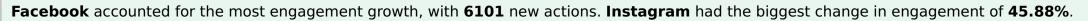


Facebook accounted for the most engagement growth, with 6101 new actions. Instagram had the biggest change in engagement of 45.88%.

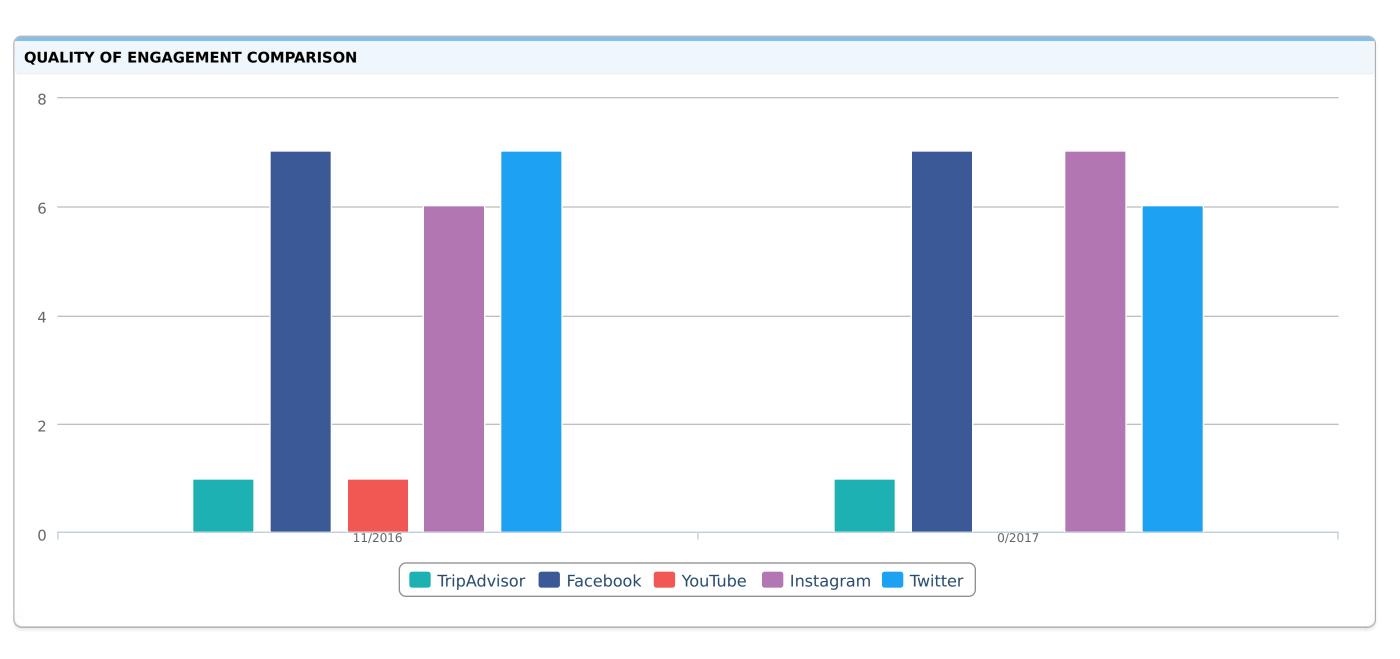
Instagram accounted for the most audience growth, with **244** new followers added. **Facebook** was your fastest-growing channel, with **90.71%** friend growth.



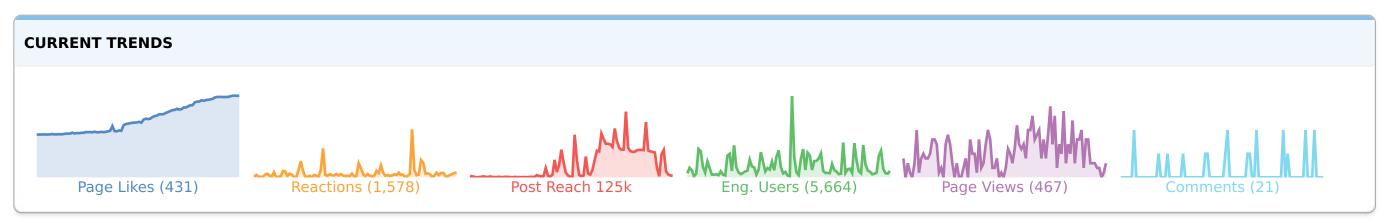




Your current current engagement level is 4.9



Page Likes 43	1 New Page Likes	215	Total Reach	163.8k	Post Reach	124.9k	Eng. Users	5,664
Total Clicks 4,29	8 Page Views	467	Page Impressions	223.6k	Post Impressions	152.5k	Posts	133
Visitor Posts	1 Comments	21	Reactions	1,578	Post Unlikes	21	Shares	101
Video Views	8 Reviews	7	Checkins	189	Mentions	4	Messages	26



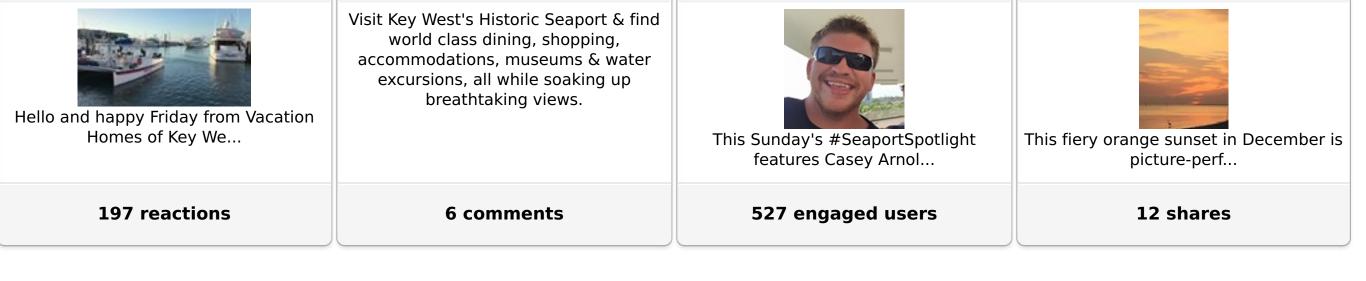
You have published **134** posts (**1.46** per day). **67%** of interactions are clicks (**32.1** per post). On average you get **0.16** comments**0.75** shares per post.

Your posts reached a total of **124,920** users (**1,358** per day). On average **5%** of users reached engage with your content.

You had a total of **223,588** page impressions (**2,430** per day). On average **3%** of your page impressions result in engagement.

United States is the country with most audience (92.38%). You have audience in 12 countries.

	MOST LIKED	MOST COMMENTED	MOST ENGAGED USERS	MOST SHARED
--	------------	----------------	--------------------	-------------



Majority of your posts or 70% are links. Reviews however offer you the best engagement rate of 8 events per post.

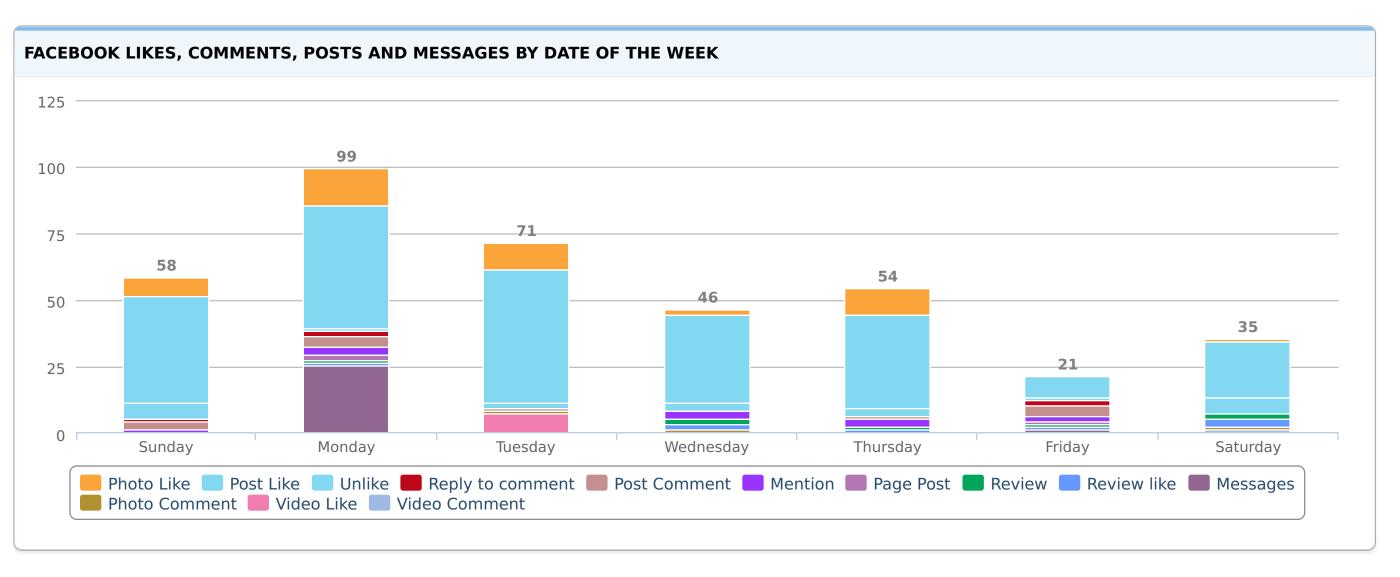
Most of engagement (reactions, comments and shares) or 100% comes on days when post at least once. Majority of post engagement or 93% are reactions.

You had 2 different users posting content during this period.

TOP PUBLISHERS


User	Posts	% of all posts	Total Likes	Total Comments	Total Shares
Key West Historic Seaport	137	104%	1146	19	85
Vacation Homes of Key West - VHKW 3		3%	412	3	18

BEST TIME FOR LIKES	BEST TIME FOR COMMENTS	BEST TIME FOR MENTIONS
1:00 PM - 2:00 PM	6:00 PM - 7:00 PM	12:00 PM - 1:00 PM
32% of likes occur during this time	18% of comments occur during this time	17% of mentions occur during this time



Most users reached, or **31.52%**, are from **Brazil**

7 REVIEWS	
by Graça Freitas da Silva on Jan 30, 2017	Key West Historic Se ooooo 1 Likes
by Nancy Cruz Pinco on Jan 14, 2017	Key West Historic Se OOOOO 1 Likes
by Joe Haggerty on Jan 14, 2017	Key West Historic Se OOOOO 1 Likes
It was incredible! Wonderful food, great atmosphere. Get there SOON! � by Anne Hudson on Dec 29, 2016	Key West Historic Se 💿 💿 💿



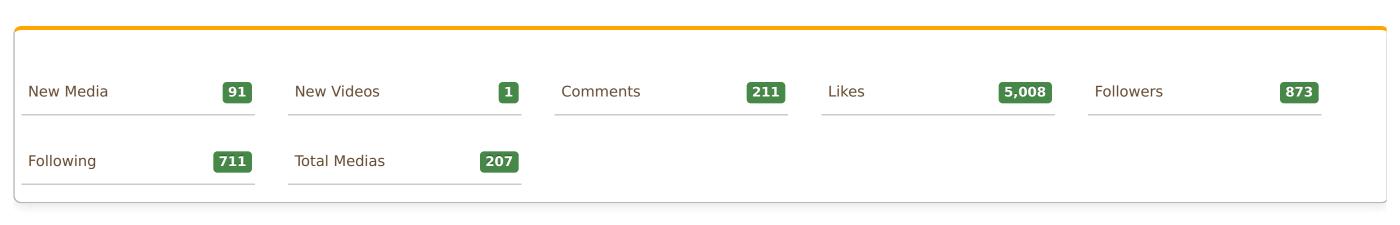
MOST VIEWED VIDEO	MOST LIKED VIDEO	MOST SHARED VIDEO	MOST COMMENTED
The Florida Keys & Key West	Friday afternoon at the Historic Seaport	Friday afternoon at the Historic Seaport	Friday afternoon at the Historic Seaport
24 views	197 likes	8 shares	1 comments

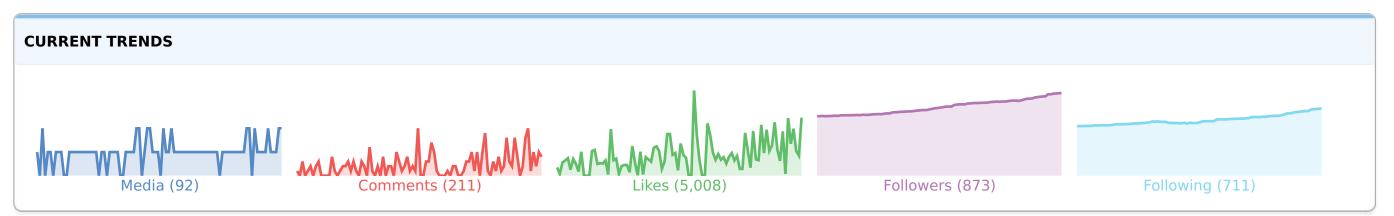
Most of video engagement (likes, comments and shares) or 89% comes on days when you do not upload videos. Majority of video engagement or 95% are likes.

Majority of users that watch videos at least 3 seconds watch them through autoplay. Majority of users that watch videos at least 30 seconds watch them through autoplay

3263% of percent videos views result in engagement. That's 88% increase compared to last period.

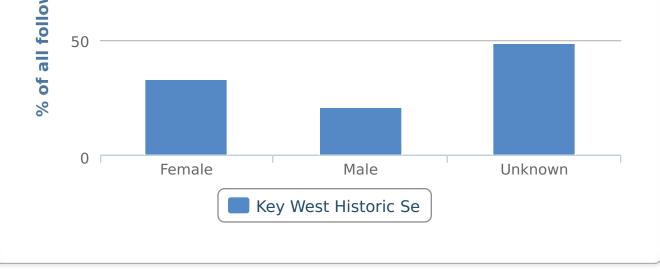
Instagram (1 profiles)

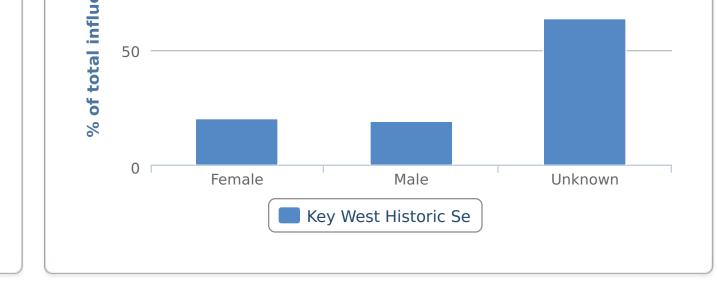




TOP POSTS BY NUMBER OF LIKES				
Post	Publisher	Likes	% of all likes	
Hanging out by the docks! For information on the	Key West Historic Seaport	110	3%	
Beautiful sunset at a beautiful place. D Photo	Key West Historic Seaport	96	2%	
Watch Bottlenose Dolphins in their natural habita	Key West Historic Seaport	92	2%	
I think we're speechless with this captivating Ke	Key West Historic Seaport	89	2%	
If your morning to-do list looks something like:	Key West Historic Seaport	86	2%	

FOLLOWERS GENDER	FOLLOWER INFLUENCE BY GENDER
100	100
A GLS	nence





MOST COMMENTS DAY	MOST COMMENTS BY	MOST COMMENTED
Wednesday January 25, 2017	Key West Historic Seaport	For fresh seafood, stop by @halfshellrawbar to try t
10 comments	6 comments	8 comments, 77 likes

40% of your followers are male and **61%** of your followers are female.

Majority of your followers, or **36%** have **100 to 500** followers

MOST INFLUENTIAL FOLLOWERS

User	Followers	% of total reach
Flavia Peixoto	112,531	9%
🔗 Rio Academia Natural ュュ	54,300	5%
Chef Eddie Brik	39,591	3%
Miami Prime Living	32,107	3%
Ragnhild Jevne	31,508	3%
Cowboy & Cowgirl Charters	30,361	3%
Matt Monge	29,519	3%
Shades starting at \$24!	26,692	3%
TRAVEL BASECAMP	24,924	2%
ALINEGUERINO	23,821	2%

MOST ACTIVE FOLLOWERS

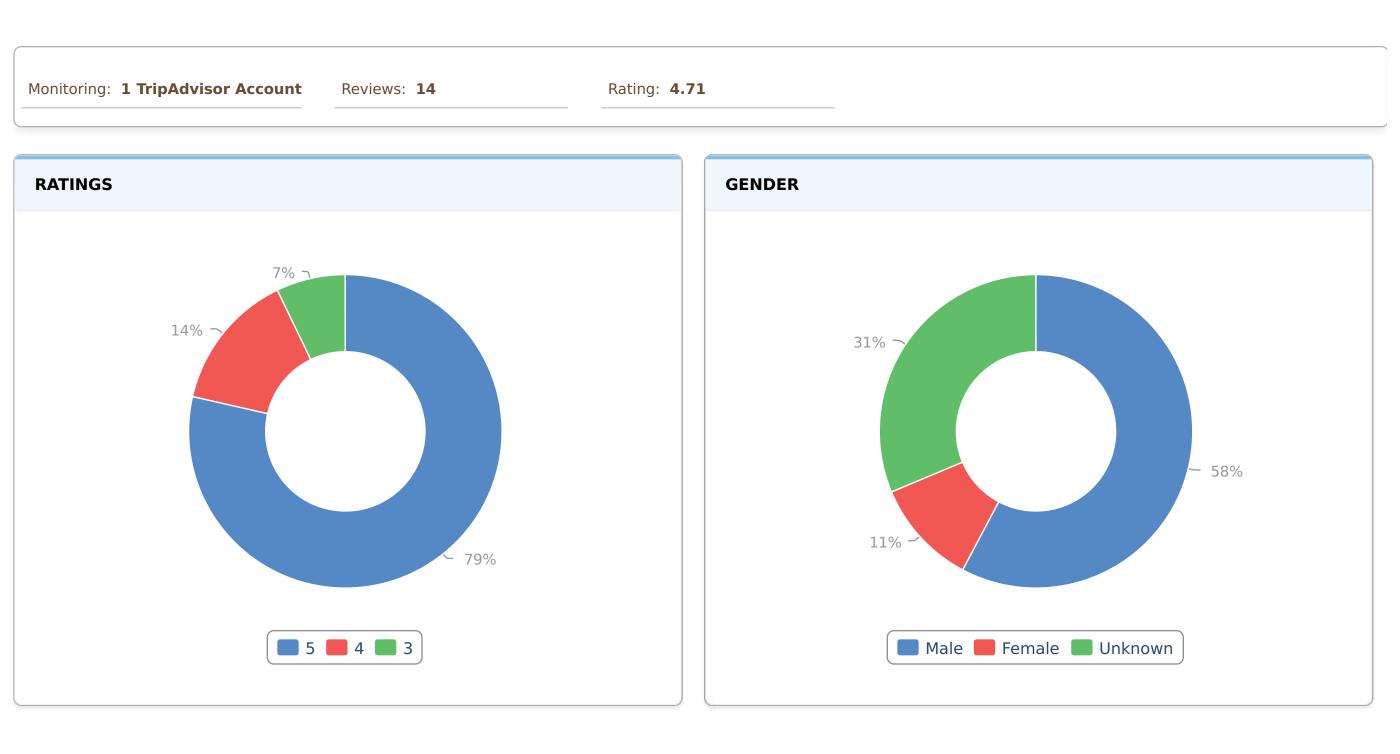
User	Posts	Followers
Leslie P Burrell	5,959	1,168
Kyla Shoemaker	5,436	1,141
you're a catch 22	4,455	1,530
ThatGingerAnna	4,301	592
AguariumDepot.com	3,069	2,420
April Ann	2,647	946
Christina S.	2,603	7,549
New York Lunker Hunter	2,444	6,650
Min Odin	2,404	6,225
KELLYNORMAN	2,368	1,657

You have **gained** an average of **3** followers per day.

MOST LIKES DAY	MOST LIKED
Wednesday December 21, 2016	Hanging out by the docks! For information on the Ke
225 likes, 5 comments	110 likes

You have received $\boldsymbol{0}$ likes on your media.

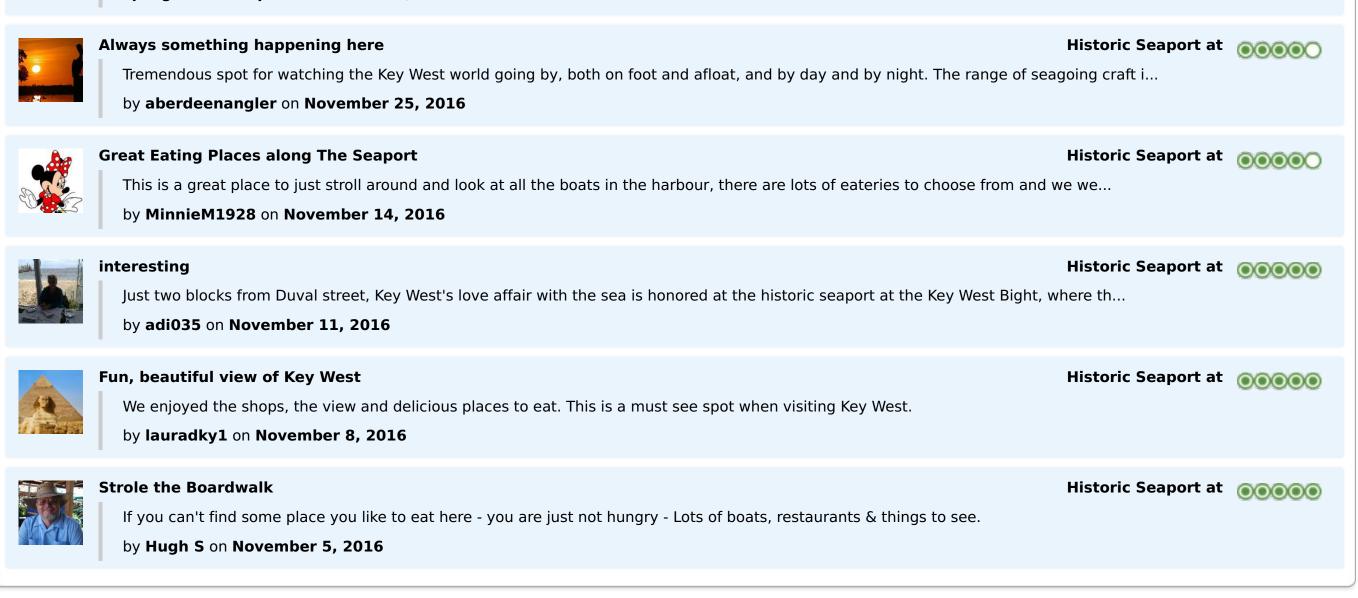
TripAdvisor (1 profiles)



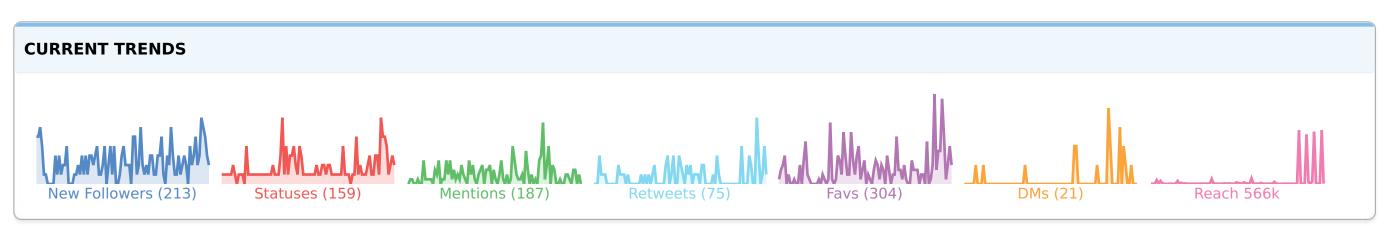
14 REVIEWS



by Bigbamboosup on November 28, 2016



Followers	625	New Followers	213	Following	1,888	Statuses	159	Mentions	187
Inbound DMs	21	RTs by me	69	RTs of me	75	Quotes	15	Favorites	304
Lists	13	Reach	565,758	Replies	13	Link Clicks (Plat	form Posts) 55		



You have published **159** updates (**1.73** per day). **54%** of engagement is **favs**. On average you get **1.91** favs, **0.47** retweets, **1.18** mentions and **1.35** new followers per post.

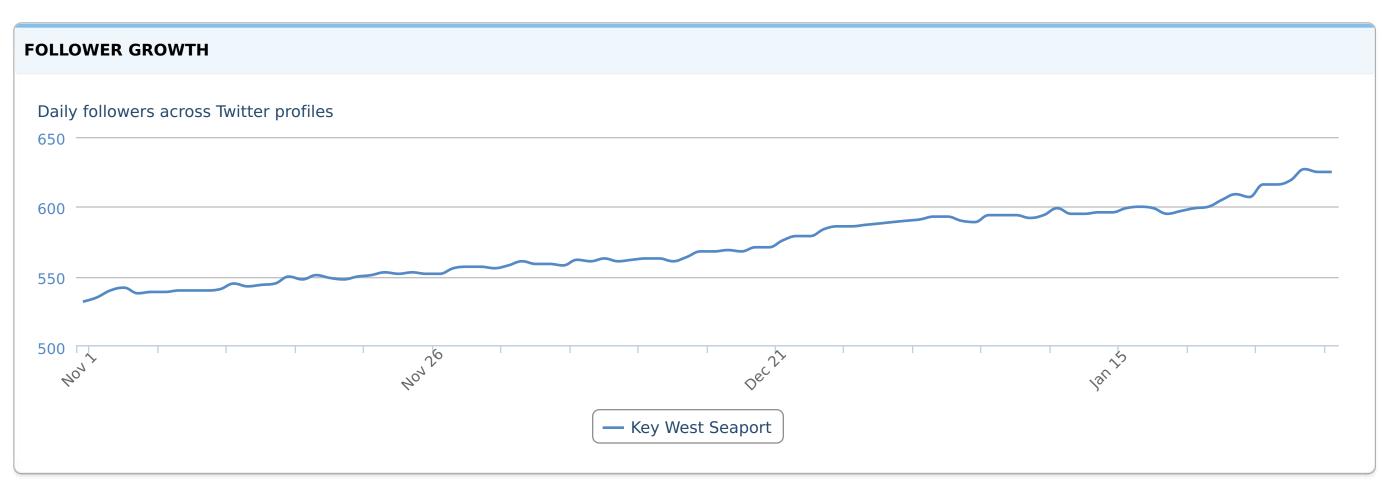
Your reach has exceeded your total followers **54** times during this period.

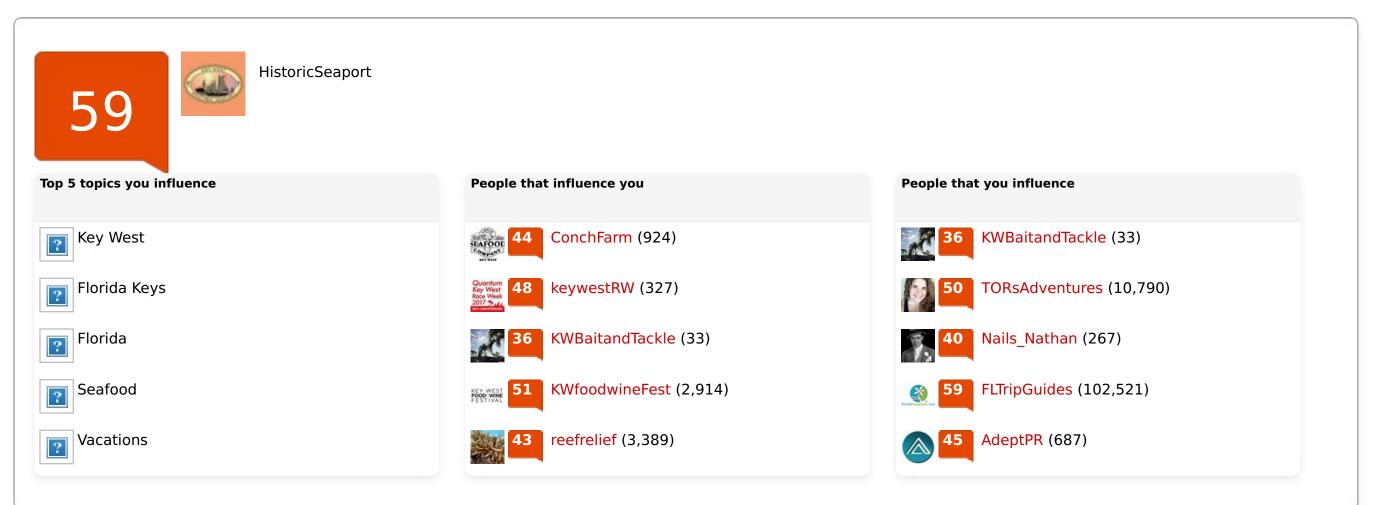
Majority of your followers or 49% are in GMT-5:00 timezone and 96% of your followers speak English

United States is the country with most followers (**71.07%**). You have followers in more then 30 countries

FOLLOWERS COMPARISON		TWEETS	COMPARISON	DAYS O	N TWITTER	FOLLO	FOLLOWER RATIO		
You	Your Followers (avg)	You	Your Followers (avg)	You	Your Followers (avg)	You	Your Followers (avg)		
630	16,637	378	9,340	268	1,473	0.3	1.3		

Your followers have 1.3x more followers than following.	On average, your followers tweet 0.2 times per day.	Your followers have been on Twitter 5.5x then you.	You follow 0.3x more users than follow you.





BEST TIME FOR RTS	BEST TIME FOR REPLIES	BEST TIME FOR MENTIONS	BEST TIME FOR FAVS	BEST TIME FOR FOLLOWS
1:00 PM - 2:00 PM	1:00 PM - 2:00 PM	12:00 PM - 1:00 PM	1:00 PM - 2:00 PM	4:00 PM - 5:00 PM
21% of retweets occur during this time	26% of replies occur during this time	13% of mentions occur during this time	15% of favorites occur during this time	9% of new follower occur during this time



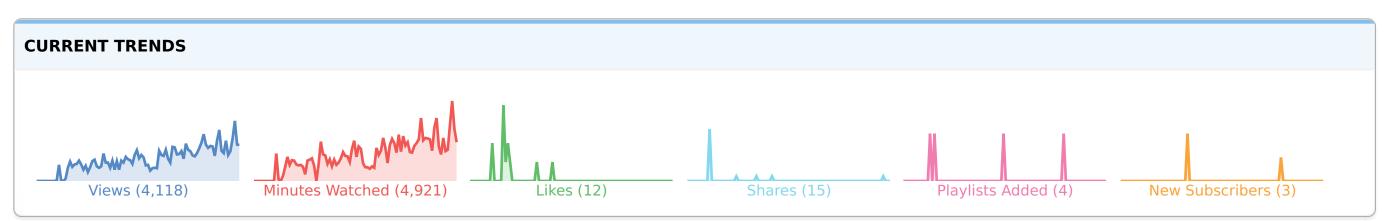
MOST FREQUENTLY USED HASHTAGS

Hashtag	Times	% of total
#thankfulforkwhs	5	4%
#kwhs	25	18%
#yoursandmayan	2	2%
#sunset	3	3%
#schoonerwesternunion	2	2%
#bosfishwagon	4	3%
#historicseaport	8	6%
#keywest	8	6%
#schoonerwharfbar	13	10%
#holidaysatthekwhs	3	3%

MOST MENTIONED USERS

Use	er	Times	% of total	
FURY	Fury Key West	4	4%	
(PORTLA	Turtle Kraals	5	5%	
X	Reef Relief	5	5%	
Quantum Key West Roce Week 2017 7 44	Quantum Key West RW	4	4%	
	Key West Seaport	5	5%	
SEAFOOL	ConchRepublicSeafood	8	8%	
R	Key West Bait Tackle	5	5%	
	Sunset Watersports	4	4%	
	Waterfront Brewery	6	6%	
CUBAN COFFEE QUEEN	Cuban Coffee Queen	4	4%	

Monitoring YouTube Channel 1	Activity Trend	1%/day	New Videos	2	Views	4,118	Likes	12
Shares 15	Playlists Added	4	Minutes Watched	4,921	Watched Duration	6,034	New Subscribers	3
Subscribers 3	Total Videos	2						



You had 4,118 views (44.76 per day). 45% of engagement is shares. On average you get 0 comments, 0 likes, 0 shares, 0 added to playlists per view.

On average **0.75%** of your views result in engagement.

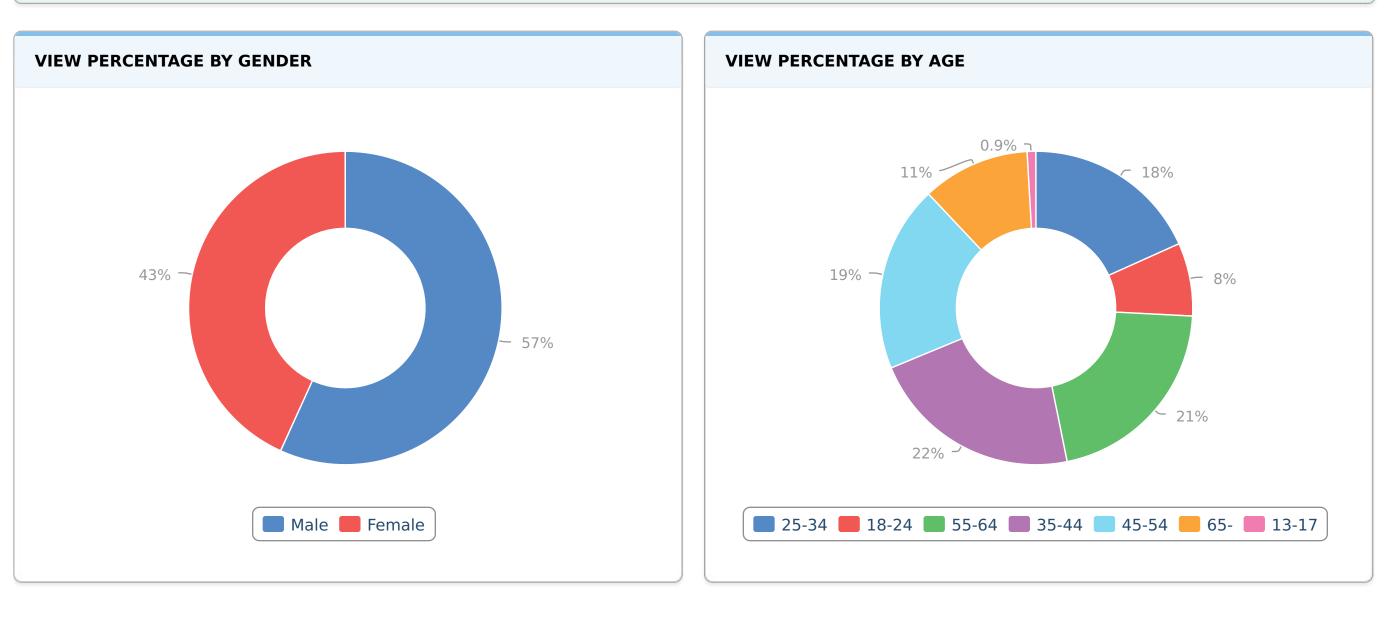
Your typical viewer uses desktop and windows and will get to your videos via link on another website

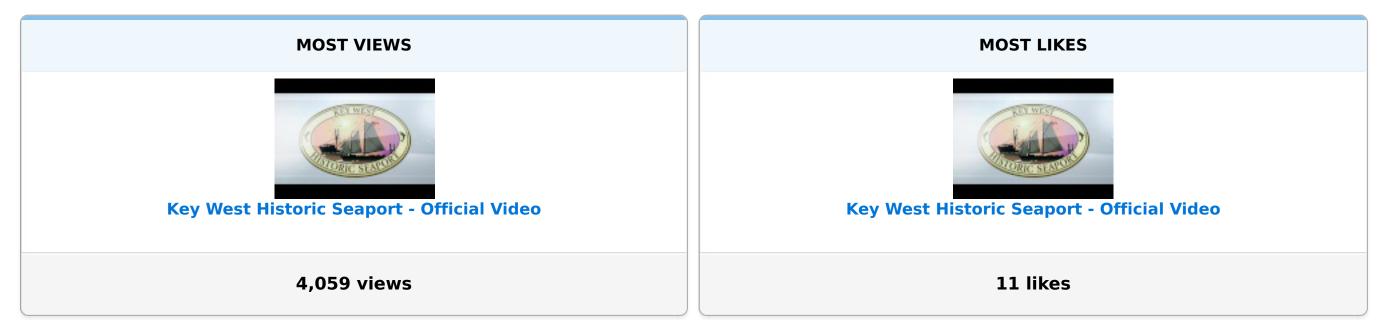
Most viewers or 93.02% get to your videos from link on another website. Majority of minutes watched or 94.58% are from users that arrive from link on another website.

Most users or 65.48% use **desktop** to watch your videos. Majority of minutes watched or **65.96%** are from users using **desktop**.

Most users or 47.2% use Windows operating system to watch your videos. Majority of minutes watched or 51.15% are from users using Windows.







Copyright © SocialReport.com ® 2017. All rights reserved.