

## **Monthly Building Department Report**

To: Todd Stoughton, Interim City Manager Date: January 3, 2025

From: Raj Ramsingh; Building Department Director

**Subject: December 2024 Building Department Report** 

#### Permits

- 225 Permit Applications Received
  - 189 Permits Issued
  - 2 Void
  - 43 Permits Ready for Pickup
  - 1 Approved w/condition
  - 1 Planning Review
  - 21 Building Review
  - 12 Information Required
  - 14 Permits Completed
- Total permit projects valuations \$4,298,044.87
- Total permit fees charged- \$202,677.60
- o Total permit fees paid- \$157,544.25
- o Total fees pending- \$45,133.35
- o 212 Expired permits from 2017 were administratively closed.
- o 251 Permits are about to expire in December.
  - Email reminders sent to applicants to reinstate permits and request inspections.
  - No required restrictions had to be placed on properties for the month of December.
- Outstanding permit fees are \$45,133 for 46 permits with status "Ready for Pickup" in the month of December.

### • Inspections

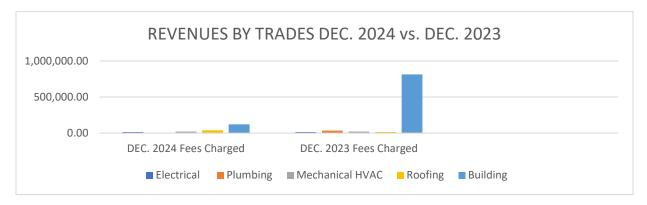
o 579 Complete Inspections


177 completed by Private Providers (Owner's Option)

- o 584 Inspections requested
  - 459 were approved
  - 6 partial approvals
  - 49 disapproved
  - 41 were cancelled
  - 24 no access given

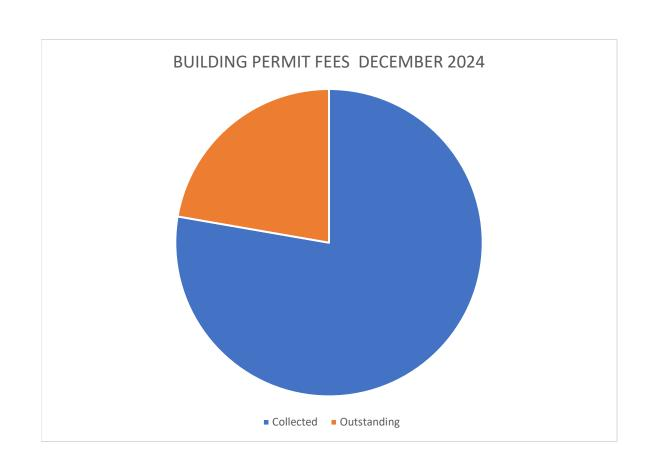
DEC. 2024 vs. DEC. 2023







DATES	# OF ELECTRICAL	# OF PLUMBING PERMITS	# OF MECHANICAL HVAC	# OF ROOFING PERMITS	# OF BUILDING PERMITS	TOTAL PERMITS	INFRASTRUCTURE VALUE	%	TOTAL FEES CHARGED	%	
Dec. 2024	29	7	25	38	90	189	\$4,298,044.87	-82%	\$202,680.45	-77%	
Dec. 2023	32	25	24	23	109	213	23,963,859.98		\$897,672.49		





# Permits Issued - Summary by Type

City of Key West
Date Range Between 12/1/2024 and 12/31/2024

	PERMIT TYPE	<b>⇔</b> NUMBER OF PERMITS ISSUED	VALUATION	FEES CHARGED
+	ASPHALT COATING	1	\$15,398.84	\$387.92
+	DECK	3	\$52,400.00	\$2,401.93
+	DEMO OTHER	1	\$15,000.00	\$684.67
+	DEMO PARTIAL	4	\$10,550.00	\$912.44
+	ELECTRICAL	29	\$329,532.00	\$15,427.28
+	FENCE	8	\$147,098.00	\$4,967.24
+	FIRE SPRINKLER SYSTEM	3	\$203,300.00	\$744.39
+	FOUNDATION	1	\$51,000.00	\$2,615.73
+	FUEL GAS	3	\$5,590.00	\$990.49
+	HARC	7	\$54,600.00	\$523.84
+	MECHANICAL HOOD	1	\$10,000.00	\$757.09
+	MECHANICAL HVAC	25	\$431,056.84	\$21,537.25
+	OTHER STRUCTURE	1	\$22,000.00	\$927.48
+	PAVERS	2	\$18,500.00	\$547.87
+	PLUMBING	7	\$90,107.00	\$4,465.79
+	POOL	1	\$65,000.00	\$3,859.80
+	POOL RESURFACING	2	\$19,350.00	\$1,182.19
+	RENOVATION EXTERIOR	35	\$1,514,958.69	\$71,475.36
+	RENOVATION INTERIOR	10	\$116,900.00	\$5,961.04
+	ROOFING	38	\$844,303.50	\$38,757.21
+	SHUTTERS	1	\$35,000.00	\$1,964.97
+	SIGN NO ELECTRIC	4	\$4,400.00	\$1,478.97
+	SINGLE FAMILY HOME	1	\$220,000.00	\$19,555.38
+	SLAB	1	\$22,000.00	\$554.12
	Totals:	189	\$4,298,044.87	\$202,680.45

Printed: Thursday, 02 January, 2025





# Permits Issued - Summary by Type

City of Key West
Date Range Between 12/1/2023 and 12/31/2023

	PERMIT TYPE	NUMBER OF PERMITS  ISSUED	VALUATION	FEES CHARGED	
<b>±</b>	ACCESSORY STRUCTURE	2	\$107,075.00	\$3,749.06	
#	ADDITION	1	\$10,000.00	\$503.48	
#	CARPORT	2	\$32,000.00	\$1,502.84	
#	DECK	1	\$4,750.00	\$187.13	
#	DEMO OTHER	1	\$9,400.00	\$377.31	
#	DEMO PARTIAL	4	\$40,500.00	\$1,993.86	
<b>±</b>	DEMOLITION	5	\$153,000.00	\$4,796.80	
#	ELECTRICAL	31	\$386,166.00	\$13,905.51	
<b>±</b>	FENCE	12	\$315,445.00	\$4,753.46	
#	FIRE SPRINKLER SYSTEM	2	\$62,000.00	\$2,295.10	
<b>±</b>	FIRE SUPPRESSION	2	\$17,000.00	\$1,377.32	
<b>±</b>	FOUNDATION REPAIR	1	\$8,000.00	\$264.88	
<b>±</b>	FUEL GAS	3	\$15,850.00	\$821.66	
<b>±</b>	HARC	10	\$347,640.00	\$777.61	
+	MECHANICAL HOOD	2	\$63,000.00	\$2,566.05	
<b>±</b>	MECHANICAL HVAC	24	\$572,744.00	\$22,061.97	
<b>±</b>	MULTI FAMILY HOME	1	\$157,300.00	\$8,852.48	
<b>±</b>	MULTIFAMILY 5 OR MORE	1	\$15,614,000.00	\$584,706.82	
<b>±</b>	OTHER STRUCTURE	1	\$5,000.00	\$190.19	
<b>±</b>	PAVERS	1	\$5,800.00	\$182.52	
<b>±</b>	PLUMBING	25	\$427,416.31	\$14,326.81	
+	POOL	5	\$213,000.00	\$3,175.57	
+	POOL RESURFACING	3	\$10,175.00	\$505.48	
+	RENOVATION EXTERIOR	28	\$1,225,193.02	\$51,552.23	
+	RENOVATION INTERIOR	13	\$726,314.65	\$91,907.27	
<b>±</b>	ROOFING	23	\$655,641.00	\$14,227.25	
+	SIGN NO ELECTRIC	3	\$3,600.00	\$760.11	
<b>±</b>	SIGN WITH ELECTRIC	1	\$18,850.00	\$666.50	
+	SINGLE FAMILY HOME	3	\$2,725,000.00	\$63,250.77	
<b>±</b>	SLAB	1	\$20,000.00	\$960.88	
#	TEMPORARY TRAILER	1	\$12,000.00	\$473.57	
	Totals:	213	\$23,963,859.98	\$897,672.49	

Printed: Thursday, 02 January, 2025

