



BERMELLO AJAMIL & PARTNERS•INC

Architecture • Engineering • Planning Interior Design • Landscape Architecture 2601 South Bayshore Drive Suite 1000 Miami, Florida 33133 (305) 859-2050 Fax (305) 860-3700

PREPARED FOR/OWNER: CITY OF KEY WEST, FL P. O. BOX 1409 3140 FLAGLER AVENUE KEY WEST, FL 33041



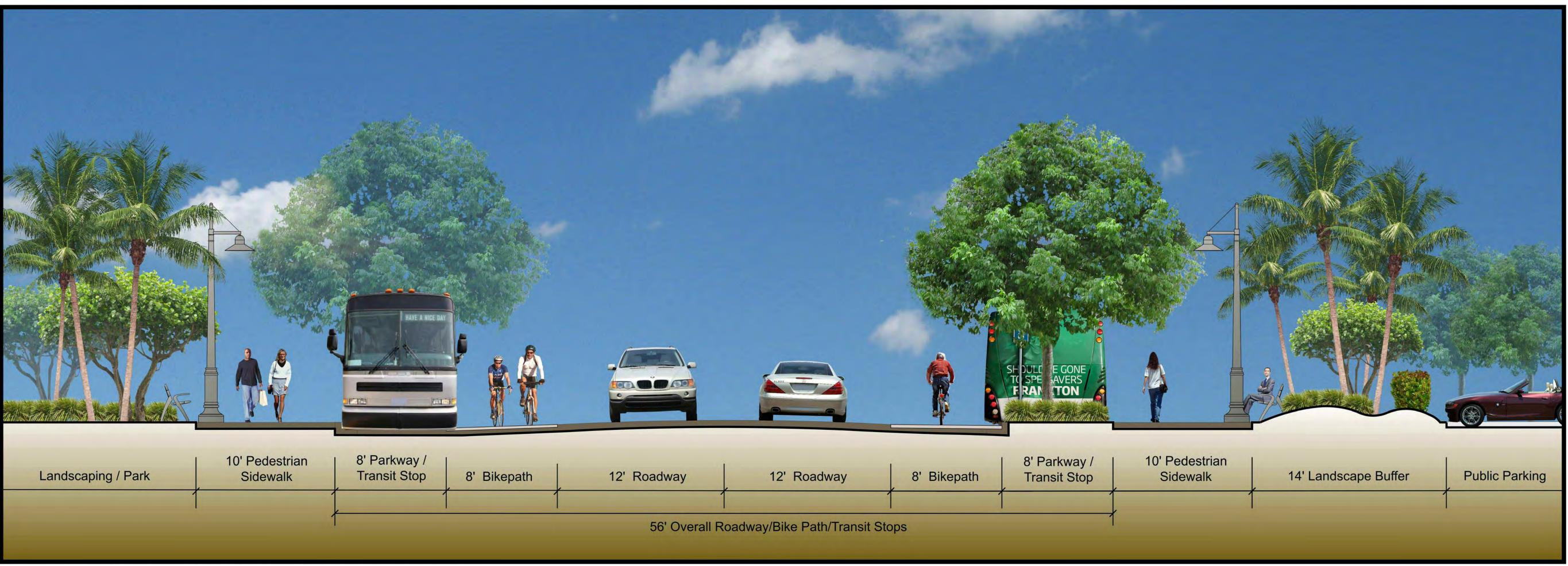
PROJECT NAME: TRUMAN WATERFRONT PARK

PROJECT LOCATION/ADDRESS: TRUMAN WATERFRONT PARK WEST OF FORT STREET AND THE TRUMAN ANNEX DEVELOPMENT, NORTH OF KEY WEST NAVAL BASE

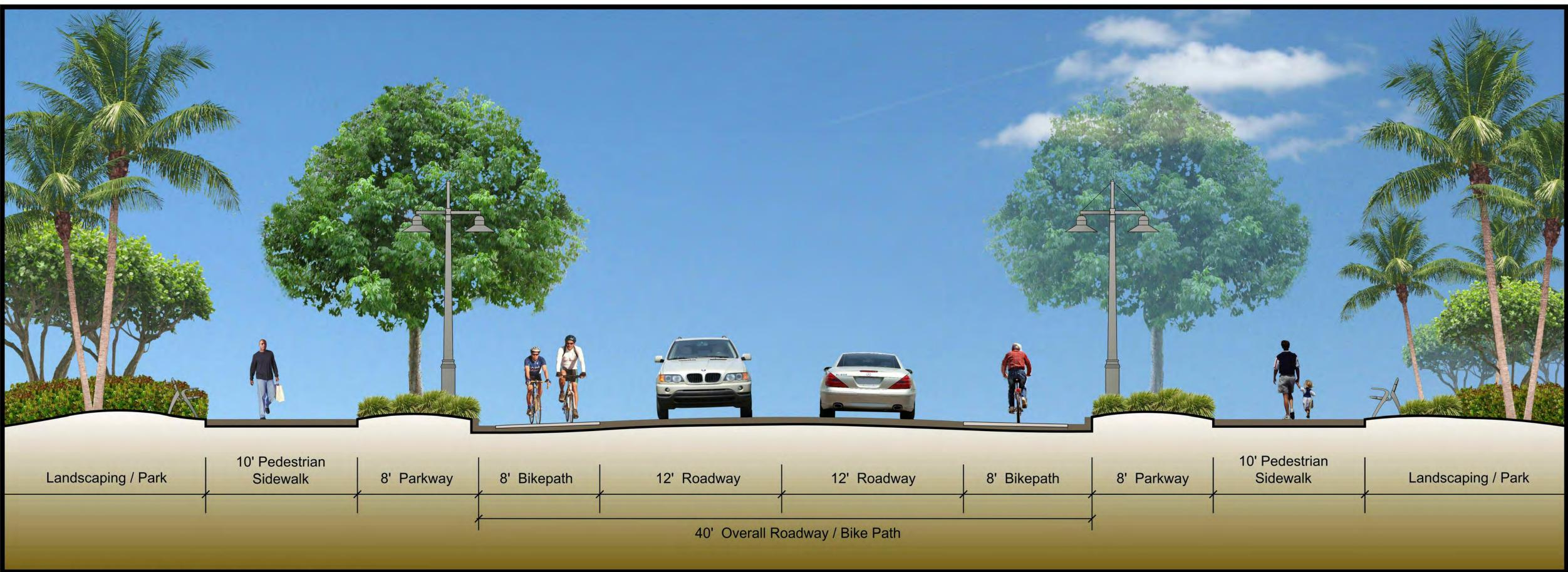
SUB-CONSULTANT INFORMATION:

PROFESSIONAL SEA	<u>L:</u>
KIRK J. OLNEY FLORIDA REGISTEREI _A0001705	D LANDSCAPE
SUBMITTAL DESCRI	PTION / MILESTONE:
DEVELO	OPMENT
APPLIC	CATION
March	3, 2014
REVISIONS:	
DRAWING SHEET INI	
BA PROJECT NO.:	
SCALE:	AS NOTED
	February 12, 2014
DRAWN BY:	KJO
CHECKED BY:	RPH
CADD FILE:	X Truman Waterfront Base.dwg
DRAWING TITLE:	
	PF
CROSS SE	CHONS
PLAN	





Section 1 - Main Parkway Typical Section with Transit Stops



Section 2 - Main Parkway Typical Section

epath	12' Roadway	12' Roadway	8' Bikepath	8' Parkway	10' Pedest Sidewa
1	40' Overall Re	oadway / Bike Path	1	1	



BERMELLO AJAMIL & PARTNERS•INC

Architecture • Engineering • Planning Interior Design • Landscape Architecture 2601 South Bayshore Drive Suite 1000 Miami, Florida 33133 (305) 859-2050 Fax (305) 860-3700

PREPARED FOR/OWNER: CITY OF KEY WEST, FL P. O. BOX 1409 3140 FLAGLER AVENUE KEY WEST, FL 33041



PROJECT NAME: TRUMAN WATERFRONT PARK

PROJECT LOCATION/ADDRESS: TRUMAN WATERFRONT PARK WEST OF FORT STREET AND THE TRUMAN ANNEX DEVELOPMENT, NORTH OF KEY WEST NAVAL BASE

SUB-CONSULTANT INFORMATION:



DEVELOPMENT
APPLICATION
March 3, 2014

REVISIONS:

DRAWING SHEET INFORMATION BA PROJECT NO.: 12010 SCALE: AS NOTED DATE: February 12, 2014 DRAWN BY: KJO

DRAWING TITLE: **CROSS SECTIONS**

RPH

X Truman Waterfront Base.dwg

SHEET NO.

LS-01

CHECKED BY:

CADD FILE:



Section 3 - Southard Street Roundabout



Section 4 - State Park Entry Roundabout



BERMELLO AJAMIL & PARTNERS • INC

Architecture • Engineering • Planning Interior Design • Landscape Architecture 2601 South Bayshore Drive Suite 1000 Miami, Florida 33133 (305) 859-2050 Fax (305) 860-3700

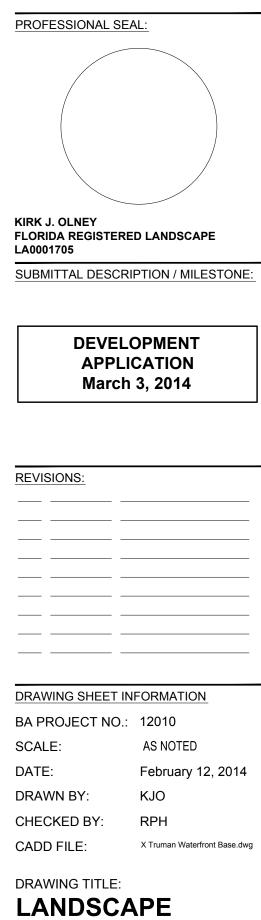
PREPARED FOR/OWNER: CITY OF KEY WEST, FL P. O. BOX 1409 3140 FLAGLER AVENUE KEY WEST, FL 33041



PROJECT NAME: TRUMAN WATERFRONT PARK

PROJECT LOCATION/ADDRESS: TRUMAN WATERFRONT PARK WEST OF FORT STREET AND THE TRUMAN ANNEX DEVELOPMENT, NORTH OF KEY WEST NAVAL BASE


SUB-CONSULTANT INFORMATION:




CROSS SECTIONS

SHEET NO.





Section 5 - Building 103 Cross Section



Section 6 - Amphitheater / Community Center Cross Section



BERMELLO AJAMIL & PARTNERS • INC Architecture • Engineering • Planning Interior Design • Landscape Architecture 2601 South Bayshore Drive Suite 1000

2601 South Bayshore Drive Suite 1000 Miami, Florida 33133 (305) 859-2050 Fax (305) 860-3700

PREPARED FOR/OWNER: CITY OF KEY WEST, FL P. O. BOX 1409 3140 FLAGLER AVENUE KEY WEST, FL 33041



PROJECT NAME: TRUMAN WATERFRONT PARK

PROJECT LOCATION/ADDRESS: TRUMAN WATERFRONT PARK WEST OF FORT STREET AND THE TRUMAN ANNEX DEVELOPMENT, NORTH OF KEY WEST NAVAL BASE

SUB-CONSULTANT INFORMATION:

PROFESSIONAL SE	AL:
)
KIRK J. OLNEY FLORIDA REGISTER LA0001705	ED LANDSCAPE
SUBMITTAL DESCR	RIPTION / MILESTONE
r	
DEVEL	OPMENT
	n 3, 2014
	10, 2014
REVISIONS:	
REVISIONS:	
<u>REVISIONS:</u>	
<u>REVISIONS:</u>	
<u>REVISIONS:</u>	
<u>REVISIONS:</u>	
REVISIONS:	
REVISIONS:	
REVISIONS:	NFORMATION
DRAWING SHEET II	12010
DRAWING SHEET II BA PROJECT NO.: SCALE:	: 12010 AS NOTED
DRAWING SHEET II BA PROJECT NO.: SCALE: DATE:	: 12010 AS NOTED February 12, 2014
DRAWING SHEET II BA PROJECT NO.: SCALE: DATE: DRAWN BY:	: 12010 AS NOTED February 12, 2014 KJO RPH
DRAWING SHEET II BA PROJECT NO.: SCALE: DATE: DRAWN BY: CHECKED BY:	: 12010 AS NOTED February 12, 2014 KJO
DRAWING SHEET II BA PROJECT NO.: SCALE: DATE: DRAWN BY: CHECKED BY: CADD FILE:	: 12010 AS NOTED February 12, 2014 KJO RPH X Truman Waterfront Base.dwg

SHEET NO.