

# Port & Marine Services Department Monthly Report

To: Brian L. Barroso, City Manager Date: May 1, 2025

From: Steven McAlearney, Director

**Subject: Monthly Department Update April 2025** 

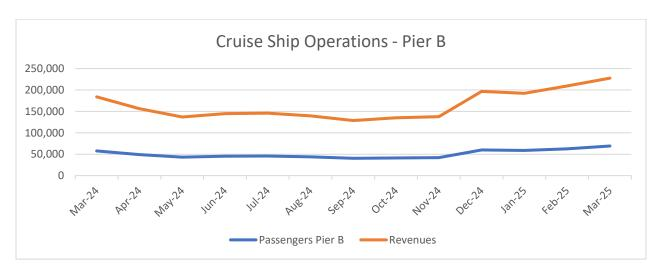
### **Port**

### Pier B

- 24 cruise ship visits
- 69,167 cruise ship passengers
- \$227,662 passenger fee revenue

## Mallory T-Pier

- 8 cruise ship visits
- 792 cruise ship passengers
- \$18,039 passenger fee revenue



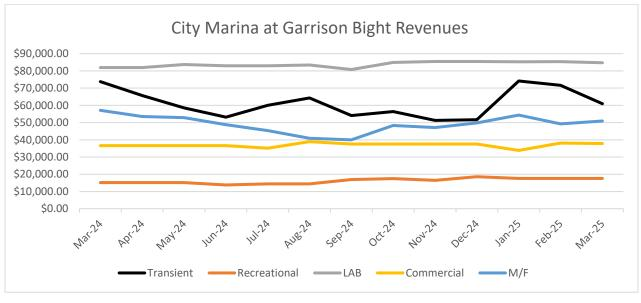
# **Ferry Terminal**

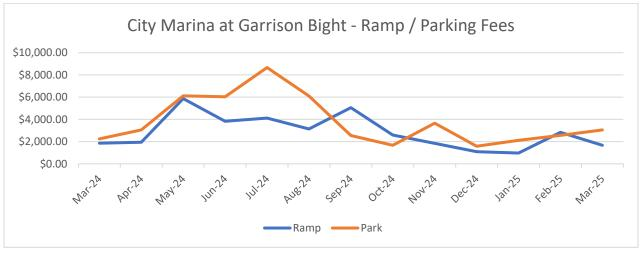
- 25,846 total ferry passengers
- \$43,586 total ferry passenger fee revenue
- 73,003 gallons diesel sold



# City Marina @ Garrison Bight

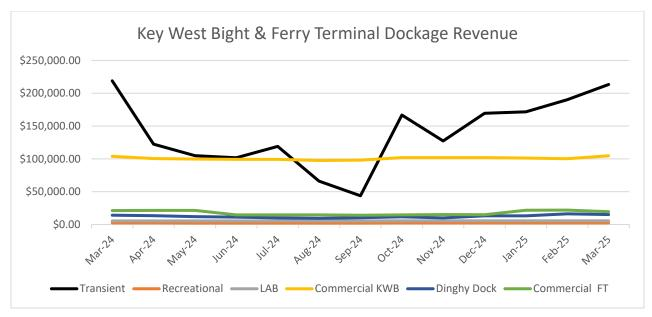
- \$116,275 transient, commercial and recreational dockage revenue
- \$84,726 liveaboard dockage revenue
- \$50,919 mooring field revenue
- \$4,724 ramp fees and parking revenue

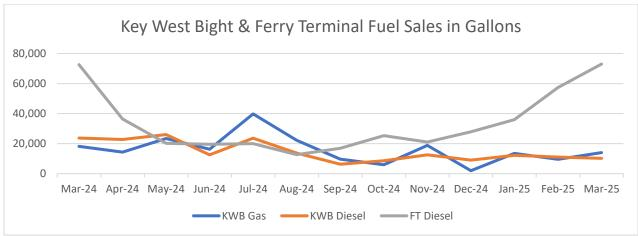




### **Key West Historic Seaport**

- \$366,062 total monthly wet slip revenue
- 13,977 gallons gas sold
- 10,170 gallons diesel sold





## Administrative/ Financial

- Completed April billing
- Completed budget entries for FY25/26
- CAM reconciliation / Key West Bight upland tenants: Back billed CAM due and adjustments made for remaining fiscal year.
- Key West Bight Commercial waiting list sent with the return deadline 5/31/2025
- Key West Bight Marina
  - o Commercial leases new-Fishmonster, slips C-Dock 2 & Seawall 2; Breezin Charters, slip
  - o Seawall 6
- City Marina at Garrison Bight
  - o Recreational lease cancelation Tyson Smith Kingfish Pier 5
  - o Recreational lease new Wheeler Wahoo Pier 15

- Commercial leases new (month to month) Garcia, slip Angelfish Pier 9; Rowe, slip Angelfish Pier 11
- Liveaboard lease transfer: Marlin 15: Whittingham to Weber, Transfer fee \$5,000.
  Sales price: \$99,000

