

Monthly Port & Marine Services Department Report

To: Albert Childress, City Manager Date: Feb 1, 2024

From: Steve McAlearney, Director

Subject: Monthly Department Update January 2024

Port

Pier B

• 21 cruise ship visits

• \$149,619 passenger fee revenue

Mallory T-Pier

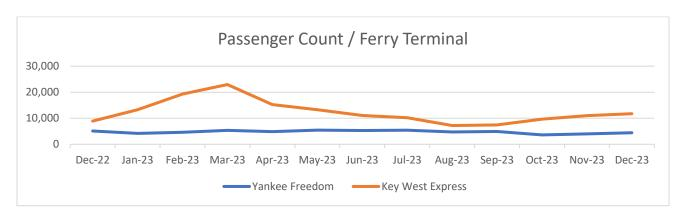
• 3 cruise ship visits

• \$11,949 passenger fee revenue



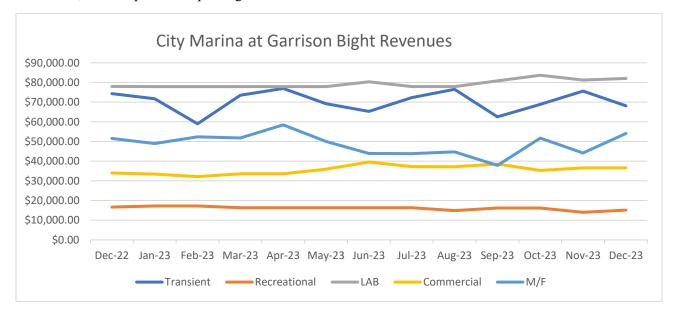
Ferry Terminal

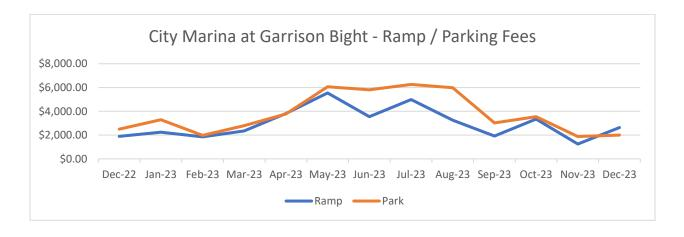
- 16,160 total ferry passengers
- \$25,282 passenger fee revenue
- 26,533 gallons diesel sold



City Marina @ Garrison Bight

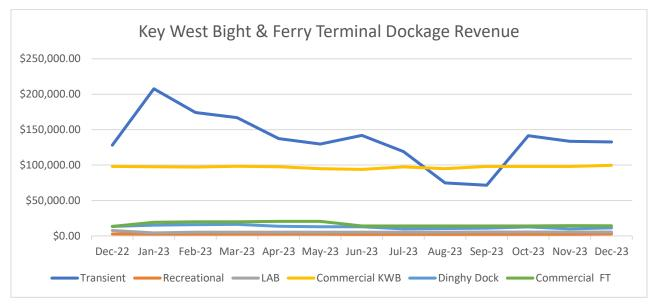
- \$119,838 transient, commercial and recreational dockage revenue
- \$82,013 liveaboard dockage revenue
- \$54,044 mooring field revenue
- \$4,632 ramp fees and parking revenue

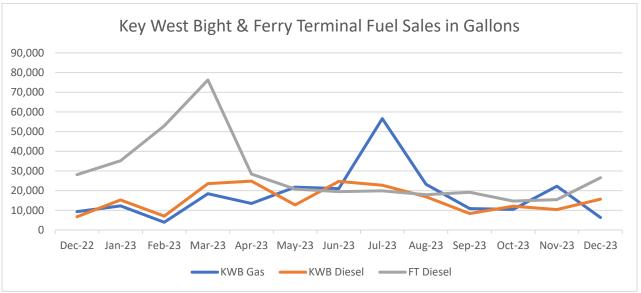




Key West Historic Seaport

- \$266,080 total monthly wet slip revenue
- 6304 gallons gas sold
- 15,696 gallons diesel sold





Administrative/ Financial

- Completed January billing 3.1 % CPI increase on account: Storage units at 631 Greene St.
 (Taylor, Sunset Watersports, Seawillow Sailing, Fury Management, Classic Harbor Line, Breakthru Beverage), Superwoofie LLC, Anderson Outdoor Advertising, Sails in Concert
- GB Live-aboard dockage transfer: Tarpon 31 Nicholson /Riley. Sales price \$110,000. Transfer fee \$5,000.
- Notifying KWB and GB tenants about opening of the new Gas and Oil recycling station.

