

Monthly Port & Marine Services Department Report

To: Albert Childress, City Manager

From: Steve McAlearney, Director

Subject: Monthly Department Update February 2024

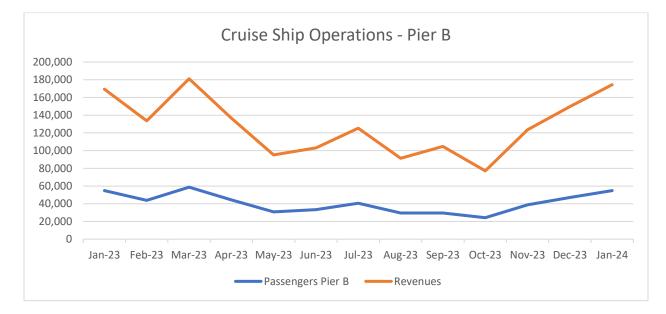
<u>Port</u>

Pier B

- 22 cruise ship visits
- \$174,433 passenger fee revenue

Mallory T-Pier

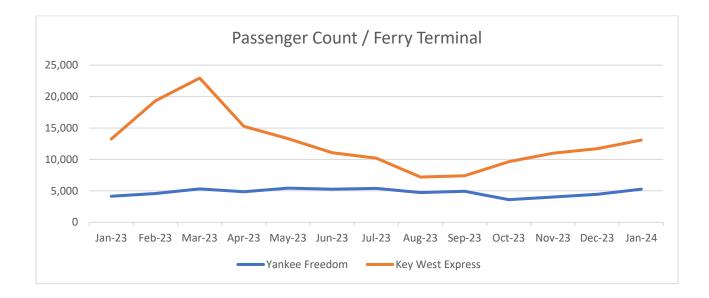
- 8 cruise ship visits
- \$17,838 passenger fee revenue



Ferry Terminal

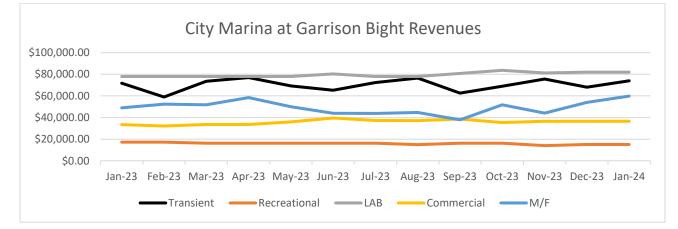
- 18,347 total ferry passengers
- \$36,925 passenger fee revenue
- 45,856 gallons diesel sold

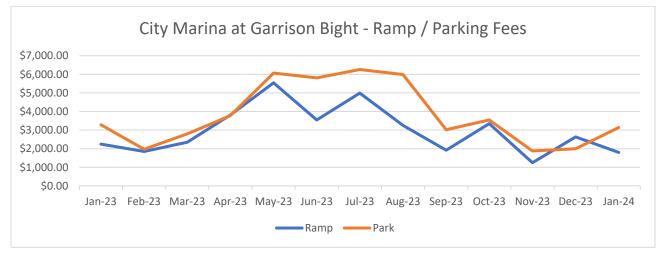
Date: March 1, 2024



City Marina @ Garrison Bight

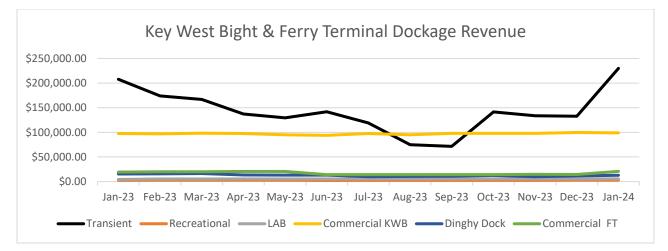
- \$125,651 transient, commercial and recreational dockage revenue
- \$81,949 liveaboard dockage revenue
- \$59,824 mooring field revenue
- \$4,938 ramp fees and parking revenue

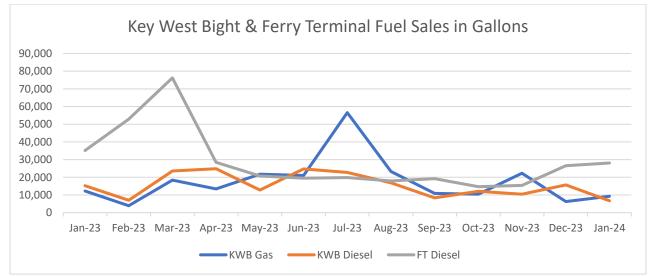




Key West Historic Seaport

- \$370,280 total monthly wet slip revenue
- 10,144 gallons gas sold
- 16,596 gallons diesel sold





Administrative/ Financial

- Complete February billing 3.4% CPI increase on account: Lost Reef Dive Shop, Yankee Freedom (Suite 202/205 @ FT)
- GB-Commercial dockage transfers: Amberjack 5, Key West Fishing LLC. Transfer Fee \$400 Amberjack 22, Conch Too Charters LLC. Transfer fee \$400
- Updating KWB Commercial dockage agreements

