EXHIBIT "A" Concrete Repair Cost Proposal Form for Fredrick Douglass Gym

BASE BID

1.	General Conditions:					
	a. General Conditions/Miscellaneous:		1	LS	LS	\$55,000.00
	b. Temporary Shoring		1	LS	LS	By Others
	(Shoring design to be by Florida Registered Engineer)					
2.	Additional Demolition and Concrete Repair:					
	a. Repair of Top of Wall Tie Beam West and East Elevations	SK-1	60	CF		36,000.00
	a. Repair of Top of Wall Tie Beam North and South Elevations	SK-2	10	CF		5,000.00
	c. Removal and Replacement of Window Sill	SK-3	20	CF		9,000.00
	w/New Rebar and 3000 psi Concrete			-		
	d. Infill of Cut Block Wall w/3000 psi Concrete	SK-9	10	CF		4,350.00
	e. Concrete Repairs at Window Header Beam (BASF S440)	SK-4,5,6	50	CF		25,000.00
	f. Concrete Repairs at Window Header Beam (BASF N425)	SK-4,5,6	10	CF		4,500.00
	g. Concrete Repairs at Mid Wall Tie Beam (BASF S440)	SK-4,5,6	20	CF		9,500.00
	h. Concrete Repairs at Mid Wall Tie Beam (BASF N425)	SK-4,5,6	10	CF		4,500.00
	i. Concrete Repairs at Columns (BASF S440)	SK-4,5,6	110	CF		<u>52,250.00</u>
3.	Miscellaneous:					
	a. Epoxy Injection of Cracking a Columns and Tie Beams	SK-7	350	LF		15,750.00
	b. Heli-Fix Anchors for Masonry Not Tied in to Wall	SK-8	50	LF		3,750.00
	c. #3 Rebar for Concrete Repairs		150	LF		1,200.00
	d. #4 Rebar for Concrete Repairs		150	LF		1,350.00
	e. #5 Rebar for Concrete Repairs		150	LF		1,500.00
	f. Rebar Splice		50	EA		3,000.00
	g. Vector XP/XPT Anodes		50	EA		2,500.00
	h. Joist Seat Repair	SK-10	5	EA		1,500.00
	TOTAL BASE BID					

TOTAL BASE BID

235,650.00

Concrete Repair Cost Proposal for Fredrick Douglass Gym - Continued

ADDITIONAL UNIT PRICES

1.	Top of wall tie beam concrete removal, surface replacement with new concrete:	preparation and	\$_	475.00	/ CF
2.	Removal and replacement of existing concrete and 3,000 psi concrete:	with new rebar	\$_	350.00	_/CF
3.	Concrete repairs using:	BASF 425	\$_	415.00	_/CF
		BASF 440	\$_	425.00	_/CF
4.	Epoxy injection at cracks:	< 1/8 inch	\$_	35.00	_/LF
		1/8 -1/4 inch	\$_	40.00	_/LF
		1/4 -3/8 inch	\$_	45.00	_/LF

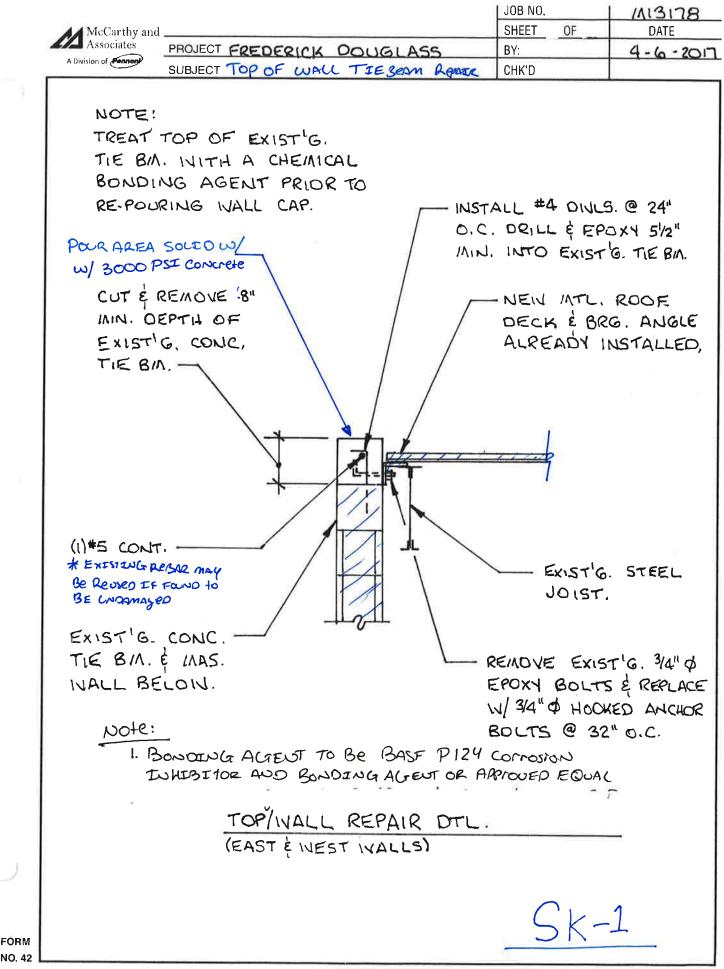
Notes:

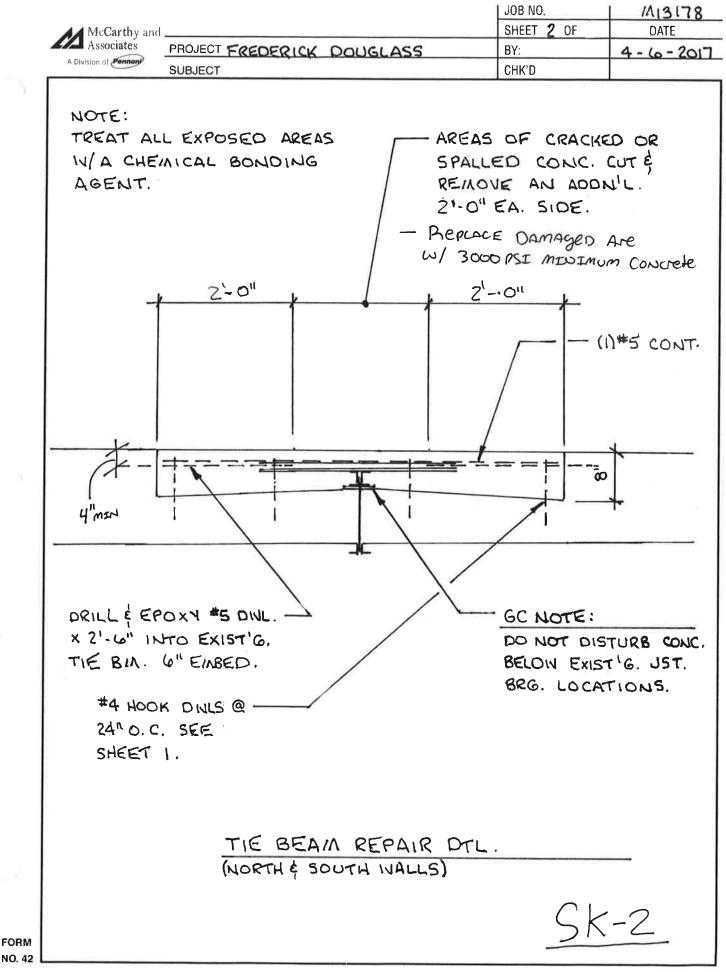
- Base Lump Sum (LS) cost on quantities provided in the above cost proposal bid form.
- Unit price pay items will require owner approval of contractor.
- If hidden conditions are identified during the construction/ repair efforts Architect shall be notified via a written RFI.
- All above estimated quantities listed in the Schedule of Values (SOV) were based on visual limited-intrusive inspections completed by McCarthy and Associates April 25-26, 2017. The inspections/survey were conducted through site access from ground level or readily accessible areas viewed from a provided onsite lift. The listed quantities shall <u>not</u> be considered an ultimate guarantee of all required repair work. The quantities required to repair actual damaged conditions will be determined after the completion of demolition by the contractor.
- Refer to the primary report from Hayes Cummings Architects PA dated July 15, 2013 for additional information regarding the existing structure identified during our previous survey of the structure.
- Due extensive overlap of the new roofing material at the top perimeter wall and roof deck, there was limited visual access to survey the entire roof perimeter. Quantities of repair at the top of wall tie beam were based on onsite discussions with the contractor and a review of isolated areas open for review during our site visit.

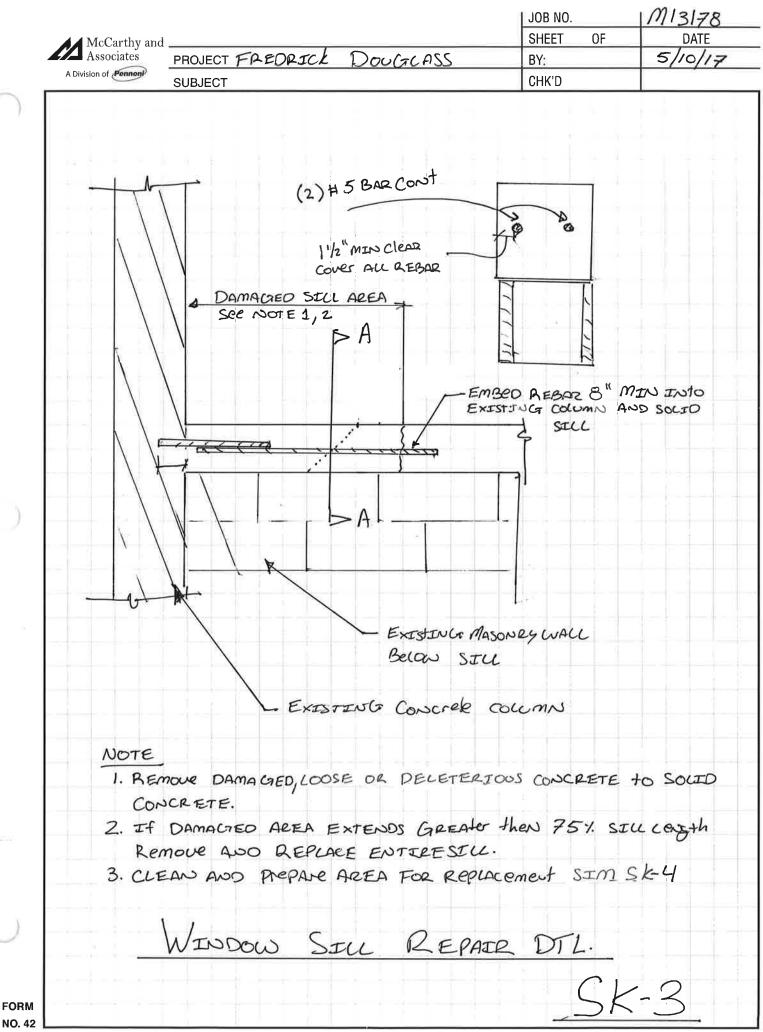
EXHIBIT "B"

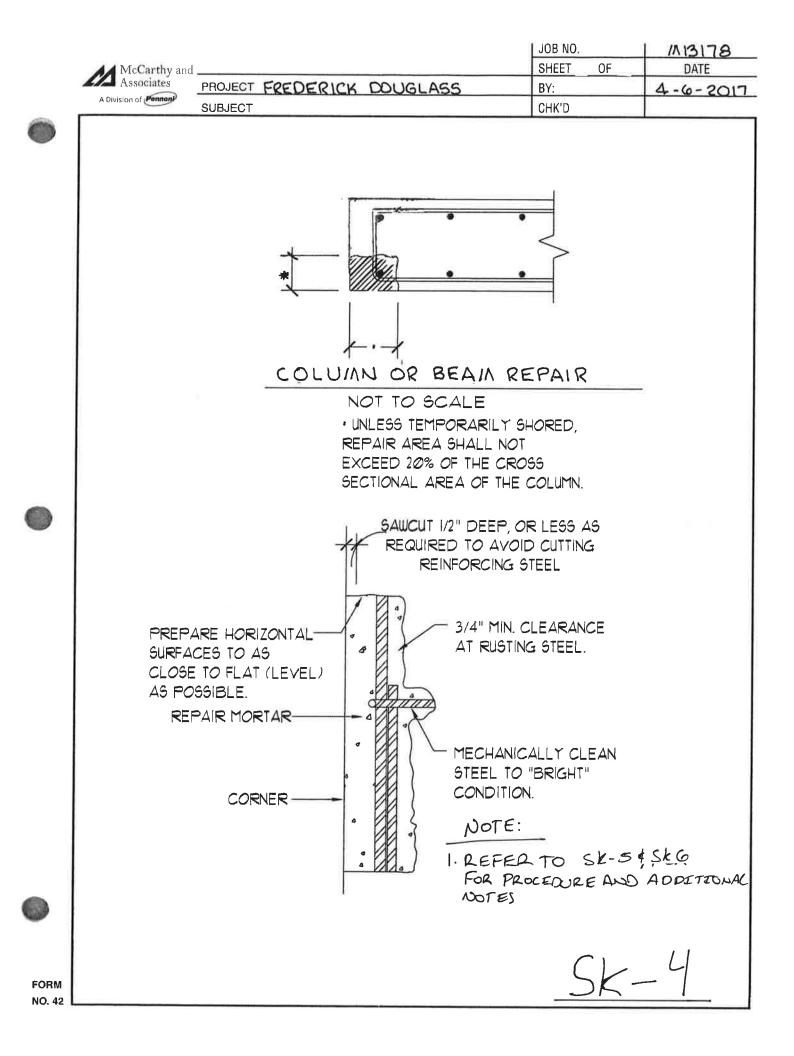
Repair Details SK 1 – 10

Frederick Douglas Gym Structural Repairs McCarthy Project No. M13178









		JOB NO.	1/13178
McCarthy and Associates		SHEET 4 OF 6	DATE
	PROJECT FREDERICK DOUGLASS	BY:	4-6-20
A Division of Ponnon	SUBJECT	CHK'D	

DEMOLITION PROCEDURE:

- I. CONTRACTOR TO READ, UNDERSTAND AND FOLLOW ALL OF THE MANUFACTURES RECOMMENDATIONS FOR THE INSTALLATION OF REPAIR MATERIALS LISTED HEREIN.
- 2. INSTALL ANY REQUIRED SHORING PRIOR TO THE START OF ANY DEMOLITION. SHORING SHALL BE DESIGNED BY A REGISTERED PROFESSIONAL ENGINEER.
- 3. CONTRACTOR TO INSPECT/ SOUND THE SUSPECTED DAMAGED CONCRETE AND REVIEW THE POTENTIAL REPAIRS LOCATIONS PRIOR TO DEMO.
- 4. PREPARE REPAIR AREA PER ICRI GUIDELINES * 310.R. SAUCUT THE PERIMETER OF THE PROPOSED REPAIR AREA TO A MINIMUM DEPTH OF %"" WITHOUT DAMAGING THE REINFORCEMENT. THE SAUCUT AREA SHOULD BE GEOMETRICALLY EQUAL, IE. SQUARE.
- 5. REMOVE ALL LOOSE AND DELETERIOUS CONCRETE MATERIAL THAT ENCOMPASSES THE DAMAGED AREA WITHIN THE CONCRETE BEAM (COLUMN).
- 6. THE CONCRETE WITHIN THE REPAIR AREA SHALL BE PREPARED TO A MINIMUM OF C SP-6 SURFACE ROUGHNESS OR GREATER THAN THE REPAIR MORTAR SPECIFICATIONS.

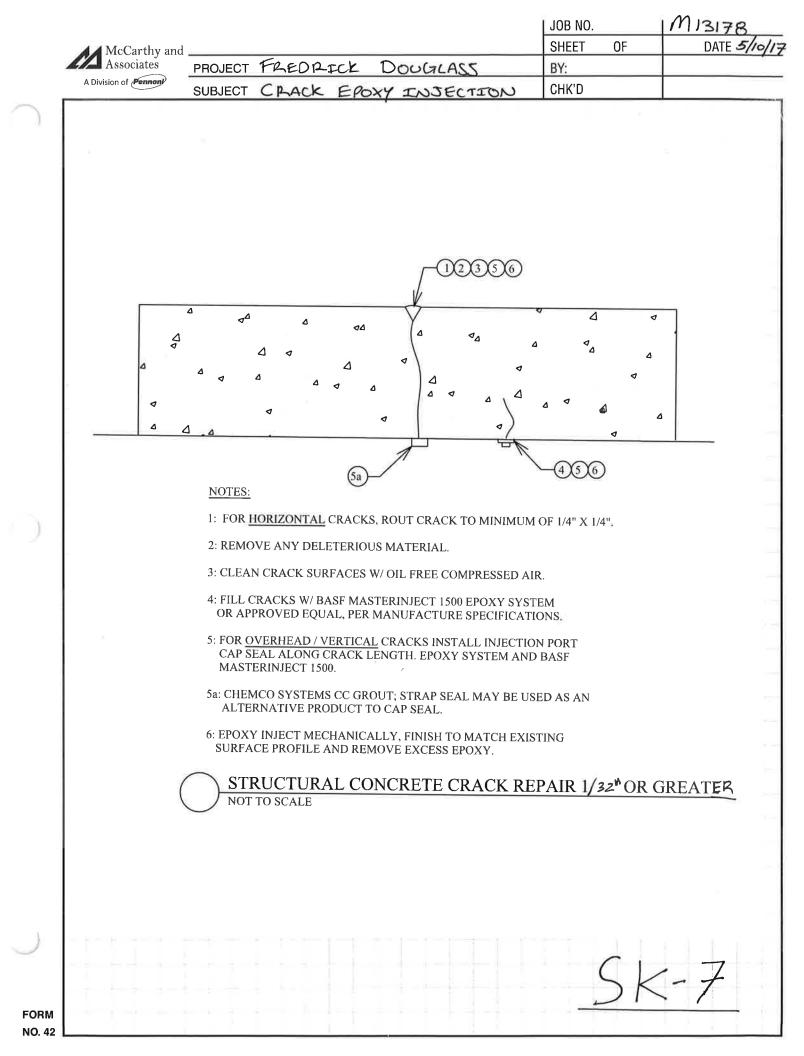
REPAIR PROCEDURE:

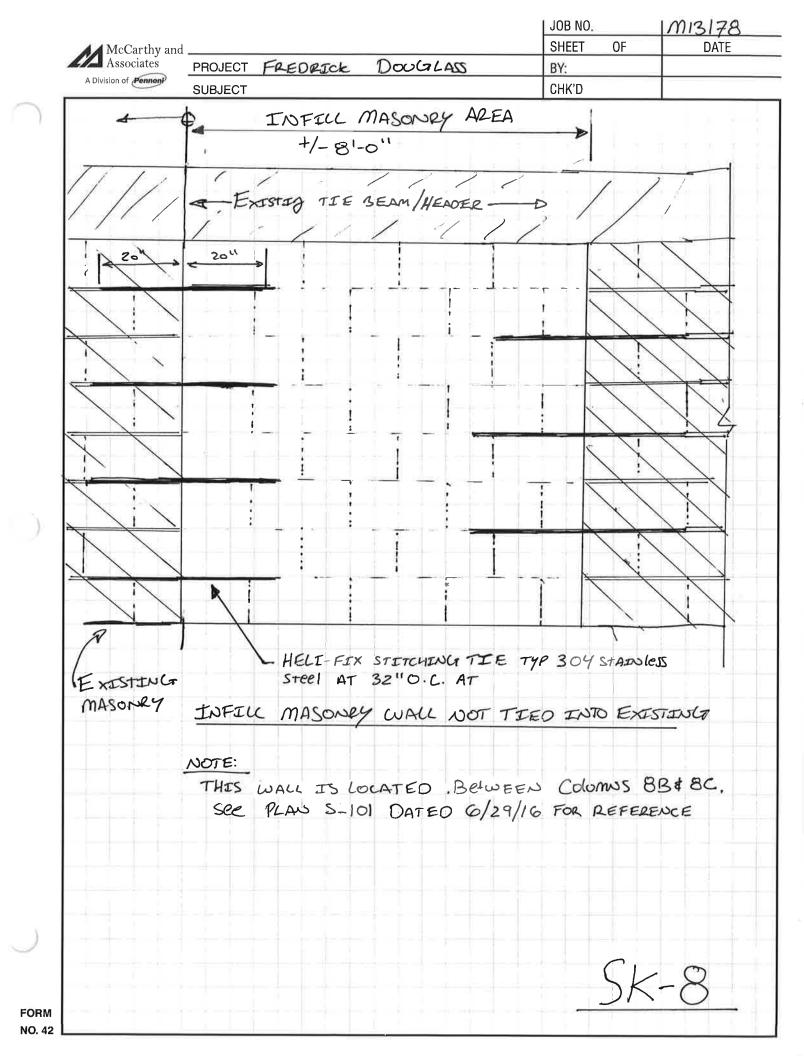
- I. IF NECESSARY, THE CONTRACTOR SHALL CHIP UNDER THE EXISTING REINFORCEMENT AND POSITIVELY HOLD DOWN THOUGH MECHANICAL MEANS TO ACHIEVE MINIMUM I-½" COVER.
- 2. PRESSURE WASH REPAIR AREA (1500PSI MINIMUM) TO REMOVE ALL DUST OR LOOGE MATERIAL AND ALLOW TO DRY, OIL FREE COMPRESSED AIR MAY BE USED TO ACCELERATE THE DRYING PROCESS.
- 3. REPAIR SURFACE SHALL BE PREPARED TO BE SATURATED SURFACE DRY (SSD) WITH NO STANDING WATER.
- 4. <u>AT MINOR LOCATIONS</u> INSTALL BASE N425 (GEL PATCH) OR APPROVED EQUAL AT REPAIR AREA PER MANUFACTURER SPECIFICATIONS. REPAIR MATERIAL SHALL BE INSTALLED IN MAXIMUM LIFTS OF 2 INCHES.
- 5. AT FULL DEPTH REPAIR LOCATIONS COAT REPAIR AREA AND ALL EXPOSED STEEL REINFORCEMENT WITH BASE P-124 CORROSION INHIBITOR AND BONDING AGENT. FORM AND POUR REPAIR AREA WITH BASE 5 440 MC POURABLE AND PUMPABLE PRE-EXTENDED SELF-CONSOLIDATING REPAIR MORTAR OR APPROVED EQUAL.
- 6. ALL REPAIR WORK SHALL BE FINISHED TO MATCH THE SURFACE LEVEL OF EXISTING CONDITIONS.

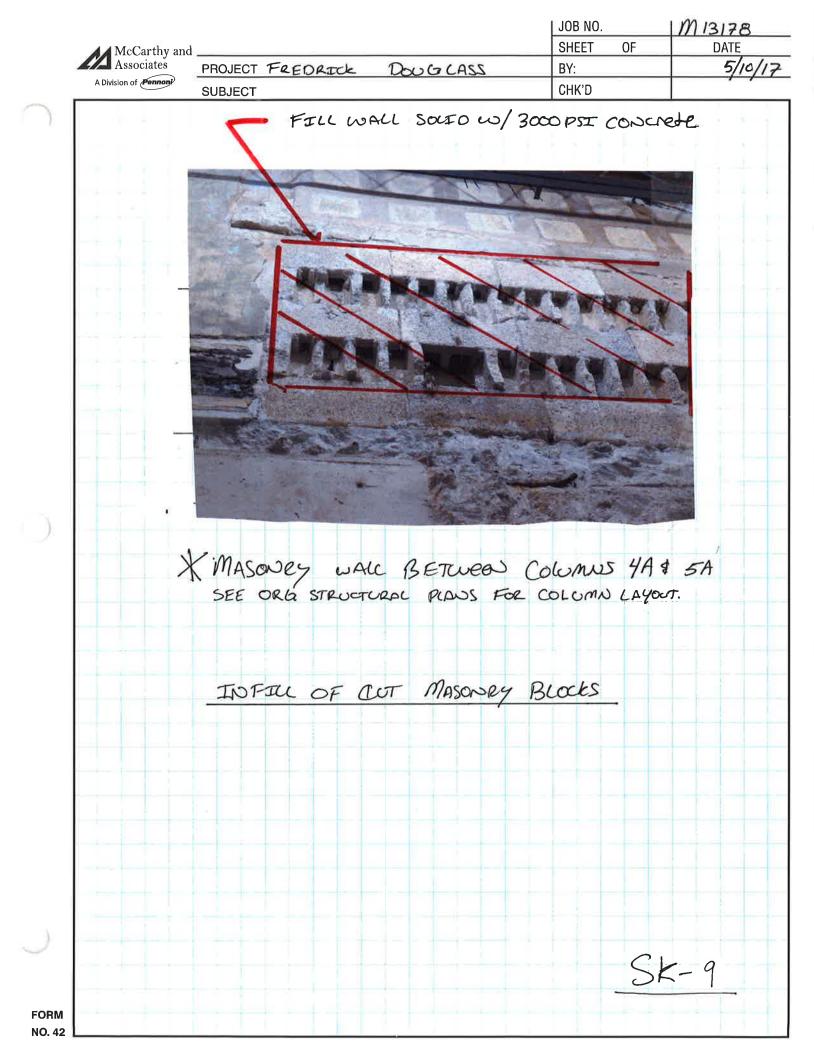
5K-5

FORM NO. 42

			JOB NO.	113178
	McCarthy and		SHEET 6 OF 6	DATE
	Associates	PROJECT FREDERICK DOUGLASS	BY:	4-6-2017
	A Division of	SUBJECT	CHK'D	
	l. 2. 3.	ONSTRUCTION NOTES: REMOVE ALL LOOSE CONCRETE FROM EXISTING BEAM OR COLUMN LEAVING A ROUGHENED CLEAN ALL EXISTING COLUMN STE RUST FREE CONDITION. APPLY BONDING AGENT/ANTI-CO COATING TO ALL SURFACES OF E STEEL. APPLY REPAIR MORTAR PER MA INSTRUCTIONS.	EEL TO A RROSION XISTING	ð
FORM NO. 42			Sk-	6







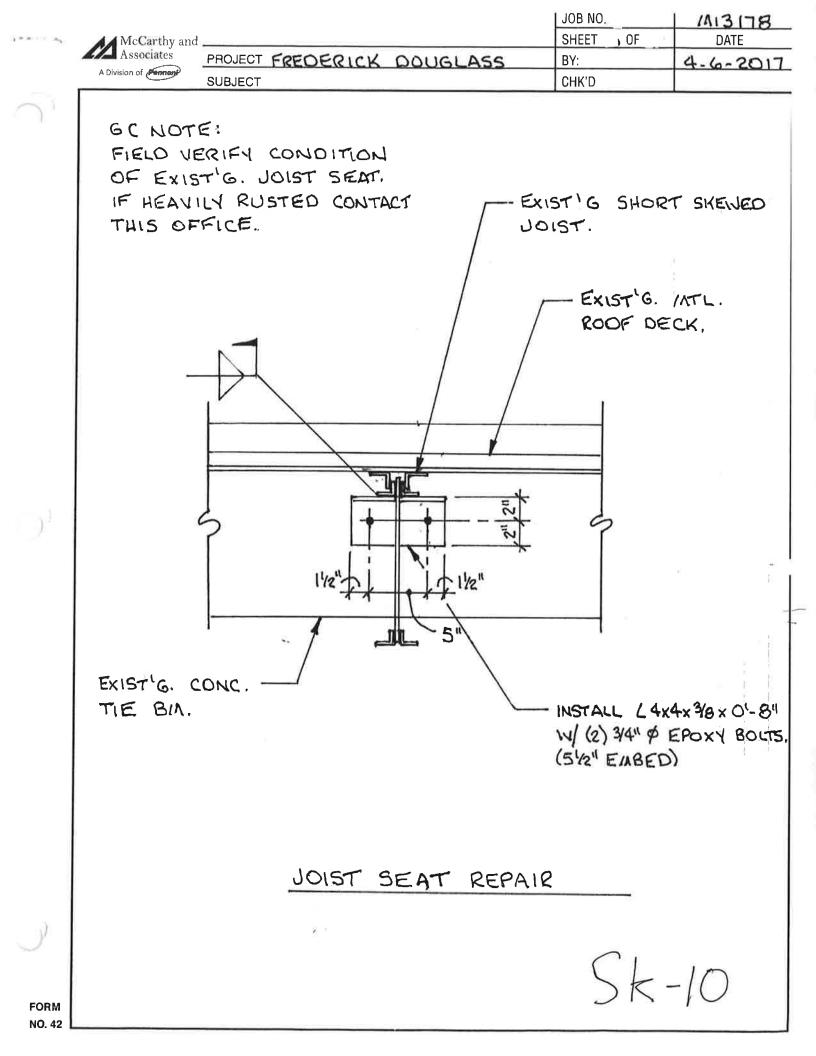
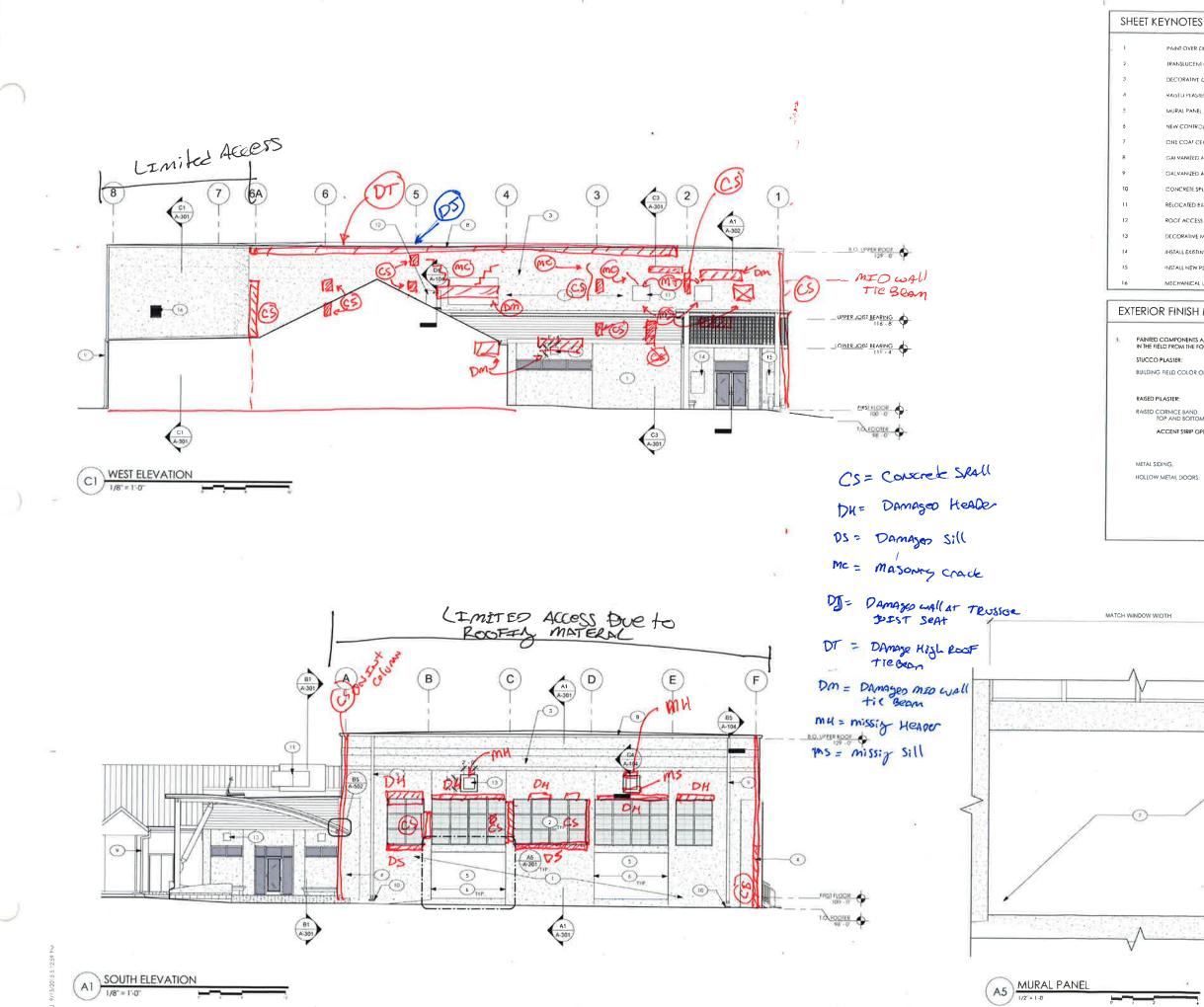


EXHIBIT "C" Field Notes from Site Visits April 26 & 27, 2017

Frederick Douglas Gym Structural Repairs McCarthy Project No. M13178

			JOB NO.	M13178
M	McCarthy and		SHEET OF	DATE
A Di	vision of Pennoni	ECT FEDRICK DouglASS	BY: VB	
~ —	SUBJ	ECT FEELD woter Schmary tas	e CHK'D	
)		DRICK DUGLAS SITE V N APRIL 26727 2017 DAMAGE LEGEND	ISTÍ	
~	MACK	DESCRETPTION	REPATE DETATL	
	CS	CONCRETE SPALL AT COLUMN OR MESCLEANOUS LOCATION INCLUDING CETLINGS	sk:9-6	
	DH	DAMAGEO WINDOW HEADER	SK: 4-6	
	DS	Damageo WIDOOW SIEL	SK-3	
	MC	Masoney Crack	-N/A	
)	D2	DAMAGED JOIST SEAT	SK-2±10	
-	DT	DAMAGED TOP OF WALL TIE BEAM	sk-1	
	Dm	DAMAGED MED WALL TIE SEAN	Sk:4-6	
	тн	Mossey leader	N/A	
	MD+ SD	MIGCIERNOUS COSMETIC DAMAGE to Stucco NOT. INCLUSED IN SURVEY	N/A	
	MI	MASONRY INFIC WALL NOT TIED IN to SURRENDENG WALL	Sk-9	
	CC	CONCRETE CRACK	SK-7	1
DRM D. 42	MH + MS	MISSING HEADER & SILL AT OPENING to 30. INFILLED	XSEE ORG PLOUS DEFAJL Z/S-302	P1/5



- PAINT OVER EXISTING STUCCO PLASTER
- IRANSLUCENT GLAZING SYSTEM
- DECORATIVE COLOF BAND SEE 84/A 202
- VAISED PLASTER
- MURAL PANEL SEE A4/A-201
- NEW CONTROL JOINT
- ONE COAT CEMENT PLASTER OVER CMU SMOOTH FINISH
- GALVANIZED ALUMINUM GUTTER
- GALVANIZED ALUMINUM DOWNSPOU
- CONCRETE SPLASH BLOCK
- RELOCATED EXISTING RTU
- ROOF ACCESS HATCH
- DECORATIVE MEDALLION SEE DETAIL 45/A-202
- INSTALL EXISTING HISTORICAL PLAQUE
- INSTALL NEW PLAQUE, SEE DETAIL A4/A-202
- MECHANICAL LOUVER

EXTERIOR FINISH MATERIALS LEGEND

PAINTED COMPONENTS ARE TO BE DETERMINED WITH 4'-0" X 4'-0" TEST SWATCHES IN THE FIELD FROM THE FOLLOWING OPTIONS;

FIELD COLOR OPTIONS:	SW6154 NACRE SW6168 MODERNE WHITE SW6161 NONCHALANT WHITE
ILASIER:	SW7052 GRAY AREA
ORNICE BAND OP AND BOTTOM BAND	\$W7562 ROMAN COLUMN
ACCENT STRIP OPTIONS:	SW6176 LIVABLE GREEN SW6177 SOFTENED GREEN SW6172 COSTAL PLAIN SW6179 ARTICHOKE
DING	CENTRIA 9962 XL SILVER GRAY
METAL DOORS:	SW7052 GRAY AREA



2210 central ove suite 100 st, petersburg, fl 33712 ph 727,321,0900 fx 727,321,0903 AA26001260 hc-orc.com

REW AROO

ondrew m. hayes, aia, leed bd+c

members of



American Institute of Architects

CONSULTANT:

CLIENT / PROJECT NAME: CITY OF KEY WEST RENOVATION TO

FREDERICK DOUGLASS **RECREATION CENTER**

111 OLIVIA STREET KEY WEST FL 33040

BID SET

Original drawing is 24 x36 | Scale accordingly if reduced

SHEET TITLE:

EXTERIOR ELEVATIONS

REVISIONS:

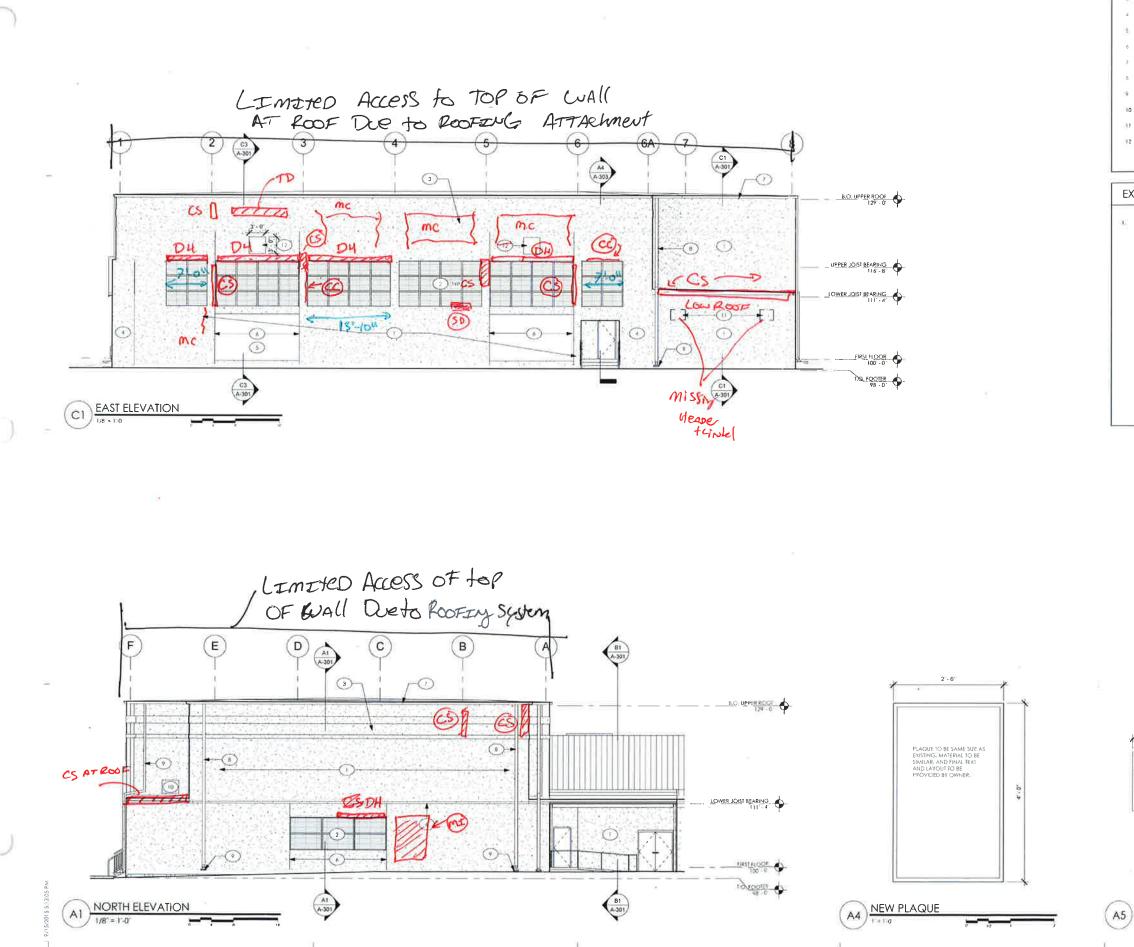
CONTRACT DOCUMENTS 00:27:16 SITE VISIT

April 26-27,2017 FEILD NOTES P2/5

PROJECT NO: 1200

DRAWING NUMB

A-201



SHEET KEYNOTES

PAINTED COMPONENTS ARE TO BE DETERMINED WITH 41-011 X 41-011 TEST SWATCHES IN THE FIELD FROM THE FOLLOWING OPTIONS; SIUCCO PLASTER:

RAISED PILASTER

METAL SIDING:

VARIES

DECORATIVE MEDALLION

	in the second state of
PAINT OVER EXISTING STUCCO PLASTER	2210 central of
IRANSLUCEN: GLAZING SYSTEM RAISED CORNICE BAND	st, petersburg ph 727.321.09 fx 727.321.09
RAISED PLASIER	AA26001260 hp-orc.com
MURAL PANEL SEE A4/A-201	
NEW CONTROL JOINT	
GALVANIZED ALUMINUM DOWNSPOUT	
CONCRETE SPLASH BLOCK	andrew m. hc © coprote 4150
RELOCATED EXISTING RTU	
REMOVE EXISTING A/C UNIT	
DECORATIVE MEDALLION, SEE DETAIL A5/A-202	
	members of

EXTERIOR FINISH MATERIALS LEGEND

BUILDING FIELD COLOR OPTIONS: SW6154 NACRE SW6168 MODERNE WHITE SW6161 NONCHALANT WHITE SW7052 GRAY AREA RAISED CORNICE BAND TOP AND BOTTOM BAND: SW7562 ROMAN COLUMN ACCENT SIRIP OPTIONS:

HOILOW METAL DOORS:

SW6176 LIVABLE GREEN SW6177 SOFTENED GREE SW6192 COSTAL PLAIN SW6179 ARTICHOKE CENTRIA 9962 XL SILVER GRAY \$W7052 GRAY AREA

MEDALLION TO BE HELICONIA IT PURE PEARL IN THE 16° 24°, AND SIZES BY PINEAPPLE GROVE, SEE EXTERIOR ELEVATION SHEETS A-20

hayes | cumming

3REW M, HA AR0016166

at ave. suite 100 irg. 1: 33712 0900 0903

ayes, aia, leed bd+c Fichlis Peservert





American Institute of Architects

CONSULTANT:

CLIENT / PROJECT NAME:

CITY OF KEY WEST RENOVATION TO

FREDERICK DOUGLASS **RECREATION CENTER**

III OLIVIA STREET KEY WEST, FL 33040

BID SET

Original drawing is 24 x36" Scale accordingly if reduced

SHEET THTLE:

EXTERIOR ELEVATIONS

REVISIONS:

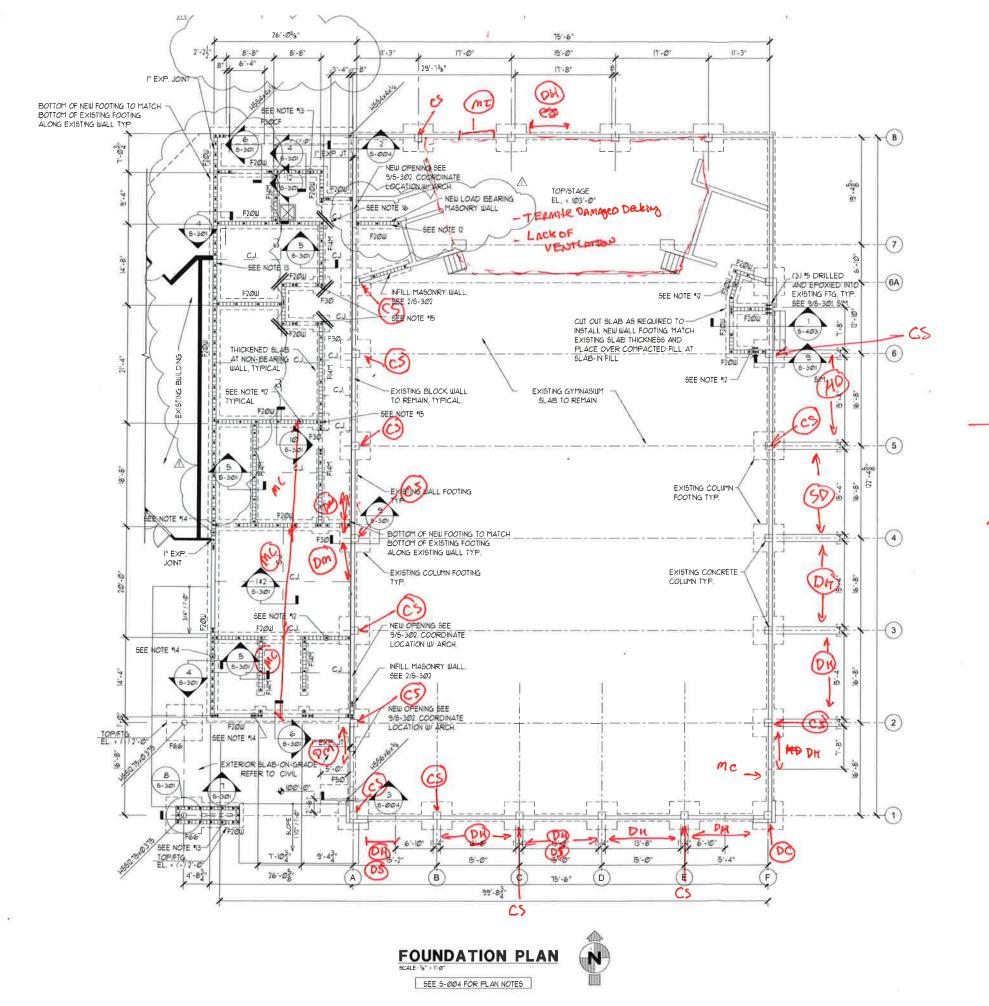
CONTRACT DOCUMENTS 06:29-16

SITE VISIT APRIL 2.6-27,2017 FEILD NOTES P3

DATE ISSUED: 03/28/201/ PROJECT NO.: 12/0001

DRAWING NUMBE A-202

SHEET; 31 OF 68



Cosnetic Damages X MD = MISCLEANOUS DAMAGE to INFILL Masonry & Stucco Damage IS Not shown For CLARITY

F00 MARK SIZE DEP FI4M 1-4* 0 F2ØW 2.0" 1'-0 F3ØCF 3'-0" 1+2* 3'-0"x3'-0" 1.0 F3Ø 1AT F50 5'-0"x5'-0" EXIS F66 6"6"X6"-6" 1*+4* *FIELD VERIFY ACTUAL LENG

> M L BAR *3 E *4 E %E •1 E

hayes | cumming architects

2210 central ave, suite 100 st, petersburg, II 33712 ph 727,321,0900 fx 727,321.0903 AA26001260 hc-arc.com

andrew m. hayes, aia, leed bd+c paul v. cumming, aia, leed bd+c ©Copylight - All Rights Reserved

members of



American Institute of Architects

CONSULTANT:

* MC = Found to Be AN ISCLAREd countions and Appears to Se REFLECTED through Stucco cracky. this Damage IS Cosmetic

TH	REINF. EA. WAY	REMARKS	DWL/A.B. EMBEDMENT
	(2) 15 CONT,	MONO FTG SEE 5/5-301	*٢
	(3) 5 CONT. 4024" TRANSV.	WALL FTG.	9"
	(4) % T4B LONG %@12" SHORT	COMBINED FOOTING	10°
é.	(3) •5 CONT		9*
CH ING	(5) 5 TOP 4 BOT		9 *
	(8) 5 TOP 1 BOT		P+15

PROVIDE 1/2" ISOLATION JOINT BETWEEN NEW FOOTING AND EXISTING FOOTING.

ASONRY REINF. AP SCHEDULE				
R SIZE	LAP LENGTH			
BAR	18*			
BAR	24"			
BAR	3Ø"			
BAR	36"			
BAR	42"			

McCarthy and Associates A DIVISION OF PENNONI ASSOCIATES, INC. 2555 Nursery Road, Suile 101 Clearwater, FL, 33764-3080 (727) 536-8772 Florida Coa 7819 Justin W, Duncan, P.E. Florida P.E. 78524 Panaci Praiael Nr. 13178 Pennoni Project No. 13178

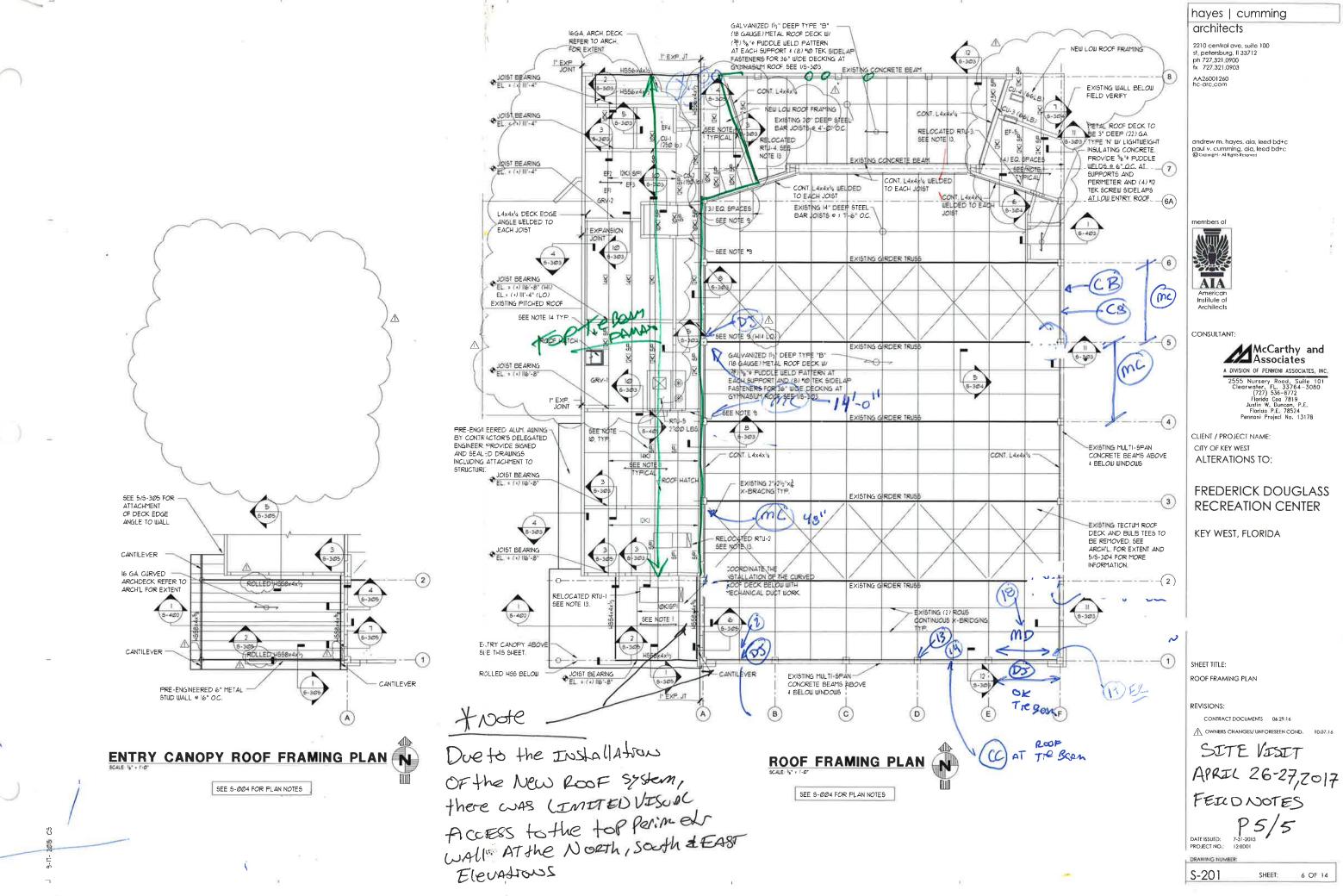
CLIENT / PROJECT NAME: CITY OF KEY WEST ALTERATIONS TO:

FREDERICK DOUGLASS **RECREATION CENTER**

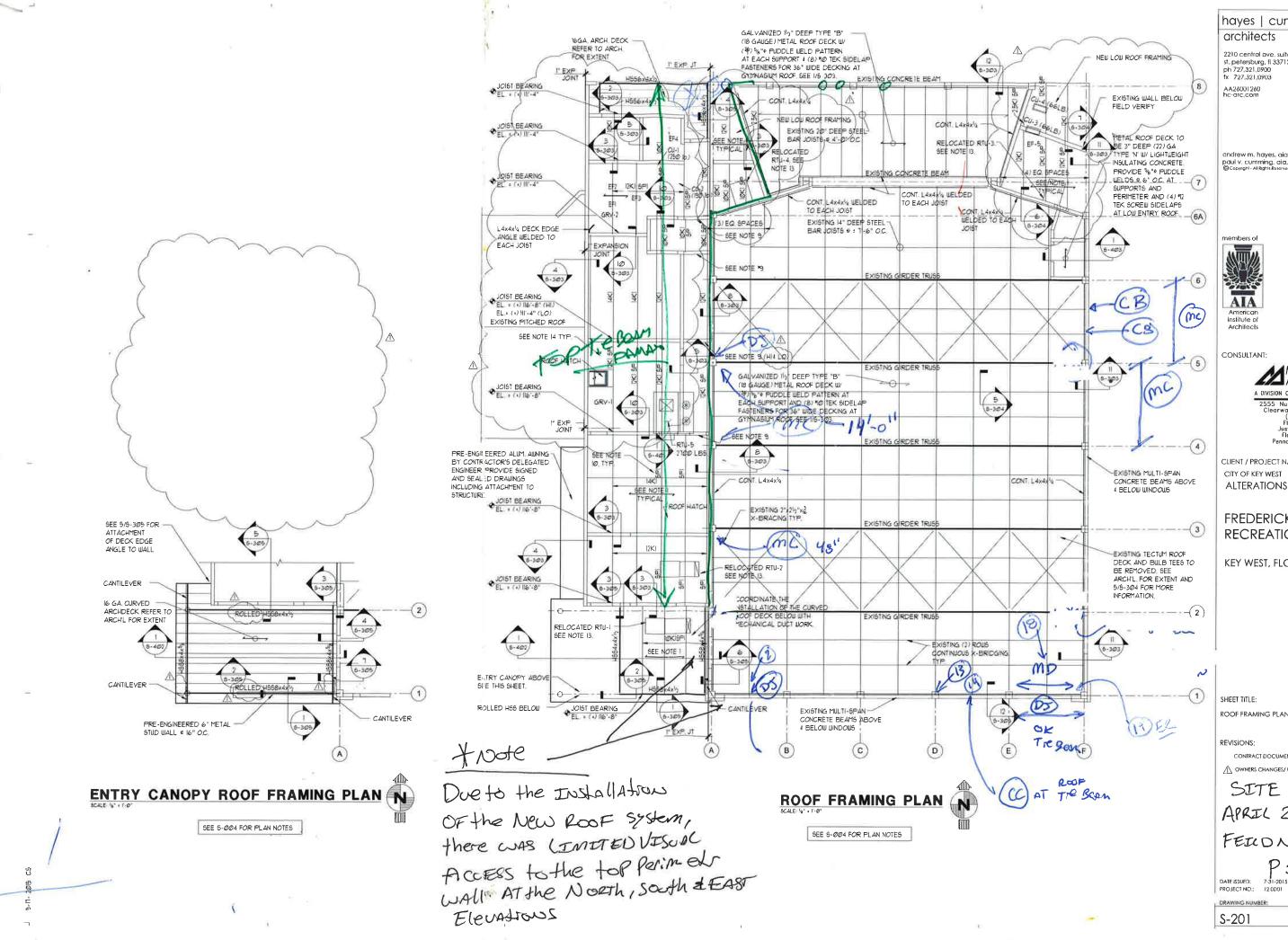
KEY WEST, FLORIDA

SHEET TITLE: FOUNDATION PLAN

REVISIONS: CONTRACT DOCUMENTS 06-29-16 WWNERS CH SITE VISIT April 26-27,2017 FEILD NOTES P4/5 DATE ISSUED: PROJECT NO : 12.000 S-101 SHEET: 5 OF 14



6 OF 14



hayes | cumming

2210 central ave, suite 100 st, petersburg, fl 33712

andrew m. haves, aid, leed bd+c paul v. cumming, aia, leed bd+c ©Copyright - Al Rights Reserved

McCarthy and Associates A DIVISION OF PENNONI ASSOCIATES, INC. 2555 Norsery Road, Suile 101 Clearwater, FL, 33764-3080 (727) 536-8772 Florida Coa 7819 Justin W. Duncan, P.E. Florida P.E. 78524 Pennoni Project No. 13178

CLIENT / PROJECT NAME: ALTERATIONS TO:

FREDERICK DOUGLASS **RECREATION CENTER**

KEY WEST, FLORIDA

ROOF FRAMING PLAN

CONTRACT DOCUMENTS 06 29 16 OWNERS CHANGES/ UNFORESEEN COND 10.07.16

SITE VISIT APRIL 26-27,2017 FERDNOTES 5

SHEET:



SCHNELL CONTRACTORS, INC.

May 31, 2017

Notes & Exclusions:

All work shall be done during normal hours. Normal hours are Monday-Friday 7am-3:30pm. Electric and water shall be provided by GC.

Schnell Contractors, Inc excludes:

Removal and disposal of hazardous materials, Signage, Temporary facilities, Interior dust protection, Permits, Temporary weather protection, Roof protection, Shoring, Scaffolding,

If you or your colleague should have any questions, please feel free to contact me at 813-877-8214 or Jcurtis@schnellcontractors.com .

Respectfully Submitted,

Jesse Curtis Estimating

> 1343 Tile Factory Lane • Louisville, KY 40213 502.969.7534 • Fax 502.968.3445 • Toll Free 800.297.0718