# City of Key West



# 2017/2018

# Property/Casualty and Workers' Compensation Renewal

# Prepared By:

Risk Management Associates, Inc., dba Public Risk Insurance Agency *A wholly owned subsidiary of Brown & Brown, Inc.* 

Michelle Martin, CIC – Vice President / Account Executive Kyle Stoekel, Account Executive 220 S. Ridgewood Avenue, Suite 210 Daytona Beach, FL 32114 (386) 239-4047

REVISED: August 23, 2017



# PUBLIC RISK INSURANCE AGENCY TABLE OF CONTENTS REVISED 8/23/2017

| Executive Summary  Market Overview   | 1  |
|--|----|
| Property & Inland Marine Loss Limit  | 2  |
| Equipment Breakdown  | 3  |
| Terrorism  | 4  |
| Flood  | 5  |
| Excess General Liability, Auto Liability & Workers Compensation  | 6  |
| Law Enforcement Liability  | 7  |
| Public Officials & Employment Practices Liability  | 8  |
| Crime & Cyber Liability  | 9  |
| Marine Vessel Physical Damage Vessel Pollution Marina Operator's Legal Liability Wharfingers Outer MOLL Excess General Liability           | 10 |
| Pollution & Storage Tank Liability   | 11 |
| AD&D   | 12 |
| Broker Recommendation/Premium Recapitulation Notes of Importance Compensation Disclosures Carrier Financial Status Guide to Best's Ratings | 13 |
| Items Required Prior to Binding Refer to Tab 13 for complete list  | 13 |
| Carrier Quotes – Provided on Flash Drive   |    |



#### **EXECUTIVE SUMMARY**

## **INSURANCE MARKET UPDATE**

Both the US and Florida market conditions remain stable due to a stabilizing economy, intense competition, increased capacity, and favorable underwriting results over the past 5 years. However, there are signs of declining profitability and desire for rate increases from reinsurers and insurers.

### **Property Insurance Market: Results**

The property market continues to remain stable to soften in 2017 due in large part to the following macro-economic factors:

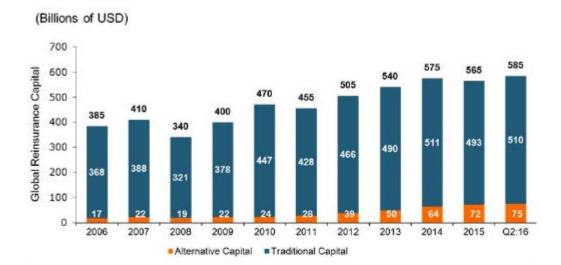
- US Cat Losses Another benign CAT loss year in the US (with no major Hurricanes during the 2015 and 2016 Atlantic Hurricane season);
  - o Hurricane Matthew: \$3.5 billion \$4.5 billion insured loss estimate
  - o Hurricane Hermine: \$400 million \$500 million insured loss estimate
- First ½ of 2017, insurers paid out nearly 40% less than in the first ½ of 2016. Flooding, thunderstorms, and tornadoes stem from unusual atmospheric conditions in the US.
- Abundant capacity and lower treaty reinsurance costs;
- Growth of Alternative/Convergence Capital which now makes up approximately 13% of the global property reinsurance capital; the risk-reward scenario remains appealing for capital providers;
- New facilities have brought more capacity to the market;
- Low interest rate environment would normally require rates to increase, however, influx of capital from alternative sources is preventing this from occurring;
- Policyholder surplus at all time high of \$688.3 billion at 9/30/16;
- Solid financial results for the P&C markets over the last 12 quarters (Based on carrier profitability and combined ratios);
  - o Note: Many 2016 results were buoyed by exchange rate gains post Brexit.
- The Commercial Insurer Combined Ratio was 100.7% through 2016. Pressure on insurers has increased to improve financial results. Trend of Combined Ratios from 2013-15: 96.4%, 97.4%, 98.3%;
- Incumbent carriers fiercely defend their profitable business. Competition not only over price but also
  over terms and conditions.

We anticipate the market to stabilize in 2017.



### PROPERTY REINSURANCE MARKET OVERVIEW

# Alternative Capital Potentially Disrupting the Bank Account



Alternative capacity has grown 263% since 2008. It has more than tripled in the past six years.

Source: Aon Benfield Analytics; Insurance Information Institute.

#### **TREATY RENEWALS (2014 – 2015)**

- Consistent Reductions at major 1/1, 4/1 and 7/1 treaty dates of between 10% and 15% for a solid 2-year period;
- Fueled by lowered than average CAT losses and oversupply of capacity (both traditional and non-traditional sources)

#### **TREATY RENEWALS (2016)**

- Reductions continued but a slower pace (high single digits);
- Treaty carriers were hoping for flat in 2016 markets but market forces would not allow

#### **TREATY RENEWAL (1/1/2017)**

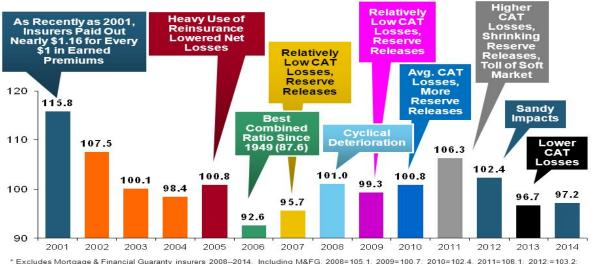
- Major CAT treaty renewals (Flat 6% down)
- Reductions are slowing



## **Exhibits illustrating strong financial position of the industry:**



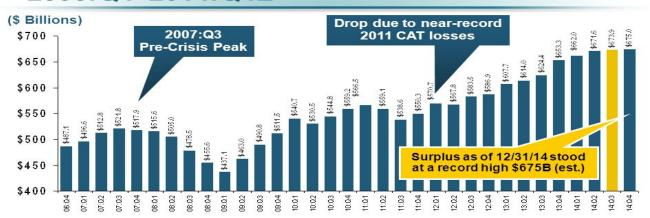




\* Excludes Mortgage & Financial Guaranty insurers 2008–2014. Including M&FG, 2008=105.1, 2009=100.7, 2010=102.4, 2011=108.1; 2012:=103.2; 2013: = 96.1; 2014: = 97.0. Sources: A.M. Best, ISO.

# Policyholder Surplus, 2006:Q4–2014:Q4E





The industry now has \$1 of surplus for every \$0.73 of NPW, close to the strongest claims-paying status in its history.

2010:Q1 data includes \$22.5B of paid-in capital from a holding company parent for one insurer's investment in a non-insurance business.

Sources: ISO, A.M. Best.

The P/C insurance industry entered 2015 in very strong financial condition.

49



#### THE AGENCY

Risk Management Associates, Inc. dba Public Risk Insurance Agency (PRIA) has established itself as one of the premier insurance services organizations for public entities in the United States. Our in-depth understanding of the unique risk exposures and operating environment of public entities allows us to tailor insurance products and services to effectively meet their needs. As the only independent insurance agency solely dedicated to the public entity market, we are uniquely qualified to meet and exceed the expectations of our clients. Our 25 years of insuring local governments has afforded us significant experience and insight into the unique challenges and constraints that our clients face. PRIA currently represents over 250 public entities in Florida.

- ➤ Only retail agency in Florida 100% committed to Florida's Public Entities.
- ➤ PRIA has served Florida governments exclusively for 25 years.
- > PRIA places over \$110 million of annual premium for our Florida public entity clients.
- ➤ PRIA currently represents more than 250 of Florida's governmental entities, including:
  - o State of Florida
  - o 22 counties
  - o 60 cities
  - o 8 public school districts
  - o 6 public universities
  - o Other special taxing districts
- 23 insurance professionals located in Daytona Beach
  - o Over 300 years of combined insurance experience
  - Committed to education and training. Our staff's professional designations include:
    - Bachelors of Science Risk Management/Insurance-Finance
    - CIC Certified Insurance Counselor
    - CISR Certified Insurance Service Representative
    - CRM Certified Risk Manager
    - CSRM Certified School Risk Manager
    - ARM Associates in Risk Management
    - RMPE Completion of Risk Management for Public Entities course
    - All staff members are encouraged to continue their pursuit of knowledge by continuing educational endeavors.
- Professional Affiliations PRIA is involved in and committed to supporting industry organizations to include:
  - o Florida Association of Counties (FAC)
  - o Florida League of Cities (FLOC)
  - o Florida City and County Managers Association (FCCMA)
  - o Public Risk Management Association (PRIMA)
  - o Florida Governmental Finance Officers Association (FGFOA)
  - Florida Educational Risk Managers Association (FERMA)
  - Florida School Board Association (FSBA)
  - o Risk Management Society (RIMS)
  - o Florida Public Human Resources Association (FPHRA)



#### THE AGENCY

PRIA is a wholly owned subsidiary of Brown & Brown, Inc. - the 6<sup>th</sup> largest independent insurance agency in the United States and 7<sup>th</sup> largest worldwide as ranked by Business Insurance Magazine. Brown & Brown brings the experience of representing hundreds of public entities nationally in addition to PRIA's focus in Florida

As a Brown & Brown company, PRIA has access to hundreds of insurance markets nationwide and in the international market. With premium volume exceeding \$2,500,000,000 Brown & Brown's volume results in a superior negotiating position and leverage with state specific, regional, national, and international insurers. The focus and experience of our team in all of these markets produces superior risk transfer options and risk control expertise for your entity.

PRIA develops customized and innovative approaches towards effectively managing your risk. Cost effective insurance products, professional service, and commitment to client's needs are our primary goals. Proof of account satisfaction is reflected by a 97% business retention rate.

To fully serve our clientele, Public Risk Insurance Agency can offer coverage for other exposures such as:

Bonds Accidental Death & Dismemberment

Fiduciary Liability Special Events
Primary and Excess Flood Airport Liability

Workers' Compensation Aboveground & Underground Petroleum Tank Liability

Environmental Liability



# MARKETING SUMMARY 2017 – 2018

#### PREFERRED GOVERNMENTAL INSURANCE TRUST

Property Quoted
CAT Auto Quoted
Inland Marine Quoted
Auto Liability Quoted
Auto Physical Damage Quoted
General Liability Quoted

Public Officials Liability/Employment

Practices

Declined to Quote – Prior Claims

Law Enforcement Liability Declined to Quote – Prior Claims

Cyber Liability Not Quoted –Included in POL/EPLI Form

Excess Work Comp Quoted

#### **EXCESS LIABILITY & WORKERS COMPENSATION**

Safety National Casualty Corporation Declined to Quote Berkley Insurance Company No Response

AIG Insurance Company

Needs additional application completed to quote AL/GL

Travelers Declined due to TPA and not enough time to quote

Brit Not Competitive- Indication of \$110,000+ for WC Buffer \$175,000

excess of \$325,000

Midlands Management Unable to quote due to PRM reinsurance treaty (NY MAGIC)

Markel Declined- Only writing Pool Risks

Colony Unable to quote due to Preferred reinsurance treaty

Old Republic Declined
Argonaut Insurance Company Declined
Chubb/ACE Declined

#### PUBLIC OFFICIALS LIABILITY / EMPLOYMENT PRACTICES LIABILITY

QBE PRU-TX Quoted – Annual Premium \$78,081 for \$100,000 SIR, \$58,490 for

\$250,000 SIR and \$44,983 for \$500,000 SIR.

Western World Declined

Chubb/ACE Quoted – Proposed

AIG Did not Submit – Zoning Exclusion

# **MARKETING SUMMARY 2017 – 2018**

#### LAW ENFORCEMENT LIABILITY

QBE PRU-TX Quoted - Proposed

AIG Quoted – Terms unfavorable compared to QBE, Defense Costs inside

liability limit – Annual Premium is \$222,705 for \$100,000 SIR

Nova Casualty Declined
Indian Harbor Declined
Arch No Response

**CRIME** 

Travelers Insurance Co. Quoted – Proposed

Great American Quoted – Not Proposed – Annual Premium is \$4,062.15

Zurich Quoted – Not Proposed – Annual Premium is \$5,068.55

**CYBER LIABILITY** 

Travelers Insurance Co. Quoted - Proposed

Chubb/ACE Quoted – Not Proposed – Options provided:

\$1,000,000 Limit, \$25,000 Deductible - \$8,721

\$2,000,000 Limit, \$25,000 Deductible - \$13,489.50

AIG Quoted – Not Proposed – Options provided:

\$1,000,000 Limit, \$25,000 Deductible - \$9,457.10 \$3,000,000 Limit, \$25,000 Deductible - \$21,953.80 \$5,000,000 Limit, \$50,000 Deductible - \$29,920.85

Beazley Not Submitted - Non- Competitive

**MARINE** 

Great American (*Incumbent*) Quoted – Proposed – Offered P&I and Crew P&I option

Atlantic Specialty/One Beacon Declined – Not Competitive **CNA** Declined - Not Competitive Liberty/LIU Declined – Not Competitive Markel Declined – Not Competitive **Travelers** Declined – Not Competitive Zurich Declined – Not Competitive Argonaut Declined - Not Competitive **Travelers** Declined - Not Competitive Starstone Declined - Not Competitive XL Declined - Not Competitive Chubb Declined - Not Competitive

# MARKETING SUMMARY 2017 – 2018

AD&D

AIG (Incumbent) Quoted - Proposed

Chubb / ACE Quoted – Not Proposed – Option provided:

2 Year Prepaid - \$10,230

Hartford Quoted – Not Proposed – Options provided:

2-Year, Annual Installment \$5,674

2-Year, Prepaid - \$10,751

3 Year, Annual Installment - \$5,674

3 Year, Prepaid - \$16,126

**PROPERTY** 

AmRisc Indication - \$10,000,000 Loss Limit - \$765,000 excluding Flood,

\$800,000 with \$2,500,000 Plus \$25,000-\$30,000 Inspection fees. Flood Sublimit. 5% Named Storm Deductible, \$100,000 AOP

Deductible

National Fire & Marine Insurance Declined

Company (Berkshire Hathaway)

FM Global Declined
Ace/Westchester Declined
Lexington Declined

Arch Quoted – See Loss Limit Program
Aspen Quoted – See Loss Limit Program

AWAC Declined
Axis Declined
Catalytic Declined
CNA Declined
Colony Declined

Endurance Quoted - See Loss Limit Program
Evanston Quoted - See Loss Limit Program

Everest Declined Ironshore Declined

Liberty Quoted – See Loss Limit Program
Lloyds Quoted – See Loss Limit Program
Maxum Indemnity Co Quoted – See Loss Limit Program
Quoted – See Loss Limit Program

RSUI Declined
Starr Declined
Swiss Re Declined
WKFC Declined

**BOILER & MACHINERY** 

Travelers Quoted – Proposed

XL Quoted – Not Proposed - \$25,000,000 Limit, \$10,000 Ded - \$8,367 CNA Quoted – Not Proposed - \$100,000,000 Limit - \$25,000 Ded- \$10,000

**FLOOD** 

Lloyds of London (Incumbent) Quoted



#### CITY OF KEY WEST

|                | Statement of Values/Schedule of Property Insurance | Data from 2016 AssetWorks appraisal DESCRIPTION   |                                  |                      |               |                |                 |               |                                  |                                  |
|----------------|--|---|----------------------------------|----------------------|---------------|----------------|-----------------|---------------|----------------------------------|----------------------------------|
| Unit<br>Number | DEPARTMENT   | OF OCCUPANCY (If Vacant, state "Vacant" If Under<br>Construction, state "Under Construction," If Historic Bidg state<br>"Historic") | ADDRESS Line 1                   | City                 | Year<br>Bullt | Square Feet    | # of<br>Stories | Flood<br>Zone | Building<br>Replacement<br>Value | Contents<br>Replacement<br>Value |
| 1              | Fire Station # 1                                   | Fire Station # 1  | 1600 N. Roosevelt Blvd.          | Key West             | 1997          | 11,315         | 1               | AE            | 2,282,900                        | 438,000                          |
| 2              | Police Station                                     | Police Station  | 1604 N. Roosevelt Blvd.          | Key West             | 2002          | 24,912         | 2               | AE            | 5,041,200                        | 1,383,100                        |
| 3              | Rah Environmental Protection Facility              | Filter Building   | Trumbo Point Annex - Fleming Key | Key West             | 1986          | 3,960          | 1               | AE            | 693,000                          | 322,000                          |
| 4              | Rah Environmental Protection Facility              | South Injection Well  | Trumbo Point Annex - Fleming Key | Key West             | 1999          | 1,500          | 1               | AE            | 251,100                          | -                                |
| 5              | Rah Environmental Protection Facility              | North Injection Well  | Trumbo Point Annex - Fleming Key | Key West             | 2008          | 1,500          | 1               | AE            | 251,100                          | -                                |
| 6              | Rah Environmental Protection Facility              | Ultraviolet Facility  | Trumbo Point Annex - Fleming Key | Key West             | 1997          | 802            | 1               | AE            | 258,300                          | 65,900                           |
| 7              | Rah Environmental Protection Facility              | Clarifier # 1   | Trumbo Point Annex - Fleming Key | Key West             | 1986          | 9,503          | 1               | AE            | 2,232,000                        | 358,200                          |
| 8              | Rah Environmental Protection Facility              | Clarifier # 2   | Trumbo Point Annex - Fleming Key | Key West             | 1986          | 9,503          | 1               | AE            | 2,232,000                        | 358,200                          |
| 9              | Rah Environmental Protection Facility              | Chlorine Contact Chamber  | Trumbo Point Annex - Fleming Key | Key West             | 1989          | 4,200          |                 | AE            | 1,269,400                        | 130,100                          |
| 10             | Rah Environmental Protection Facility              | Aeration Basin # 1  | Trumbo Point Annex - Fleming Key | Key West             | 1986          | 32,400         | 1               | AE            | 8,504,300                        | -                                |
| 11             | Rah Environmental Protection Facility              | Aeration/Anoxic Basin # 2   | Trumbo Point Annex - Fleming Key | Key West             | 1986          | 32,400         | 1               | AE            | 8,504,300                        | -                                |
| 12             | Rah Environmental Protection Facility              | Headworks And Pre Treatment Building  | Trumbo Point Annex - Fleming Key | Key West             | 1986          | 1.415          | 1               | AE            | 328,200                          | 386,600                          |
| 13             | Rah Environmental Protection Facility              | Solids Building   | Trumbo Point Annex - Fleming Key | Key West             | 1989          | 34.002         | 2               | AE            | 8.169.700                        | 6,675,100                        |
| 14             | Rah Environmental Protection Facility              | Digester # 1  | Trumbo Point Annex - Fleming Key | Key West             | 1986          | 1,963          | 1               | AE            | 488,000                          | -                                |
| 15             | Rah Environmental Protection Facility              | Digester # 2  | Trumbo Point Annex - Fleming Key | Key West             | 1986          | 1,840          | 1               | AE            | 457,300                          | -                                |
| 16             | Rah Environmental Protection Facility              | Chlorine Building   | Trumbo Point Annex - Fleming Key | Key West             | 1986          | 1,700          | 1               | AE            | 256,900                          | 93,100                           |
| 17             | Rah Environmental Protection Facility              | Operations Building   | Trumbo Point Annex - Fleming Key | Key West             | 1989          | 17,319         | 2               | AE            | 2,374,000                        | 2,675,700                        |
| 18             | Rah Environmental Protection Facility              | Emergency Generator   | Trumbo Point Annex - Fleming Key | Key West             | 1989          |                |                 | AE            | 480.600                          | 2,010,100                        |
| 19             | Rah Environmental Protection Facility              | Quonset - Storage   | Trumbo Point Annex - Fleming Key | Key West             | 2005          | 3,400          |                 | AE            | 102,250                          | 180.000                          |
| 20             | Rah Environmental Protection Facility              | Quonset - Storage   | Trumbo Point Annex - Fleming Key | Key West             | 2005          | 3,400          |                 | AE            | 102,250                          | 106,500                          |
| 21             | Public Works Complex                               | Office/Garage   | 627 Palm Avenue                  | Key West             | 1972          | 6.230          | 2               | AE            | 789.490                          | 100,000                          |
| 22             | Public Works Complex                               | Public Works Storage  | 633 Palm Avenue                  | Key West             | 1962          | 2,736          | 1               | AE            | 193,640                          | 88,000                           |
| 23             | Public Works Complex                               | Office Trailer #1   | 633 Palm Avenue                  |                      | 1996          | 720            | 1               | AE            | 57.200                           | 20,900                           |
| 24             | Public Works Complex Public Works Complex          | Office Trailer #2   | 633 Palm Avenue                  | Key West<br>Key West | 1996          | 672            | 1               | AE            | 53,300                           | 19.500                           |
|                |  |   |                                  |                      | 1996          | 2,850          | +               | AE            | ,                                | 89,200                           |
| 25             | Omi Storage & Offices                              | Omi Storage & Offices   | 691 Palm Avenue                  | Key West             | 1999          | 1,353          | 1               | AE            | 166,500<br>223,200               | 89,200                           |
| 33             | Key West Bight                                     | Flagler Station   | 901 Margaret Street              | Key West             | 1970          |                | _               | AE            |                                  |                                  |
| 34             | Key West Bight                                     | Good Day On A Happy Planet  | 907 Caroline Street              | Key West             |               | 1,980<br>1,697 | 1               |               | 165,900                          | -                                |
| 35             | Key West Bight                                     | Mac Sea Garden  | 208 Margaret Street              | Key West             | 1980          |                | 1               | AE            | 134,100                          | -                                |
| 36             | Key West Bight                                     | Local Color   | 274 Margaret Street              | Key West             | 1985          | 4,193          | 1               | AE            | 477,800                          | -                                |
| 39             | Key West Bight                                     | Waterfront Brewery  | 201 William Street               | Key West             | 1970          | 23,557         | 2               | AE            | 3,789,800                        | 66,700                           |
| 42             | Key West Bight                                     | Jimmy Buffet Studio   | 203 Elizabeth Street             | Key West             | 1980          | 1,428          | 1               | AE            | 182,200                          | -                                |
| 43             | Key West Bight                                     | Lazy Way Shops  | 205 Elizabeth Street             | Key West             | 1980          | 3,050          | 1               | AE            | 283,800                          | -                                |
| 44             | Key West Bight                                     | The Conch Republic Seafood Company  | 615 Greene Street                | Key West             | 1997          | 12,067         | 2               | AE            | 1,371,900                        | -                                |
| 45             | Key West Bight                                     | Fish Cleaning   | 201 William Street               | Key West             | 1940          | 400            | 1               | AE            | 40,200                           | -                                |
| 46             | Key West Bight                                     | Ice House/Education Center  | 615 Greene Street                | Key West             | 1940          | 3,312          | 2               | AE            | 324,300                          | -                                |
| 49             | Mallory Square                                     | Hospitality House   | 10 Old Mallory Square            | Key West             | 1900          | 1,080          | 1               | AE            | 144,500                          | -                                |
| 50             | Mallory Square                                     | Key West Players Playhouse  | 401 Front Street                 | Key West             | 1900          | 5,628          | 2               | AE            | 799,900                          | -                                |
| 51             | Mallory Square                                     | Restroom Building   | 400 Front Street                 | Key West             | 1996          | 956            | 1               | AE            | 214,700                          |                                  |
| 52             | Mallory Square                                     | Island Welcome Center   | 402 Wall Street                  | Key West             | 1960          | 3,192          | 1               | AE            | 453,200                          | -                                |
| 53             | Mallory Square                                     | Shell Warehouse   | 1 Whitehead Street               | Key West             | 1851          | 6,300          | 2               | AE            | 442,000                          | -                                |
| 54             | Mallory Square                                     | Key West Aquarium   | 1 Whitehead Street               | Key West             | 1934          | 6,300          | 1               | AE            | 249,500                          | -                                |
| 55             | Mallory Square                                     | Key West Art Center / Gallery   | 301 Front Street                 | Key West             | 1948          | 2,080          | 2               | AE            | 219,600                          | -                                |
| 56             | Mallory Square                                     | Shipwreck Museum  | 1 Whitehead Street               | Key West             | 1985          | 2,953          | 2               | AE            | 265,000                          | -                                |
| 57             | Just For Kids Art Center                           | Just For Kids Art Center  | 101 Petronia Street              | Key West             | 1960          | 3,676          | 1               | AE            | 321,700                          | -                                |
| 58             | Frederick Douglas Gym/Medical Center/Wesley House  | Frederick Douglas Gym/Medical Center/Wesley House   | 111 Olivia Street                | Key West             | 1957          | 17,881         | 1               | AE            | 2,588,500                        | 55,300                           |
| 59             | Martin Luther King Memorial Pool                   | Martin Luther King Memorial Pool  | 200 Catherine Street             | Key West             | 1958          | 6,000          | 2               | AE            | 738,000                          | 47,800                           |
| 60             | Indigenous Park                                    | Aviary Pavilion   | 1801 White Street                | Key West             | 2004          | 4,761          | 1               | AE            | 202,900                          | -                                |
| 61             | Southern Most Hockey Rink                          | Hockey Rink With Steel Pavilion   | 1793 Bertha Street               | Key West             | 2008          | 25,200         | 1               | AE            | 1,924,600                        | -                                |
| 62             | Southern Most Hockey Rink                          | Concession / Restroom   | 1793 Bertha Street               | Key West             | 2009          | 330            | 1               | AE            | 33,900                           | 5,500                            |
| 64             | Fire Station #3                                    | Fire Station #3   | 1491 Kennedy Drive               | Key West             | 1972          | 8,086          | 1               | AE            | 1,252,600                        | 152,300                          |
| 65             | A1 Boatyard (Spencers) Office                      | A1 Boatyard (Spencers) Office   | 701 Palm Avenue                  | Key West             | 1985          | 600            | 1               | AE            | 60,900                           | -                                |
| 66             | Park N Ride  | Parking Garage Office   | 300 Grinnell Street              | Key West             | 1996          | 1,035          | 1               | AE            | 195,000                          | 40,500                           |
| 67             | Park N Ride  | Parking Garage  | 300 Grinnell Street              | Key West             | 1996          | 89,799         | 3               | AE            | 4.764.800                        | -                                |
| 68             | Garrison Bight Marina                              | Dockmaster Office Trailer   | Garrison Bight Marina            | Key West             | 1975          | 684            | 1               | AE            | 46,000                           | 12.000                           |
| 69             | Garrison Bight Marina                              | Marina Shower & Restroom  | Garrison Bight Marina            | Key West             | 1975          | 728            | 1               | AE            | 95,700                           | -                                |
| 70             | Garrison Bight Marina                              | Live-A-Board Restroom/Laundry   | Garrison Bight Marina            | Key West             | 1997          | 549            | 1               | AE            | 133,400                          | -                                |
| 71             | Dingy Dock Restroom                                | Dingy Dock Restrooms  | 811 Palm Avenue                  | Key West             | 2009          | 715            | 1               | AE            | 210,800                          | 4,800                            |
| 72             | Key West Cemetery                                  | Sexton Office   | 701 Passover Lane                | Key West             | 1980          | 966            | 1               | AE            | 227,400                          | 33,500                           |
| 12             | ney must be metery                                 | OEMON ONICE   | TOTT ASSOVE LAIR                 | ively west           | 1800          | 900            | -               | ALC:          | 221,700                          | 33,000                           |

#### CITY OF KEY WEST

Statement of Values/Schedule of Property Insurance Data from 2016 AssetWorks appraisal

| Controllers      |      | statement of Values/Schedule of Property Insurance | DESCRIPTION OF OCCUPANCY (If Vacant, state "Vacant" If Under |                                       |          |       |             |      |       | Building    | Contents   |
|--|------|--|--|---------------------------------------|----------|-------|-------------|------|-------|-------------|------------|
|  | Unit |  |  |                                       |          | Vear  |             | # of | Flood |             |            |
| 174   Wickers Field Complex  |      | DEPARTMENT   |  |                                       | City     | Bullt | Square Feet |      | Zone  |             | Value      |
| Total  | 73   | Wickers Field Complex                              | Storage Building   | 1399 Kennedy Drive                    | Key West | 1990  |             | 1    |       | 26,900      | 6,300      |
|  | 74   | Wickers Field Complex                              |  | 1399 Kennedy Drive                    | Key West | 1990  | 748         | 1    |       | 147,900     |            |
|  | 75   | Wickers Field Complex                              | Men's Softball Field Concession/Pressbox                     | 1399 Kennedy Drive                    | Key West | 1990  | 1,076       | 2    | AE    | 128,200     | 11,900     |
| Wickers Field Complex  | 76   | Wickers Field Complex                              | Football Field Concession/Pressbox                           | 1399 Kennedy Drive                    | Key West | 1990  |             | 2    | AE    |             |            |
| Rosa Hernandez Schball Complex   | 77   | Wickers Field Complex                              | Admin/Storage #1 - Portable                                  | 1399 Kennedy Drive                    | Key West | 2000  | 600         | 1    |       | 42,300      |            |
| Second   Clayton Sterling Complex  | 78   | Wickers Field Complex                              | Admin/Storage #2 - Portable                                  | 1399 Kennedy Drive                    | Key West | 2000  | 528         | 1    | AE    | 37,200      |            |
| SI Tuman Waterfront  | 79   | Rosa Hernandez Softball Complex                    | Restroom/Pressbox/Concession                                 | Northside Drive And Kennedy Drive     | Key West | 1990  | 1,135       | 2    | AE    | 190,800     | 22,700     |
| 88 Spidi Waste Complex   1908   5,072   2   AE   542,300   83,100   83,800   2.3   AE   752,700   127,000  | 80   | Clayton Sterling Complex                           | Ulric "Bubber" Sweeting Pavilion                             | 900 Kennedy Drive                     | Key West | 1996  | 2,710       | 2    | AE    | 361,700     | 48,000     |
| 88 Solid Waste Complex Solar Waste Complex Solar Waste Complex Solar Platform 141 Overseas Highway Marathon 2009 . 3,860 . 2 AE 725,700 127,000 90 Solid Waste Complex Solar Waste Complex Solar Waste Complex Solar Waste Complex Solar Waste Complex Emergency Generator 141 Overseas Highway Marathon 2009 . 1, AE 25,000 3 | 81   | Truman Waterfront                                  | Storage (Old Mess Hall)                                      | Truman Waterfront                     | Key West | 1942  | 17,618      | 1    | AE    | 2,439,300   | -          |
| Solid Waste Complex   Scale/Platform   141 Overseas Highway   Marathon   2009   - 1   AE   25,000   3,000   0   0   0   0   0   0   1   AE   25,000   3,000   0   0   0   0   0   0   0   0   0  | 83   | Key West Police Department Special Ops             | Poinciana Sub-Station  | 1663 Dunlap Court                     | Key West | 1968  | 5,672       | 2    | AE    | 542,300     | 83,100     |
| Solid Waste Complex   Scale House   141 Overseas Highway   Marathon   2009   100   1   AE   25,000   3,000   | 88   | Solid Waste Complex                                | Administration/Maintenance                                   | 141 Overseas Highway                  | Marathon | 2009  | 3,660       | 2    | AE    | 725,700     | 127,000    |
| Solid Waste Complex  | 89   | Solid Waste Complex                                | Scale/Platform   | 141 Overseas Highway                  | Marathon | 2009  | -           | 1    | AE    | 82,400      | -          |
| Solid Waste Complex  | 90   | Solid Waste Complex                                | Scale House  | 141 Overseas Highway                  | Marathon | 2009  | 100         | 1    | AE    | 25,900      | 3.000      |
| 93 Solid Waste Complex Welding Bulding 141 Overseas Highway Marathon 1000 14,738 1 AE 180,808 6 46,200 95 Transst Authority Transfer Station 141 Overseas Highway Marathon 1000 14,738 1 AE 1,216,800 16,720 96 Transst Authority 1570 College Road 1570 Key West 1010 1570 College Road 1 | 91   | Solid Waste Complex                                | Emergency Generator  |                                       | Marathon | 2009  | -           | 1    | AE    | 164,000     |            |
| 93 Solid Waste Complex Welding Bulding 141 Overseas Highway Marathon 1000 14,738 1 AE 180,808 6 46,200 95 Transst Authority Transfer Station 141 Overseas Highway Marathon 1000 14,738 1 AE 1,216,800 16,720 96 Transst Authority 1570 College Road 1570 Key West 1010 1570 College Road 1 | 92   |  | · /  | ¥ /                                   | Marathon | 2009  | 130         | 1    | AE    | 32,300      | 76,700     |
| 94 Solid Waste Complex  Transfer Station  141 Overseas Highway  Marathon  200 14.738 1 AE 2,196.800 67.200  96 Transfa Authority  Transfer Station  97 Transfer Station  97 Transfer Station  98 Transfa Authority  99 Transfa Authority  90 Habana Piaza  Administration Office  3100 Flagler Avenue  100 Grinnel Street  100 Key West 1981  100 Content Street  100 Content  |      |  |  |                                       |          |       |             | 1    |       |             |            |
| 96   Transit Authority   | 94   |  |  | × /                                   |          | _     |             | 1    |       |             |            |
| 98   Transit Authority   |      |  |  | × /                                   |          |       |             | 2    |       |             |            |
| 99   Habana Pilaza   |      | ,  |  | · · · · · · · · · · · · · · · · · · · | _        | _     |             |      |       |             |            |
| 26   Key West Bight Ferry Terminal   |      |  |  |                                       |          |       |             | 1    |       |             |            |
| 27   Key West Bight  |      |  |  | •                                     | _        | _     |             | 2    | _     |             |            |
| 28   Key West Bight  |      |  |  |                                       |          |       |             |      |       |             |            |
| 29   Key West Bight  |      | · · ·  |  |                                       |          | _     |             | _    |       |             |            |
| Sey West Blight  |      |  |  |                                       |          |       |             | _    |       |             |            |
| 31   Key West Bight  |      |  |  |                                       | _        |       |             |      |       |             |            |
| 32 Key West Bight  |      |  |  |                                       |          |       |             | -    |       |             |            |
| 37 Key West Bight  |      |  |  |                                       |          |       |             | -    |       |             |            |
| See New State  |      | , ,  |  |                                       | -        |       |             |      |       |             |            |
| 40 Key West Bight Schooner Wharf Restaurant 202 William Street Key West 1955 5,616 1 VE 670,200 - 411 Key West Bight Key West Bight Key West Bight Stackle (Discovery Building) 251 Margaret Street Key West 2013 2,016 2 VE 353,800 - 4 Key West Bight Lagerheads (Gulf) 1 Simonton Street Key West 1980 252 1 VE 22,700 - 48 Mallory Square Casa Cayo Hueso 410 Wall Street Key West 1900 6,776 1 VE 906,800 - 63 Smathers Beach Restroom Smathers Beach Restroom Smathers Beach Key West 1970 633 1 VE 122,700 - 84 Easter Seal Therapy Center Easter Seal Therapy Center Easter Seal Therapy Center Key West 1970 633 1 VE 356,400 - 82 Fire Station Museum Fire Station Museum 1024 Grinnell Street Key West 1907 4,096 2 X 697,200 - 85 Bayview Park Recreation Center 1310 Virginia Street Key West 1997 3,229 1 X 591,200 14,800 86 Bayview Park Pro Shop 1310 Truman Avenue Key West 1997 416 1 X 32,300 7,700 87 Bayview Park Pressbox/Storage 1310 Truman Avenue Key West 1997 280 2 X 24,900 37 Fire Station #2 Fire Station #2 616 Simonton Street Key West 1923 37,051 2 X 15,895,900 1,622,100 10,8772,810 18,141,700   |      |  |  |                                       | _        |       |             | _    |       |             |            |
| 41   Key West Bight  |      | -  | , · ·  |                                       | _        |       |             | -    |       |             |            |
| 47     Key West Bight     Lagerheads(Gulf)     1 Simonton Street     Key West     1980     252     1     VE     22,700     -       48     Mallory Square     Casa Cayo Hueso     410 Wall Street     Key West     1900     6,776     1     VE     906,800     -       63     Smathers Beach Restroom     Smathers Beach Restroom     Smathers Beach     Key West     1970     633     1     VE     122,700     -       84     Easter Seal Therapy Center     5220 Jr. College Road     Key West     1961     2,980     1     VE     356,400     -       82     Fire Station Museum     Fire Station Museum     1024 Grinnell Street     Key West     1907     4,096     2     X     697,200     -       85     Bayview Park     Recreation Center     1310 Virginia Street     Key West     1907     4,096     2     X     591,200     14,800       86     Bayview Park     Pro Shop     1310 Truman Avenue     Key West     1997     4,096     2     X     591,200     14,800       87     Bayview Park     Pressbox/Storage     1310 Truman Avenue     Key West     1990     416     1     X     32,300     7,700       97     Fire Station #2     Fire Station #2   |      |  |  |                                       |          |       |             | 1    |       |             |            |
| 48         Mallory Square         Casa Cayo Hueso         410 Wall Street         Key West         1900         6,776         1         VE         906,800         -           63         Smathers Beach Restroom         Smathers Beach         Key West         1970         633         1         VE         122,700         -           84         Easter Seal Therapy Center         5220 Jr. College Road         Key West         1961         2,960         1         VE         356,400         -           82         Fire Station Museum         1024 Grinnell Street         Key West         1907         4,096         2         X         697,200         -           85         Bayview Park         Recreation Center         1310 Virginia Street         Key West         1907         4,096         2         X         691,200         14,800           86         Bayview Park         Pro Shop         1310 Truman Avenue         Key West         1997         3,229         1         X         591,200         14,800           87         Bayview Park         Pro Shop         1310 Truman Avenue         Key West         1990         416         1         X         32,300         7,700           97         Fire Station #2 <t< td=""><td></td><td></td><td>1 1 1</td><td>-</td><td>_</td><td></td><td></td><td>- 4</td><td></td><td></td><td></td></t<>   |      |  | 1 1 1  | -                                     | _        |       |             | - 4  |       |             |            |
| 63         Smathers Beach Restroom         Smathers Beach         Key West         1970         633         1         VE         122,700         -           84         Easter Seal Therapy Center         5220 Jr. College Road         Key West         1961         2,960         1         VE         358,400         -           82         Fire Station Museum         1024 Grinnell Street         Key West         1907         4,096         2         X         697,200         -           85         Bayview Park         Recreation Center         1310 Virginia Street         Key West         1997         3,229         1         X         591,200         14,800           86         Bayview Park         Pro Shop         1310 Truman Avenue         Key West         1997         3,229         1         X         591,200         14,800           87         Bayview Park         Pro Shop         1310 Truman Avenue         Key West         1997         3,229         1         X         591,200         14,800           97         Fire Station #2         Pressbox/Storage         1310 Truman Avenue         Key West         1997         280         2         X         24,900         3,100           98         City Hall - New   |      |  |  |                                       |          |       |             | 1    |       |             |            |
| 84         Easter Seal Therapy Center         5220 Jr. College Road         Key West         1961         2,960         1         VE         356,400         -           82         Fire Station Museum         1024 Grinnell Street         Key West         1907         4,096         2         X         697,200         -           85         Bayview Park         Recreation Center         1310 Virginia Street         Key West         1997         3,229         1         X         591,200         14,800           86         Bayview Park         Pro Shop         1310 Truman Avenue         Key West         1990         416         1         X         32,300         7,700           87         Bayview Park         Pressbox/Storage         1310 Truman Avenue         Key West         1997         280         2         X         24,900         3,100           97         Fire Station #2         616 Simonton Street         Key West         1907         2         X         4,012,140         172,200           98         City Hall - New         City Hall - New         1300 White Street         Key West         1923         37,051         2         X         15,695,900         1,622,100   |      |  | ,  |                                       |          | _     |             | 1    |       |             |            |
| 82         Fire Station Museum         Fire Station Museum         1024 Grinnell Street         Key West         1907         4,096         2         X         697,200         -           85         Bayview Park         Recreation Center         1310 Virginia Street         Key West         1997         3,229         1         X         591,200         14,800           86         Bayview Park         Pro Shop         1310 Truman Avenue         Key West         1990         416         1         X         32,300         7,700           87         Bayview Park         Pressbox/Storage         1310 Truman Avenue         Key West         1997         280         2         X         24,900         3,100           97         Fire Station #2         Fire Station #2         616 Simonton Street         Key West         2014         9,140         2         X         4,012,140         172,200           98         City Hall - New         City Hall - New         1300 White Street         Key West         1923         37,051         2         X         15,695,900         1,622,100  |      |  |  |                                       |          |       |             | 1    |       | ,           |            |
| 85         Bayview Park         Recreation Center         1310 Virginia Street         Key West         1997         3,229         1         X         591,200         14,800           86         Bayview Park         Pro Shop         1310 Truman Avenue         Key West         1990         416         1         X         32,300         7,700           87         Bayview Park         Pressbox/Storage         1310 Truman Avenue         Key West         1997         280         2         X         24,900         3,100           97         Fire Station #2         Fire Station #2         616 Simonton Street         Key West         2014         9,140         2         X         4,012,140         172,200           98         City Hall - New         1300 White Street         Key West         1923         37,051         2         X         15,895,900         1,622,100  |      | 17   | 17   | ~                                     | _        |       |             | 1    |       |             |            |
| 86     Bayview Park     Pro Shop     1310 Truman Avenue     Key West     1990     416     1     X     32,300     7,700       87     Bayview Park     Pressbox/Storage     1310 Truman Avenue     Key West     1997     280     2     X     24,900     3,100       97     Fire Station #2     Fire Station #2     616 Simonton Street     Key West     2014     9,140     2     X     4,012,140     172,200       98     City Hall - New     City Hall - New     1300 White Street     Key West     1923     37,051     2     X     15,695,900     1,622,100  |      |  |  |                                       |          |       | -1          | _    | **    |             |            |
| 87     Bayview Park     Pressbox/Storage     1310 Truman Avenue     Key West     1997     280     2     X     24,900     3,100       97     Fire Station #2     616 Simonton Street     Key West     2014     9,140     2     X     4,012,140     172,200       98     City Hall - New     1300 White Street     Key West     1923     37,051     2     X     15,695,900     1,622,100       TIV       108,772,810     18,141,700  |      | -  |  |                                       | _        | _     | -1          |      |       |             |            |
| 97         Fire Station #2         616 Simonton Street         Key West         2014         9,140         2         X         4,012,140         172,200           98         City Hall - New         City Hall - New         1300 White Street         Key West         1923         37,051         2         X         15,695,900         1,622,100           TIV           108,772,810         18,141,700   |      |  |  |                                       | _        |       |             |      | **    |             |            |
| 98 City Hall - New City Hall - New 1300 White Street Key West 1923 37,051 2 X 15,695,900 1,622,100  TIV  108,772,810 18,141,700  |      |  |  |                                       |          |       |             |      | **    |             |            |
| TIV   108,772,810 18,141,700   |      |  |  |                                       | _        | _     |             | _    | X     |             |            |
| <u>108,772,810</u> 18,141,700  | 98   | City Hall - New                                    | City Hall - New  | 1300 White Street                     | Key West | 1923  | 37,051      | 2    | X     | 15,695,900  | 1,622,100  |
| <u>108,772,810</u> 18,141,700  |      |  |  |                                       |          | -     |             |      | _     | T11/        |            |
|  |      |  |  |                                       | +        | -     |             |      |       |             | 40 444 777 |
| 126,914,510  |      |  |  |                                       |          |       |             |      | 4     |             | 18,141,/00 |
|  |      |  |  |                                       |          |       |             |      |       | 126,914,510 |            |

<u>Inland Marine</u> \$ 5,231,275.30

| Effective | Termination |        |            |   |               |            | Ψ 5,251,275.50 |  |
|-----------|-------------|--------|------------|---|---------------|------------|----------------|--|
|           |             | Item # | Department | Description                             | Serial Number | Deductible | Value          | Classification                                 |
| 10/1/2017 |             | 1      | Берагинен  | Blanket Unscheduled Inland Marine       | ochar Hamber  |            |                | Blanket Unscheduled Inland Marine - ACV        |
| 10/1/2017 |             | 2      | 70161      | Kohler 180kw Generator for FS1          |               | \$10,000   | + ,,           | Contractor's / Mobile Equipment - Agreed Value |
| 10/1/2017 |             | 3      |            | ReelMaster 3100                         |               | \$10,000   | 7              | Contractor's / Mobile Equipment - Agreed Value |
| 10/1/2017 |             | 4      |            | Case 580 Super L Backhoe                |               | \$10,000   |                | Contractor's / Mobile Equipment - Agreed Value |
|           |             | 5      | 1          |   |               |            |                |  |
| 10/1/2017 |             |        | 1          | Tornado Dual Bristle Ride-on Scrubber   |               | \$10,000   |                | Contractor's / Mobile Equipment - Agreed Value |
| 10/1/2017 |             | 6      |            | Caterpillar Backhoe Loader 450F         |               | \$10,000   |                | Contractor's / Mobile Equipment - Agreed Value |
| 10/1/2017 |             | 7      |            | 1997 Case 580 Super Loader Backhoe      |               | \$10,000   |                | Contractor's / Mobile Equipment - Agreed Value |
| 10/1/2017 |             | 8      |            | Liberty II Mobile Compressor            |               | \$10,000   |                | Contractor's / Mobile Equipment - Agreed Value |
| 10/1/2017 |             | 9      | -          | Yale Forklift Truck                     |               | \$10,000   |                | Contractor's / Mobile Equipment - Agreed Value |
| 10/1/2017 |             | 10     |            | Defibulator LP15                        |               | \$10,000   |                | Emergency Services Portable Equipment - ACV    |
| 10/1/2017 |             | 11     |            | Defibulator LP15                        |               | \$10,000   |                | Emergency Services Portable Equipment - ACV    |
| 10/1/2017 |             | 12     |            | Defibulator LP15                        |               | \$10,000   |                | Emergency Services Portable Equipment - ACV    |
| 10/1/2017 |             | 13     |            | Defibulator LP15                        |               | \$10,000   |                | Emergency Services Portable Equipment - ACV    |
| 10/1/2017 |             | 14     |            | Bobcat Loader S250 w/ Attachments       |               | \$10,000   |                | Contractor's / Mobile Equipment - Agreed Value |
| 10/1/2017 |             | 15     |            | John Deere SAE 3 Phase Diesel Generator |               | \$10,000   |                | Contractor's / Mobile Equipment - Agreed Value |
| 10/1/2017 |             | 16     |            | Vermeer BC1500 Brush Chipper            |               | \$10,000   | \$ 35,000.00   | Contractor's / Mobile Equipment - Agreed Value |
| 10/1/2017 |             | 17     |            | Trailer Rig Hot Water Pressure Washer   |               | \$10,000   |                | Contractor's / Mobile Equipment - Agreed Value |
| 10/1/2017 | 10/1/2018   | 18     | 16104      | 2017 Bobcat                             |               | \$10,000   | \$ 62,493.92   | Contractor's / Mobile Equipment - Agreed Value |
| 10/1/2017 | 10/1/2018   | 19     | 10245      | Caterpillar 430D Backhoe Tractor        |               | \$10,000   | \$ 71,620.00   | Contractor's / Mobile Equipment - Agreed Value |
| 10/1/2017 | 10/1/2018   | 20     | 80067      | (8) Standy by Generators                |               | \$10,000   | \$ 241,024.00  | Contractor's / Mobile Equipment - Agreed Value |
| 10/1/2017 | 10/1/2018   | 21     | 80069      | (4) Weir Pumps                          |               | \$10,000   | \$ 77,210.00   | Contractor's / Mobile Equipment - Agreed Value |
| 10/1/2017 | 10/1/2018   | 22     | 140128     | Caterpillar Backhoe Model 450           |               | \$10,000   | \$ 138,980.00  | Contractor's / Mobile Equipment - Agreed Value |
| 10/1/2017 | 10/1/2018   | 23     | 880562     | Case Front End Loader                   |               | \$10,000   | \$ 46,080.00   | Contractor's / Mobile Equipment - Agreed Value |
| 10/1/2017 | 10/1/2018   | 24     | 130032     | Custom Trailer / Trash Pump Dewatering  |               | \$10,000   | \$ 50,508.64   | Contractor's / Mobile Equipment - Agreed Value |
| 10/1/2017 | 10/1/2018   | 25     |            | 2001 Case Frontend Loader               |               | \$10,000   | \$ 124,847.00  | Contractor's / Mobile Equipment - Agreed Value |
| 10/1/2017 | 10/1/2018   | 26     | 110058     | Caterpillar 938H Wheel Loader           |               | \$10,000   |                | Contractor's / Mobile Equipment - Agreed Value |
| 10/1/2017 |             | 27     |            | Boom Lift 450 AJ KWB                    |               | \$10,000   |                | Contractor's / Mobile Equipment - Agreed Value |
| 10/1/2017 |             | 28     |            | 2016 Yale Fork Lift GLP050              |               | \$10,000   |                | Contractor's / Mobile Equipment - Agreed Value |
| 10/1/2017 |             |        |            | 42 Cale Pay Stations                    |               | \$10,000   |                | Other Inland Marine - Agreed Value             |
| 10/1/2017 |             | 30     |            | Rented, Borrowed & Leased Blanket       |               | Ţ -,- u    |                | Rented, Borrowed, Leased Equipment - ACV       |

|               | Key Losses - US Windstorm and Surge Analysis (USD) |            |           |           |                        |            |  |  |
|---------------|--|------------|-----------|-----------|------------------------|------------|--|--|
|               | Ground l   | Jp Loss    | Deductik  | ole Loss  | Loss Gross Loss        |            |  |  |
| Return Period | GU OEP   | GU AEP     | CL OEP    | CL AEP    | GR OEP                 | GR AEP     |  |  |
| 10,000        | 83,922,238   | 84,754,536 | 5,718,662 | 6,271,717 | 78,510,750             | 79,061,258 |  |  |
| 5,000         | 74,781,645   | 75,420,202 | 5,377,977 | 5,865,430 | 69,414,785             | 69,922,500 |  |  |
| 1,000         | 49,495,724   | 49,947,863 | 5,376,855 | 5,377,152 | 44,546,983             | 44,934,916 |  |  |
| 500           | 33,834,938   | 34,310,964 | 4,108,280 | 4,492,854 | 30,11 <del>3,649</del> | 30,468,712 |  |  |
| 250           | 21,478,623   | 21,871,993 | 2,987,224 | 3,150,657 | 18,770,041             | 19,075,193 |  |  |
| 100           | 11,474,685   | 11,708,176 | 2,185,147 | 2,193,857 | 9,604,538              | 9,743,164  |  |  |
| 50            | 6,269,345  | 6,398,314  | 1,574,242 | 1,648,793 | 4,786,55 i             | 4,851,719  |  |  |
| 25            | 2,448,169  | 2,501,192  | 955,694   | 999,268   | 1,339,410              | 1,351,208  |  |  |
| 10            | 205,038  | 210,591    | 205,272   | 210,410   | 0                      | 0          |  |  |
| 5             | 3,695  | 4,294      | 3,708     | 3,808     | 0                      | 0          |  |  |
| AAL           | 482,665  | 482,665    | 119,696   | 119,696   | 362,969                | 362,969    |  |  |
| SD            | 3,206,361  | 3,206,361  | 456,264   | 456,264   | 2,845,152              | 2,845,152  |  |  |
| CV            | 7  | 7          | 4         | 4         | 8                      | 8          |  |  |

City of Key West Proposed Property Program 10/1/2017-2018

| \$15,000,000 XS \$10,000,000 Per (                      | Occurrence  |                  |  |  |  |  |
|---|---|------------------|--|--|--|--|
| All Risk excluding flood and quake, incl                | All Risk excluding flood and quake, including storm surge |                  |  |  |  |  |
| \$250,000   |   |                  |  |  |  |  |
| \$250,000   |   |                  |  |  |  |  |
| Aspen Specialty Insurance Company (23.33%) Non-Admitted | \$3,500,000   | \$56,000         |  |  |  |  |
| Lloyds of London (15%)                                  | \$2,250,000   | \$40,000         |  |  |  |  |
| Non-Admitted  | <b>#2</b> 000 000   | <b>\$54,000</b>  |  |  |  |  |
| Hiscox (20%)<br>Non-Admitted                            | \$3,000,000   | \$54,000         |  |  |  |  |
| Evanston Insurance Company (25%)                        | \$3,750,000   | \$60,000         |  |  |  |  |
| Non-Admitted  |   | ,,               |  |  |  |  |
| LIU (16.67%)  | \$2,500,000   | \$40,000         |  |  |  |  |
| Non-Admitted  |   |                  |  |  |  |  |
| \$5,000,000 X\$ \$5,000,000 Per O                       | ccurrence   |                  |  |  |  |  |
| 45,000,000 N3 45,000,000 1 01 0                         | Courtone  |                  |  |  |  |  |
| All Risk including flood, quake and                     | l storm surge   |                  |  |  |  |  |
| \$151,000   |   |                  |  |  |  |  |
| Maxum Indemnity Company (100%)<br>Non-Admitted          | Limit<br>5,000,000  | \$151,000        |  |  |  |  |
| \$5,000,000 Per Occurren                                | ice   |                  |  |  |  |  |
| All risk including flood, quake and                     |   |                  |  |  |  |  |
| \$415,000   | · ·   |                  |  |  |  |  |
|   |   |                  |  |  |  |  |
| Arch Specialty Insurance Company (50%) Non-Admitted     | Limit   | \$200,000        |  |  |  |  |
| Endurance American Specialty Insurance Company (50%)    | 2,500,000<br>Limit  | \$215,000        |  |  |  |  |
| Non-Admitted  | 2,500,000   | <b>\$213,000</b> |  |  |  |  |
|   | ,   |                  |  |  |  |  |
| DE  | EDUCTIBLES  |                  |  |  |  |  |
|   | quote for details   |                  |  |  |  |  |

2017-2018 126,914,510

TIV (applicable per attached): Total Premium 830,117 0.654 Rate

Earthquake Limit

Flood Limit

Indications are not bindable.

Premiums above do not include any applicable surplus lines taxes, fees, policy fees, inspection fees, etc. or TRIA/Terrorism

The coverage and terms being offered may not be the same or as broad as requested in your application.

This document shall not be construed to Effect or Bind coverage in any way without the expressed authority of the Carrier(s).



<u>Term</u>: October 1, 2017 to October 1, 2018

| Company Name:                                | A.M. Best<br>Rating | Participation                    |
|--|---------------------|----------------------------------|
| Primary - \$5,000,000                        |                     |                                  |
| Arch Specialty Insurance Company             | A+ XV               | \$2,500,000 part of \$5,000,000  |
| Endurance American Specialty Ins. Co.        | A+ XV               | \$2,500,000 part of \$5,000,000  |
| \$5,000,000 Excess of \$5,000,000            |                     |                                  |
| Maxum Indemnity Company                      | A+ XV               | \$2,500,000 part of \$5,000,000  |
| Lloyds of London                             | A XV                | \$2,500,000 part of \$5,000,000  |
| \$15,000,000 Excess of \$10,000,000 (if elec | ted) – Excludii     | ng Flood and Earthquake          |
| Aspen Specialty Insurance Company            | A XV                | \$3,500,000 part of \$15,000,000 |
| Lloyds of London (Syndicate 3624)            | A XV                | \$3,000,000 part of \$15,000,000 |
| Evanston Insurance Company                   | A XV                | \$3,750,000 part of \$15,000,000 |
| Liberty Surplus Insurance Company            | A XV                | \$2,500,000 part of \$15,000,000 |
| Lloyds of London                             | A XV                | \$2,250,000 part of \$15,000,000 |

<u>Property Covered:</u> Real Property, Business Personal Property

<u>Valuation</u>: Replacement Cost – Building & Contents

Actual Cash Value - Inland Marine

Perils Insured: "All Risks" of Direct Physical Loss or Damage including Flood & Earthquake

Total Insurable Values: \$126,914,510 – Building & Contents as per schedule on file with Companies

\$4,731,275 – Inland Marine as per schedule on file with Companies

Coinsurance: NIL

<u>Deductible</u>: \$10,000 per Occurrence as respects All Other Perils

\$25,000 per Occurrence as respects Earth Movement

\$100,000 any one Occurrence Flood, except for property situated in a FEMA Special Flood Hazard Area (SFHA), which will be excess of NFIP, whether purchased or not (Maximum limits available from NFIP is \$500,000 for

building and \$500,000 for contents, up to \$1,000,000 per structure)

5% per unit as respects Named Storm, subject to a minimum \$100,000 per

Occurrence

24 Hour waiting period for Service Interruption, Ingress/Egress/Civil Military

Authority



| <b>Sublimits:</b> |  |
|-------------------|--|
| \$10,000,000      | Flood per Occurrence and Annual Aggregate, except:   |
| \$10,000,000      | Flood in SFHA per Occurrence and Annual Aggregate  |
| \$10,000,000      | Earth Movement per Occurrence and Annual Aggregate   |
| \$5,000,000       | Accounts Receivable  |
| \$50,000          | Additional Required Property Management Fees   |
| \$50,000          | Arson or Theft Reward  |
| \$10,000,000      | Building Ordinance (B & C Combined)  |
| Not Included      | Contingent Building Coverage per location  |
| Not Included      | Contingent Business Interruption / Contingent Extra Expense  |
| \$1,000,000       | Course of Construction, and/or During Erection, Renovation, Alterations, Additions, Assembly, and/or Installation, including ensuing Business Income, Extra Expense and Rental Value/Rental Income |
| Not Included      | Cyber Coverage per Occurrence and Annual Aggregate   |
| \$5,000,000 or    |  |
| 25%, whichever is | Debris Removal   |
| greater           |  |
| \$100,000         | Decontamination or Clean-up Expense per Occurrence and Annual Aggregate  |
| \$1,000,000       | Emergency Vacating Expenses  |
| \$100,000         | Fine Arts  |
| Not Included      | Green Coverage   |
| Not Included      | Interruption by Civil Authority Response to Communicable Disease   |
| \$1,000,000       | Land Improvements  |
| \$1,000,000       | Leasehold Improvements & Betterments   |
| \$250,000         | Locks and Keys   |
| \$1,000,000       | Miscellaneous Unnamed Locations per Location   |
| \$2,500,000       | Mold, Mildew, or Fungus per Occurrence and Annual Aggregate  |
| \$1,000,000       | Newly Acquired Locations per Occurrence, per Location subject to 120 Days  |
| \$1,000,000       | Personal Property of Residents/Patients, subject to \$25,000 any one Resident/Patient  |
| \$250,000         | Real Estate Tax Increase Assessment  |
| \$2,500,000       | Service Interruption subject to 24 Hour Waiting Period   |
| \$250,000         | Soft Costs   |
| \$1,000,000       | Tenants Relocation Expense   |
| \$250,000         | Transit  |
| \$100,000         | Unscheduled Landscape, subject to a Maximum \$25,000 per item  |
| \$5,000,000       | Valuable Papers  |
| \$50,000          | Animals for Law Enforcement Use  |
| Not Included      | Business Interruption  |
| \$50,000          | Extra Expense  |

Sublimits are part of and do not increase the total Limit of Liability. Sublimited Limits of Liability represent the same percentages as the Limit of Liability.

# **Company Conditions (Include but not limited to):**

### **Arch Specialty Insurance Company**

#### Subject to:

- Receipt of favorable 5-Year loss runs
- Signed and Dated Terrorism Disclosure Notice (if rejected)
- Conduct loss control survey and submit, for compliance, all recommendations deemed appropriate.

#### Other Terms and Conditions:

- This quotation does not contemplate coverage under the Terrorism Risk Insurance Act of 2002. We can include coverage as required by TRIA for an additional premium of \$11,250.
- Canada is excluded from Coverage Territory
- Arch Pollution / Contamination Wording replaces Manuscript Form
- Arch Date Recognition Exclusion Wording
- Under Transit, Arch excludes Airborne shipments except by regularly scheduled air or freight carrier.
- No Coverage for Business Income/Rental Income
- Coverage for Equipment (\$4,731,275) is included at Actual Cash Value
- Cancellation 30 days, except 10 days for Non-Payment of Premium
- 35% Minimum Earned Premium, except 80% if in effect during June 1 and November 30 of any year.

| Form Number         | Form Title  |
|---------------------|---|
| 06 EXP0001 10 08 16 | Florida Commercial Property Declarations (ASIC)                             |
| 00 ML0012 00 01 03  | Schedule of Forms and Endorsements  |
| 06 ML0002 00 12 14  | Signature Page (Arch Specialty)   |
| 00 EXP0075 00 11 14 | Minimum Earned Premium Clause – Dollar                                      |
| 00 EXP0009 00 11 14 | Minimum Earned Premium Clause – Percentage                                  |
| 00 EXP0091 00 11 03 | Common Policy Conditions  |
| 00 ML0003 00 04 12  | Service of Suit   |
| 06 CP0002 00 03 08  | Claims Handling Procedures (Arch Specialty Ins. Co.)                        |
| 00 EXP0125 00 06 06 | Total Terrorism Exclusion   |
| 00 EXP0127 00 06 06 | Exclusion of Terrorism Involving Nuclear, Biological, or Chemical Terrorism |
| 00 MLT0031 00 01 15 | Terrorism Coverage Disclosure Notice  |
| 00 ML0065 00 06 07  | US Treasury Department's Office of Foreign Assets Control ("OFAC")          |
| 00 EXP0078 00 01 16 | Occurrence Limit of Liability Endorsements (Item 2.b. Removed)              |
| 00 EXP0003 00 08 14 | Exclusion and Limited Additional Coverage for Fungus                        |
| 00 EXP0004 00 08 15 | Electronic Data Loss or Damage – Exclusion                                  |
| 00 EXP0189 00 02 15 | Asbestos Material Removal Limitation  |
| 00 EXP0192 00 03 15 | Exclusion of Loss due to Virus or Bacteria                                  |
| 00 EXP0083 00 08 14 | Participation Clause  |
| 00 EXP0134 00 06 14 | Amendatory Endorsement  |
| 00 PRP0042 00 06 15 | Pollution and Contamination Exclusion Endorsement                           |
| Manuscript          | Broker Manuscript Policy Form   |

This proposal is intended to give a brief overview. Higher limits may be available. Please refer to coverage forms for complete details regarding definition of terms, exclusions and limitations.

Page | **17** 

# **Company Conditions (Include but not limited to):**

## **Endurance American Specialty Insurance Company**

#### Subject to:

- 25% Minimum Earned Premium, subject to the Hurricane Season Minimum Earned Premium Endorsement
- Signed Terrorism Disclosure Form
- Canada will be removed from the Territory wording
- Loss of Attraction Wording Exclusion
- The following sublimits are excluded: Cyber Coverage, Contingent Building Coverage, Contingent BI/EE, Green Coverage, Interruption by Civil Authority response to Communicable Disease, Animals for Law Enforcement Use, Business Interruption

| Form Number     | Form Title  |
|-----------------|---|
| SN 9048 0914 FL | SN - Florida  |
| ECP 0001 0416   | Property Declarations   |
| ECP 0101 0508   | Forms and Endorsements Schedule   |
| MANUSCRIPT      | Manuscript Form (Subject to review and approval of policy wording)      |
| ECP 1324A 1016  | Occurrence Limit of Liability Endorsement (Item 2.b deleted)            |
| ECP 1331 1016   | Definition of Occurrence Endorsement                                    |
| ECP 0515 0416   | Equipment Breakdown Exclusion   |
| ECP 0638 1216   | Flood Coverage Amendatory   |
| ECP 0501 0115   | Absolute Pollution Exclusion  |
| ECP 0502 0115   | Asbestos Exclusion  |
| ECP 0505 0606   | Absolute Mold Exclusion   |
| ECP 0516 0416   | Exclusion for Certain Computer Related Losses                           |
| ECP 0507 0606   | War and Military Action, Terrorism, and Nuclear, Biological or Chemical |
| ECT 0307 0000   | Exclusion   |
| ECP 0518 0916   | Zika Virus Exclusion  |
| ECP 1321 0316   | Minimum Earned Premium Clause   |
| ECP 1323 0215   | Hurricane Season Minimum Earned Premium Endorsement                     |
| ECP 1301 0616   | Loss Adjustment Endorsement   |
| IL 1204 0115    | Cap on Losses from Certified Acts of Terrorism                          |
| IL 1214 0115    | Disclosure Pursuant to the Terrorism Risk Insurance Act                 |
| ECP 1302 0214   | Notice of Loss  |
| ECP 1307 0316   | Service of Suit Endorsement   |
| PN 0001 0712    | Office of Foreign Assets Control ("OFAC")                               |
| IL 1008 0114    | Signature Page  |



# **Company Conditions (Include but not limited to):**

# **Maxum Indemnity Company & Lloyds of London**

#### Subject to:

- 25% Minimum Earned Premium unless coverage includes wind for locations within 100 miles of the Gulf or Atlantic sea coast in which case Maxum's Coastal Wind Earned Premium Endorsement applies.
- Standard Cancellation period is 60 days written request for the company except 10 days for non-payment of premium.
- In addition to selected forms and endorsements listed below, additional forms and endorsements can be added at time of issuance in accordance with the terms and conditions of the coverage(s) bound.
- This quote is valid for 30 days or until the effective date of coverage, whichever comes first.
- This quote is presented as stated above and may not necessarily meet the requirements specified in the application.

| Earn Namhar         | Forms Title  |
|---------------------|--|
| Form Number         | Form Title   |
| MANUSCRIPT          | Broker Manuscript Form   |
| E792 (4/1/2009)     | Asbestos Endorsement   |
| E793 (4/1/2009)     | Biological or Chemical Materials Exclusion                       |
| E794 (4/1/2009)     | Pollution and Removal Endorsement                                |
| CP0092 (4/1/2009)   | Commercial Property Conditions                                   |
| E840 (3/1/2010)     | Mortgagee Interest and Obligations Endorsement                   |
| E849 (3/1/2010)     | Forms and Endorsements Schedule                                  |
| E1137 (10/1/2013)   | Paid Loss Earned Premium Endorsement                             |
| E1259 (4/1/2015)    | Nuclear, Biological, Chemical or Radioactive Materials Exclusion |
| E857 (4/1/2015)     | Occurrence Definition Endorsement (With Hour Clauses)            |
| E1293 (12/1/2015)   | Participation Page   |
| LSW1135B (6/1/2003) | Lloyds Privacy Policy Statement                                  |
| NMA464              | War and Civil War Exclusion Clause                               |
| SOS (10/1/2014)     | Lloyds of London Amendatory Service of Suit Clause               |
| LMA3100 (9/1/2010)  | Sanction Limitation and Exclusion Clause                         |
| NMA1331 (10/1/2004) | Cancellation Clause  |
| E797 (12/1/2015)    | Microorganism Exclusion  |
| E1308 (12/1/2015)   | Electronic Data Endorsement D                                    |
| E795 (12/1/2016)    | Service of Suit  |
| E1233 (1/1/2015)    | Exclusion - Terrorism  |



# **Company Conditions (Include but not limited to):**

## **Aspen Specialty Insurance Company**

#### Subject to:

- All amendments, updates, and/or changes to the Statement of Values on File with us are subject to underwriting approval and pricing adjustments in line with the exposure.
- Any mandatory state forms will apply.
- Aspen will follow form of the primary as provided by the broker.
- 35% Minimum Earned Premium will apply, except fully earned in Florida for those locations insured within the period of June 1<sup>st</sup> through November 30<sup>th</sup>.
- 60 days Notice of Cancellation, except 10 days for Non Payment.

| Form Number      | Form Title   |
|------------------|--|
| SNFL0314         | Florida Surplus Lines Notice                                 |
| ASPPR011DEC 0511 | Common Policy Declarations                                   |
| ASPCO098 0213    | Signature Page   |
| ASPPR006 0404    | Schedule of Applicable Forms                                 |
| ASPPR067DEC 0511 | Commercial Property Coverage Part Declarations               |
| ASPPR074 1010    | Excess Physical Damage Schedule Endorsement                  |
| ASPPR055 0806    | Property – Excess Liability Coverage Form                    |
| ASPCO1128 0616   | Disclosure Pursuant to Terrorism Risk Insurance Act          |
| IL0952 0115      | Cap on Losses from Certified Acts of Terrorism               |
| ASPCO002 0715    | General Service of Suit Notice                               |
| ASPCO021 0616    | OFAC Endorsement   |
| ASPCO023 1016    | NBCR Terrorism Exclusion                                     |
| ASPPR005 0404    | Earned Premium Endorsement                                   |
| ASPPR010 0504    | Priority of Payments Endorsement                             |
| ASPPR035 0205    | General Pre-Existing Damage Exclusion Endorsement            |
| ASPPR068 0217    | Occurrence Limit of Liability Endorsement (item 2.b deleted) |
| ASPPR072 0807    | Minimum Earned Premium Clause                                |
| ASPPR081 0907    | Seepage and/or Pollution and/or Contamination Exclusion      |
| ASPPR086 0312    | Loss Adjustment Endorsement                                  |
| ASPPR089 0907    | Exclusion and Limited Additional Coverage for Fungus         |
| ASPPR111 0108    | Excess Clause Endorsement                                    |
| ASPPR138 0112    | Common Policy Conditions                                     |
| ASPPR166 1016    | Waiver Provisions Endorsement                                |
| CP0090 0788      | Commercial Property Conditions                               |
| IL0255 0316      | Florida Changes – Cancellation and Nonrenewal                |
| IL0935 0702      | Exclusion of Certain Computer-Related Losses                 |
| NMA2915 0101     | Electronic Data Endorsement                                  |
| ASPPR100 0916    | Policyholder's Guide to Reporting a Property Claim           |
| CP 1270          | Joint or Disputed Loss Agreement                             |

## **Company Conditions (Include but not limited to):**

## Lloyds of London (Syndicate 3624)

#### Subject to:

- 35% Minimum Earned Premium will apply.
- Underwriters reserve their right to alter or amend this quote in the event any of the information submitted by you changes between the date of your application and the date of our issuance of any binder or policy.
- Terrorism Coverage is available at your option. You must choose to accept or reject coverage. If you:
  - O Accept coverage you must advise us at binding and add the premium shown on the attached Disclosure Notice to other premiums stated herein and remit to the Underwriters within 30 days.
  - o Reject coverage, you must sign the attached Disclosure Notice and return it to the Underwriters immediately. If you reject coverage, All Terrorism coverage will be excluded.
- This quote will be valid until 10/1/2017, subject to updated loss runs prior to binding.
- 90 Days Notice of Cancellation, except 10 days for non-payment of premium.
- Any new locations will be underwritten and rated in accordance with our guidelines at the time we are requested to add them.
- The Policy does not apply to the extent any trade or economic sanctions, or other laws or regulations
  prohibit Underwriters from providing insurance, including, but not limited to, the payment of any
  claims.

| Form Number | Form Title                                       |
|-------------|--|
| NMA 2918    | War and Terrorism Exclusion Endorsement          |
| NMA 2962    | Biological or Chemical Materials Exclusion       |
| LMA 5018    | Microorganism Exclusion (Absolute)               |
| NMA 2915    | Electronic Data Endorsement B                    |
| LMA 5019    | Asbestos Endorsement                             |
| LMA 5060    | Values Limitation Clause                         |
| LMA 5130    | Application of Sublimits Endorsement             |
| NMA 1998    | Service of Suit Clause (USA)                     |
| LMA 5021    | Applicable Law (USA)                             |
|             | Economic and Trade Sanctions Policyholder Notice |



## **Company Conditions (Include but not limited to):**

## **Evanston Insurance Company**

#### Subject to:

- 35% Minimum Earned Premium will apply.
- 30 Day Notice of Cancellation unless subject to compliance with State requirements. 10 Day Notice of Cancellation for Non-Payment of Premium.
- Excludes all foreign locations and exposures.
- This quote is subject to disclosure of any claims or occurrences which may affect this policy which the applicant shall become aware of subsequent to the application date and prior to the inception date of coverage for this quote.
- This quote is conditional upon favorable financials, inspection report(s) and compliance with recommendations, if requested.

| Form Number     | Form Title   |
|-----------------|--|
| MJIL 1000 08 10 | Policy Jacket  |
| MPIL 1007 03 14 | Privacy Notice   |
| MPIL 1074 07 14 | Notice to Policyholders Claim Reporting                    |
| MDIL 1001 08 11 | Forms Schedule   |
| MEIL 1211 06 10 | Minimum Earned Premium Amendment Endorsement               |
| MDCP 1005 09 14 | Commercial Property Policy Declarations                    |
| MDCP 1009 09 14 | Excess Property Supplemental Declarations                  |
| MNSCRPT FRM     | Manuscript Form  |
| MECP 1213 02 15 | Occurrence Limit of Liability – Excess – Item 2.b deleted  |
| MECP 1215 09 14 | Additional Property Exclusions and Conditions              |
| MECP 1245 01 15 | Cap on Losses from Certified Acts of Terrorism             |
| MECP 1308 09 14 | Exclusion – Virus, Harmful Code or Similar Instruction     |
| MECP 1315 09 14 | Exclusion – Asbestos                                       |
| MECP 1316 09 14 | Exclusion – Equipment Breakdown                            |
| MECP 1317 09 14 | Exclusion – Biological, Radiological or Chemical Materials |
| MECP 1322 09 14 | Exclusion – Pollution                                      |
| MECP 1326 09 14 | Exclusion – Organic Pathogens                              |



# **Company Conditions (Include but not limited to):**

## **Liberty Surplus Insurance Company**

#### Subject to:

- 35% Minimum Earned Premium will apply.
- Signed Terrorism Coverage Election Form.
- Receipt of Five years of acceptable hard copy loss runs.
- 30 days Notice of Cancellation, except 10 days for Nonpayment of Premium.

| Form Number      | Form Title   |
|------------------|--|
|                  | Policy Jacket  |
| LSI-CPD001-0813  | Commercial Property Policy Declarations                                  |
| LSI-CPE007-1210  | Forms and Endorsements Schedule  |
| LSI-CPP-001-1113 | Commercial Property Conditions   |
| MANUSCRIPT       | Manuscript Form  |
| LSI-CPE001-1210  | Asbestos Exclusion   |
| LSI-CPE002-1210  | Electronic Data Limited Coverage Endorsement                             |
| LSI-CPE010-0111  | Exclusion of Pathogenic or Poisonous Biological or Chemical Materials    |
|                  | Notification of Claims   |
| LSI-CPE003-1210  | Fungus, Wet Rot, Dry Rot and Bacteria Limited Coverage Endorsement       |
| LSI-CPE012-0911  | Minimum Earned Premium (Insureds with Coastal Property) 80%              |
| LSI-CPE008-0111  | Nuclear Reaction or Nuclear Radiation or Radioactive Contamination Excl. |
| LSI-CPE004-0513  | Occurrence Limit of Liability Endorsement                                |
| LSI-CPE005-1210  | Permission for Excess Insurance  |
| LSI-CPE006-1210  | Pollutant Exclusions   |
| OFAC 08/09       | US Economic and Trade Sanctions Clause                                   |
| SC-9-FL (05/16)  | Service of Suit Clause   |
| LSI-CPE028-0813  | Occurrence Limit of Liability 1B Amendatory Endorsement                  |
| TRIA-N0004-0315  | Disclosure – Terrorism Risk Insurance Act                                |



# **EQUIPMENT BREAKDOWN**

Term: October 1, 2017 to October 1, 2018

Company: Travelers Property Casualty Company of America

Rated A++ XV by A.M. Best

Building & Contents Value: \$126,914,510

| Coverage  | Limit                   |
|---|-------------------------|
| Total Limit per Breakdown   | \$50,000,000            |
| 1 Property Damage   | Included in Total Limit |
| 2 Coverage Extensions and Limitations                             |                         |
| a Business Income Coverage Extension (BI):                        | Not Covered             |
| Business Income "Period of Restoration" extension:                | N/A Days                |
| b Extra Expense Coverage Extension (EE):                          | \$100,000               |
| Extra Expense "Period of Restoration" extension:                  | 30 days                 |
| c Spoilage Damage Coverage Extension – Including Utility          |                         |
| Interruption – Spoilage (SD):                                     | \$100,000               |
| Utility Interruption – Spoilage coverage applies only if the      |                         |
| interruption lasts at least (waiting period):                     | 24 Hours                |
| d Utility Interruption – Time Element Coverage Extension (UI-TE): | \$250,000               |
| Utility Interruption – Time Element coverage applies only if      |                         |
| the interruption lasts at least (waiting period):                 | 24 Hours                |
| e Civil Authority Coverage Extension:                             | 100 Miles / 3 weeks     |
| f "Dependent Property" Coverage Extension:                        | N/A                     |
| "Dependent Property" Locations:                                   | N/A                     |
| g "Electronic Data" or "Media" Coverage Extension:                | \$250,000               |
| h Error in Description Coverage Extension                         | Included in Total Limit |
| i Expediting Expense Coverage Extension:                          | \$250,000               |
| j "Fungus", Wet Rot and Dry Rot Coverage Extension                |                         |
| (1) Property Damage:  | \$15,000                |
| (2) Business Income or Extra Expense                              | 30 days                 |
| k Hazardous Substance Limitation                                  | \$250,000               |
| l Newly Acquired Locations Coverage Extension:                    | \$1,000,000             |
| Number of Days of Coverage:                                       | 90 days                 |
| m Ordinance or Law (Including Demolition and Increased Cost of    | \$250,000               |
| Construction) Coverage Extension                                  | \$230,000               |
| n Refrigerant Contamination Limitation:                           | \$100,000               |
| o Water Damage Limitation   | \$250,000               |



# **EQUIPMENT BREAKDOWN**

| Deductibles                                  |                     |
|--|---------------------|
| Combined Deductible                          | Not Applicable      |
| Property Damage (PD):                        | \$5,000             |
| Business Income (BI):                        | N/A                 |
| Extra Expense (EE):                          | \$5,000             |
| Spoilage Damage (SD):                        | Included in PD Ded. |
| Utility Interruption – Time Element (UI-TE): | 24 Hours            |
| Dependent Properties:                        | Not Applicable      |
| Refrigerant Contamination:                   | Included in PD      |

| Additional Coverage Extensions / Restrictions/ Conditions (include but are not limited to) |   |  |  |  |  |  |  |
|--|---|--|--|--|--|--|--|
| Number of Days for Notice of Cancellation  | 60 Days, except 10 days for non-<br>payment of premium, subject to<br>state regulations |  |  |  |  |  |  |
| Business Income Coinsurance  | Not Applicable  |  |  |  |  |  |  |
| Diagnostic Equipment   | Covered   |  |  |  |  |  |  |
| Green Coverage Enhancements EB T3 76   | Included  |  |  |  |  |  |  |
| <ul> <li>Property Damage – Percentage Factor:</li> </ul>                                   | 5%  |  |  |  |  |  |  |
| <ul> <li>Property Damage – Additional Costs Limit of Insurance</li> </ul>                  | \$25,000  |  |  |  |  |  |  |
| Business Income/Extra Expense – Additional Number of Days                                  | 30 Days   |  |  |  |  |  |  |
| Joint Loss Agreement   | Included  |  |  |  |  |  |  |
| New Generation Valuation   | Included  |  |  |  |  |  |  |
| Ordinary Payroll   | Not Applicable  |  |  |  |  |  |  |
| Production Machines  | Covered   |  |  |  |  |  |  |
| Specified Perils Elimination Endorsement EB T3 18  | Included  |  |  |  |  |  |  |
| Valuation  | Repair/Replacement Included   |  |  |  |  |  |  |



# TERRORISM – OPTIONAL REVISED 8/23/2017

<u>Term</u>: May 1, 2017 to May 1, 2018

Company: Lloyds of London

Rated A XV by A.M. Best

Based on TIV: \$126,914,510

<u>Perils</u>: Terrorism and/or Sabotage as more fully set forth in the attached Hiscox

Terrorism and Sabotage Insurance for Municipalities

| Limit Coverage               |   | <b>Deductible:</b> |
|------------------------------|---|--------------------|
|                              | Amount Insured:   |                    |
| \$25,000,000                 | Aggregate during the period of insurance                | \$10,000           |
|                              | Sublimits   |                    |
| Limit                        | Coverage  | Deductible:        |
|                              | Section 1 Property Damage                               |                    |
| \$25,000,000                 | Aggregate Coverage Extension(s) sub-limits of liability |                    |
| \$10,000,000                 | Miscellaneous Unnamed Locations                         |                    |
| \$5,000,000                  | New buildings and additions under construction          |                    |
| \$2,500,000                  | Accounts Receivable                                     |                    |
| \$25,000,000                 | Automatic coverage – up to 90 days                      |                    |
| \$10,000,000                 | Debris Removal Expenses                                 |                    |
| \$2,500,000                  | Decontamination Costs excluding NCBR                    | \$10,000           |
| \$5,000,000                  | \$10,000  |                    |
| \$10,000,000                 |   |                    |
| \$1,000,000                  |   |                    |
| \$1,000,000                  | Professional fees                                       |                    |
| \$10,000,000                 | Service Interruption                                    |                    |
| \$2,500,000                  | Transportation  |                    |
| \$1,000,000                  | Valuable Papers   |                    |
| <b>Section 2 Time Elemen</b> | it:   |                    |
| Excluded                     |   | N/A                |
| Section 3 Biological, C      | hemical or Nuclear:                                     |                    |
| Excluded                     |   | N/A                |
| Section 4 Liability:         |   |                    |
| \$1,000,000/\$2,000,000      | Liability   | \$10,000           |

Standard Company or ISO Endorsements/Exclusions are Applicable include but not limited to:

1. E1.4 4. E240.11 2. E7.1 5. E246.2

3. E100.2 6. E263.2

# FLOOD EXCLUDING STORM SURGE REVISED 8/23/2017

<u>Term</u>: October 1, 2017 to October 1, 2018

Company: Lloyds of London, Rated A XV by A.M. Best

<u>Perils</u>: Flood <u>**EXCLUDING**</u> Storm Surge – as more fully described in the policy wording

Form: Primary Flood Wording (Building & Contents) (amended) Excluding Storm Surge

<u>Limit</u>: \$1,500,000 each occurrence and in the annual aggregate

<u>Deductible</u>: \$25,000 any one Occurrence

TIV: \$126,914,510 (per schedule on file)

#### Terms & Conditions include but not limited to:

- Quote valid until 10/1/2017
- 30 days Cancellation but 10 days for Non Payment of Premium
- 25% Minimum Earned Premium
- The company(ies) reserves the right to inspect the locations to develop information necessary to
  adequately underwrite your business. When conducting these surveys recommendations may be
  delivered to the insured. Compliance with the recommendations is mandatory and must be completed
  within the time period stated. Notice of Cancellation will be issued if compliance is not within the
  allotted timeframe.
- Please ensure that you are familiar with all wording and endorsements. It is essential that the applicant is made aware of all terms and conditions of the coverage. The policy dictates the actual terms of coverage, and in the event of a difference the policy prevails.
- This contract of insurance is based upon information and representations provided in your application.
- Depending on the type of information and representations that you provided, the proposed contract of insurance includes certain conditions and/or warranties. Kindly review all the contract of insurance documentation, including any binder, declarations page, policy forms and endorsements to familiarize yourself with any conditions and/or warranties included in the contract of insurance. These conditions and/or warranties may require you to take specific actions, to refrain from specific actions, to fulfill certain requirements and/or to verify specific facts.
- Please be advised that strict compliance with the conditions/and or warranties contained in the contract of insurance is required. If you do not strictly comply with the conditions and/or warranties contained within the contract of insurance, then the insurer may deny or limit coverage for any claim submitted by you under the contract of insurance.

#### Subject to:

- Acceptance or Declination of Terrorism Coverage (Disclosure and TRIA form attached).
- Signed ACORD Application



# FLOOD EXCLUDING STORM SURGE

Standard Company or ISO Exclusions are applicable including but not limited to the following forms and endorsements:

| Form Description  | Form #             |
|---|--------------------|
| Sanction Limitation and Exclusion Clause                                  | LMA 3100           |
| Microorganism Exclusion Absolute  | LMA 5018           |
| Asbestos Endorsement  | LMA 5019 (amended) |
| Service of Suit Clause NY   | LMA 5020           |
| Applicable Law (USA)  | LMA 5021           |
| Fraudulent Claim Clause   | LMA 5062           |
| US Terrorism Risk Insurance Act of 2002 as amended – New & Renewal        | LMA 5218           |
| Business Endorsement  |                    |
| - Or -  |                    |
| US Terrorism Risk Insurance Act of 2002 as amended – Not purchased clause | LMA 5219           |
| Florida Surplus Lines Notice (Guaranty Act)                               | LMA 9037           |
| Florida Surplus Lines Notice (Rates and Forms)                            | LMA 9038           |
| Policyholder Disclosure Notice of Terrorism Insurance Coverage            | LMA 9104           |
| Several Liability Notice  | LSW 1001           |
| Radioactive Contamination Exclusion Clause – Physical Damage – Direct     | NMA 1191           |
| Land, Water and Air Exclusion – Seepage and/or Pollution and/or           | NMA 2340           |
| Contamination Exclusion – Debris Removal Endorsement                      | INIVIA 2540        |
| Electronic Data Recognition Exclusion (EDRE)                              | NMA 2802           |
| Electronic Data Endorsement B   | NMA 2915 (amended) |
| War and Terrorism Exclusion Endorsement                                   | NMA 2918           |
| Biological or Chemical Materials Exclusion                                | NMA 2962           |
| Claim Notification Clause   | TBD                |
| Conformity Clause   | TBD                |
| Minimum Earned Premium Definition Endorsement – 25%                       | TBD                |
| Primary Flood Wording (Building & Contents) amended                       | TBD                |



#### **GENERAL LIABILITY**

Term: October 1, 2017 to October 1, 2018

<u>Company</u>: Preferred Governmental Insurance Trust (*Preferred*)

Form: Occurrence

**Limits of Liability:** 

**General Liability** 

Bodily Injury and Property Damage \$1,000,000 per Occurrence

Personal Injury and Advertising Injury Included per Person or Organization

Products / Completed Operation Agg Included
Fire Damage Included

**Employee Benefits Liability** \$1,000,000 per Occurrence

<u>Self-Insured Retention</u>: \$100,000 per Occurrence

#### Coverage:

- 1. EMT/Paramedic Professional Services
- 2. Premises Operations
- 3. "Insured" Contracts
- 4. Host Liquor Liability
- 5. Broad Form Property Damage Subject to \$2,500 Personal Property of Others Sublimit
- 6. Watercraft Liability (under 52 feet). See policy form for limitations
- 7. Limited Worldwide Coverage
- 8. Additional Covered Party
- 9. Failure to Supply Water

- 10. Principle of Eminent Domain Including Inverse Condemnation, claims brought under the "Bert J. Harris, Jr., Private Property Rights Protection Act" \$100,000 per Occurrence / Annual Aggregate.
- 11. Sewer Backup and Water Damage with a sublimit of \$10,000/\$200,000 for nonnegligent claims and \$200,000/\$200,000 for negligent claims.
- 12. Herbicide and Pesticide Sublimit of \$1,000,000 or GL Limit, whichever is less.

#### Notes of Importance:

- 1. Premium is not audited.
- 2. Defense Costs are paid in addition to policy limits.
- 3. In the event that an occurrence, accident or offense continues beyond the policy period, the applicable deductible would apply separately to each policy period in which the occurrence, accident or offense was committed or was alleged to have been committed.
- 4. Limits of Liability are subject to Florida Statute 768.28.
- 5. SIR applied to money damages and claims expenses (including investigation, adjustment and defense costs).

#### GENERAL LIABILITY

#### Exclusions, but not limited to:

- Expected or intended injury
- Contractual Liability
- Liquor Liability
- Workers' Compensation and similar laws
- Employer's Liability
- Pollution
- Aircraft, Auto or Watercraft
- Mobile Equipment
- War
- Damage to Your Property, Product or Work
- Damage to Impaired Property or Property Not Physically Injured
- Recall of Products, Work or Impaired Property
- Racketeering
- Law Enforcement, except for vicarious liability arising out of an act or omission by a law enforcement agency that is not owned, operated or controlled by the "Covered party" if there is a contract with an outside agency to provide law enforcement for your entity.
- Asbestos, Mold, Fungi, or Bacteria
- Liability arising out of or caused or contributed to by any ownership, maintenance, operation, use, loading, unloading or control of or responsibility for any airfield, airport, aircraft, runway, hangar, building or other property or facility designed for, used, connected, associated or affiliated with or in any way related to aviation or aviation activities; this exclusion does not apply to premises exposure for those common areas open to the public including but not limited to parking areas, sidewalks, and terminal buildings.
- Failure or inability to supply or any interruption of any adequate quantity of power, steam, pressure, or fuel
- Subsidence, erosion or earth movement.
- Hospital / Clinic Medical Malpractice or Health Care Facilities
- Professional Health Care Services, but not including emergency medical services for first aid performed by emergency medical technicians, paramedics or Medical Director while in the course and scope of their duties.
- ERISA
- Actual or alleged illegal discrimination
- Injunctive, declaratory or equitable relief
- Actual or alleged deterioration, bursting breaking, leaking, inadequacy, design of, control of, maintenance of, or any other alleged responsibility for any structure device, or water course, natural or man-made, including, but not limited to: dams, reservoirs, levees, banks, embankments, gates, canals, ditches, gutters, sewers, aqueducts, channels, culvert, retaining walls, drains, tanks, watershed, or drains, a purpose of which is the containing, carrying, impeding, channeling, diverting, or draining of water or other liquid. Does not apply only as to the bursting or failure of man-made sewer, storm water, grey water or potable water supply pipes owned and maintained by Covered Party.
- Sexual abuse after initial discover



#### AUTOMOBILE LIABILITY AND PHYSICAL DAMAGE

Term: October 1, 2017 to October 1, 2018

<u>Company</u>: Preferred Governmental Insurance Trust (*Preferred*)

**Limits of Liability:** 

(Based on 331 Vehicles)

Primary Bodily Injury and Property

Damage Liability - Combined

\$1,000,000 Any One Accident – Symbol 1

Personal Injury Protection \$10,000 – Statutory – Symbol 5

Medical Payments Not Included – Symbol 2

Uninsured Motorist Rejected – Symbol 2

<u>Liability Self-Insured Retention</u>: \$100,000 Each Accident

**Optional:** 

<u>Physical Damage – Option 1</u>: Comprehensive – 331 Vehicles, Symbol 10 and 8

Collision – 331 Vehicles, Symbol 10 and 8

**Physical Damage Deductible:** 

Comprehensive \$1,000 per Vehicle Collision \$1,000 per Vehicle

<u>Physical Damage – Option 2</u>: Comprehensive – 97 Vehicles, Symbol 10 and 8

Collision - 97 Vehicles, Symbol 10 and 8

Physical Damage Deductible:

Comprehensive \$25,000 per Vehicle Collision \$25,000 per Vehicle

#### Coverage and Notes of Importance:

- 1. Defense Costs are paid in addition to policy limits.
- 2. Hired and non-owned liability is included.
- 3. Hired physical car damage is included at \$50,000 maximum.
- 4. Premium is based on number of vehicles and subject to adjustment if schedule is changed.
- 5. Physical Damage coverage paid at Actual Cash Value or 110% of the value reported on the schedule, whichever is less. Please see policy for complete details.
- 6. Limits of Liability are subject to Florida Statute 768.28.



# AUTOMOBILE LIABILITY AND PHYSICAL DAMAGE

<u>Description of Covered Auto Designation Symbols:</u>

| SYMBOL |   | DESCRIPTION   |
|--------|---|---|
| 1 1    | = | ANY "AUTO"  |
| 2      | = | ALL OWNED "AUTOS" ONLY. Only those "autos" you own and or lease (and for  |
|        |   | Liability Coverage any "trailers" you don't own while attached to power units you own).   |
|        |   | This also includes all those "autos" you acquire ownership of after the coverage  |
|        |   | agreement begins.   |
| 3      | = | OWNED PRIVATE PASSENGER "AUTOS" ONLY. Only the private passenger  |
|        |   | "autos" you won. This includes those private passenger "autos" you acquire ownership  |
| 4      | _ | of after the coverage agreement begins.   |
| 4      | = | OWNED "AUTOS" OTHER THAN PRIVATE PASSENGER "AUTOS" ONLY. Only those "autos" you won that are not of the private passenger type (and for Liability |
|        |   | Coverage any "trailers" you don't own while attached to power units you own). This  |
|        |   | includes those "autos" not of the private passenger type you acquire ownership of after   |
|        |   | the coverage agreement begins.  |
| 5      | = | OWNED "AUTOS" SUBJECT TO NO-FAULT. Only those "autos" you own and or  |
|        |   | lease that are required to have No-Fault benefits in the state where they are licensed or   |
|        |   | principally garaged. This includes those "autos" you acquire ownership of after the   |
|        |   | coverage agreement begins provided they are required to have No-Fault benefits in the   |
| 6      | _ | state where they are licensed or principally garaged.  OWNED "AUTOS" SUBJECT TO A COMPULSORY UNINSURED MOTORIST                                   |
| 6      | = | LAW. Only those "autos" you own and or lease that because of the law in the state   |
|        |   | where they are licensed or principally garaged are required to have and cannot reject   |
|        |   | Uninsured Motorists Coverage. This includes those "autos" you acquire ownership of  |
|        |   | after the coverage agreement begins provided they are subject to the same state   |
|        |   | uninsured motorists requirement.  |
| 7      | = | SPECIFICALLY DESCRIBED "AUTOS". Only those "autos" described in ITEM  |
|        |   | THREE of the Declarations for which a premium charge is shown (and for Liability  |
|        |   | Coverage any "trailers" you don't own while attached to any power unit described in ITEM THREE).  |
| 8      | = | HIRED "AUTOS" ONLY. Only those "autos" you hire rent or borrow. This does not   |
| O      | _ | include any "auto" you lease, hire, rent, or borrow from any of your employees or   |
|        |   | partners or members of their households.  |
| 9      | = | NONOWNED "AUTOS" ONLY. Only those "autos" you do not own, hire, rent or   |
|        |   | borrow that are used in connection with your business. This includes "autos" owned by   |
|        |   | your employees or partners or members of their households but only while used in your   |
| 10     |   | business or your personal affairs.  |
| 10     | = | Per Symbol 2; Agreed Value on all Fire Trucks over \$100,000, Actual Cash Value on  |
|        |   | all other vehicles.   |



| Unit   Department   Full VIN   | OF I | KEY WEST A | UTO SCHEDULE      | Auto CAT Property | Coverage - Depreciated MYM        | \$ 19,241,090 |             | \$ 14,921,262 | 78%           |
|--|------|------------|-------------------|-------------------|-----------------------------------|---------------|-------------|---------------|---------------|
| ## 150680 PT 10002025 GILLIS HYBRID LOW PLOOR BUSS #21 \$ 647,441 0.880 \$ 5.  ## 100030 PT 100030   |      | •          |                   |                   | -                                 | Value         | MYM 7-10-17 |               | Year<br>Built |
| 400   130168   |      |            |                   |                   |                                   |               |             |               |               |
| 171   100033   |      |            |                   |                   |                                   |               |             |               |               |
| 1907   1918  |      |            |                   |                   |                                   |               |             |               |               |
| 12   17022   15056827161188000 SILLIG   32 BUS PLONE TRANSIT BUS #824   \$ 451,745   0.000 \$ 4  |      |            |                   |                   |                                   | 4             |             |               |               |
| 10   10051   | 1    | 17032      |                   |                   |                                   |               |             |               |               |
| 1821   150562217161020221   GILLIG   COW FLOOR BUS #810   3  |      |            |                   |                   |                                   |               |             |               | 2016          |
| 1971   150562271   |      |            |                   |                   |                                   |               |             |               |               |
| 18   |      |            |                   |                   |                                   |               |             |               |               |
| 197   80080   44PICUDI HERADOS765   PERCE   VELOCITY PLUMPER WEVOLITES! FIRE TRUCK   \$ 465,786   0.700   \$ 1   |      |            |                   |                   |                                   |               |             |               |               |
| 11   160822   HTMVISSUTXCH22814 (INTERNATIONAL   Vactor Truck  |      |            |                   |                   |                                   |               |             | +             | 200           |
| 1835 80011   16506271081078831 GILLIG  |      |            |                   |                   |                                   |               |             |               |               |
| 3  | 8    | 30010      | 15GGB271281078832 | GILLIG            | "LOW FLOOR" TRANSIT BUS BUS #817  | \$ 376,749    | 0.700       | \$ 263,724    | 2008          |
| 1941   40153   |      |            | 15GGB271081078831 | GILLIG            |                                   |               |             |               |               |
| 180  |      |            |                   |                   |                                   |               |             |               |               |
| 1985   10197   |      |            |                   |                   |                                   |               |             |               |               |
| 183   100141   |      |            |                   |                   |                                   |               |             |               |               |
| 175  | _    |            |                   |                   |                                   |               |             |               |               |
| 1808   180074   PZ-PLATES1847Y8278   Unknown   Vactor Truck   \$ 250,000   0.700   \$ 1   \$ 257,974   0.500   \$ 1   \$ 269   30001   150566181831000895   GILLIG   297 MEDIUM TRANSIT BUSES 8U5 #810   \$ 257,974   0.500   \$ 1   \$ 269   30003   15056618131000895   GILLIG   297 MEDIUM TRANSIT BUSES BUS #810   \$ 257,974   0.500   \$ 1   \$ 269   30003   15056618131000898   GILLIG   297 MEDIUM TRANSIT BUSES BUS #811   \$ 257,974   0.500   \$ 1   \$ 200   30003   15056618131000898   GILLIG   297 MEDIUM TRANSIT BUSES BUS #813   \$ 257,974   0.500   \$ 1   \$ 297   30004   15056618131000898   GILLIG   297 MEDIUM TRANSIT BUSES BUS #810   \$ 257,974   0.500   \$ 1   \$ 289   30005   15056618131000898   GILLIG   297 MEDIUM TRANSIT BUSES BUS #812   \$ 257,974   0.500   \$ 1   \$ 299   30005   15056618131000898   GILLIG   297 MEDIUM TRANSIT BUSES BUS #812   \$ 257,974   0.500   \$ 1   \$ 299   30005   15056618131000898   GILLIG   297 MEDIUM TRANSIT BUSES BUS #812   \$ 257,974   0.500   \$ 1   \$ 291   3000   15056618131000898   GILLIG   329 MEDIUM TRANSIT BUSES BUS #812   \$ 257,974   0.500   \$ 1   \$ 11   10   10   10   10   10   |      |            |                   |                   |                                   |               |             |               |               |
| 283   30300  |      |            |                   |                   |                                   |               |             |               |               |
| 2006   |      |            |                   |                   |                                   |               |             |               | 2003          |
| 2296 330303 155GGE181331000888 [GILLIG 27 MEDIUM TRANSIT BUSES BUS 8813 \$ 257,974 0.500 \$ 1227 330304 155GGE181131000887 [GILLIG 27 MEDIUM TRANSIT BUSES BUS 8810 \$ 257,974 0.500 \$ 12288 330305 155GGE181131000887 [GILLIG 27 MEDIUM TRANSIT BUSES BUS 8812 \$ 257,974 0.500 \$ 12289 33030 155GGE181131000887 [GILLIG 27 MEDIUM TRANSIT BUSES BUS 8812 \$ 257,974 0.500 \$ 12211 70132 594KFD2U893419804 WORKHORSE TV TRUCK/SEAL UNIT \$ 27 MEDIUM TRANSIT BUSES BUS 8814 \$ 257,974 0.500 \$ 12211 70132 594KFD2U893419804 WORKHORSE TV TRUCK/SEAL UNIT \$ 27 MEDIUM TRANSIT BUSES BUS 8814 \$ 257,974 0.500 \$ 12211 70132 594KFD2U893419804 WORKHORSE TV TRUCK/SEAL UNIT \$ 27 MEDIUM TRANSIT BUSES BUS 8814 \$ 257,974 0.500 \$ 12211 70132 594KFD2U893419804 WORKHORSE TV TRUCK/SEAL UNIT \$ 170.300 0.700 \$ 1201 140189 FDWESFSSPLDA05287 Ford F350 HORTON TYPE 3 MODEL 453 Ambulance \$ 120.007 0.000 \$ 1312 10113 155GE18141000408 [GILLIG 37 TRANSIT BUSES BUS 8905 \$ 256.209 0.450 \$ 1313 10115 155GGE181611000410 [GILLIG 37 TRANSIT BUSES BUS 8905 \$ 256.209 0.450 \$ 1314 10117 155GGE181611000410 [GILLIG 37 TRANSIT BUSES BUS 8905 \$ 256.209 0.450 \$ 1314 10117 155GGE181611000410 [GILLIG 37 TRANSIT BUSES BUS 8905 \$ 256.209 0.450 \$ 1315 10118 155GGE181611000410 [GILLIG 37 TRANSIT BUSES BUS 8905 \$ 256.209 0.450 \$ 1315 10118 155GGE181611000410 [GILLIG 37 TRANSIT BUSES BUS 8905 \$ 256.209 0.450 \$ 1315 10118 155GGE181611000410 [GILLIG 37 TRANSIT BUSES BUS 8905 \$ 256.209 0.450 \$ 1315 10118 155GGE181611000410 [GILLIG 37 TRANSIT BUSES BUS 8905 \$ 256.209 0.450 \$ 1315 10118 155GGE181611000410 [GILLIG 37 TRANSIT BUSES BUS 8905 \$ 256.209 0.450 \$ 1315 10118 155GGE181611000410 [GILLIG 37 TRANSIT BUSES BUS 8905 \$ 256.209 0.450 \$ 1315 10118 155GGE181611000410 [GILLIG 38 TRANSIT BUSES BUS 8905 \$ 256.209 0.450 \$ 1315 10118 155GGE181611000410 [GILLIG 38 TRANSIT BUSES BUS 8905 \$ 256.209 0.450 \$ 1315 10118 155GGE181611000410 [GILLIG 38 TRANSIT BUSES BUS 8905 \$ 256.209 0.0450 \$ 1315 10118 155GGE18161100040 [GILLIG 38 TRANSIT BUSES BUS 8905 \$ 256.209 0.0450 \$ 1315 10118 10118 10118 10118 1011  | 3    | 30301      | 15GGE181831090685 | GILLIG            | 29' MEDIUM TRANSIT BUSES BUS #810 | \$ 257,974    | 0.500       | \$ 128,987    | 2003          |
| 287 30304 155GE18163100889 GILLIG 27 MEDIUM TRANSIT BUSES BUS 800 \$ 257,974 0.500 \$ 1298 30306 155GE18153100889 GILLIG 27 MEDIUM TRANSIT BUSES BUS 812 \$ 257,974 0.500 \$ 1211 70132 564H702U83418004 MORKHORSE TV TRUCK/SPAL UNIT \$ 179,300 0.700 \$ 1211 70132 564H702U83418004 MORKHORSE TV TRUCK/SPAL UNIT \$ 179,300 0.700 \$ 120 140188 FDWESFSBPDA60286 Ford F350 HORTON TYPE 3 MODEL 453 Ambulance \$ 129,007 0.900 \$ 120 140188 FDWESFSBPDA60286 Ford F350 HORTON TYPE 3 MODEL 453 Ambulance \$ 129,007 0.900 \$ 1312 10113 155GE18141109408 GILLIG 39 TRANSIT BUSES BUS 8005 \$ 256,289 0.450 \$ 1313 10115 155GE18181000418 GILLIG 39 TRANSIT BUSES BUS 8005 \$ 256,289 0.450 \$ 1315 101118 155GE18181000418 GILLIG 39 TRANSIT BUSES BUS 8005 \$ 256,289 0.450 \$ 1315 101118 155GE18181000418 GILLIG 39 TRANSIT BUSES BUS 8005 \$ 256,299 0.450 \$ 1315 101118 155GE18181000411 GILLIG 39 TRANSIT BUSES BUS 8005 \$ 256,299 0.450 \$ 1315 101118 155GE18181000411 GILLIG 39 TRANSIT BUSES BUS 8005 \$ 256,299 0.450 \$ 1315 101118 155GE18181000411 GILLIG 39 TRANSIT BUSES BUS 8005 \$ 256,299 0.450 \$ 1315 101118 155GE18181000411 GILLIG 39 TRANSIT BUSES BUS 8005 \$ 256,299 0.450 \$ 130 140 140 140 140 140 140 140 140 140 14  | 3    | 30302      | 15GGE181131090690 | GILLIG            | 29' MEDIUM TRANSIT BUSES BUS #815 | \$ 257,974    | 0.500       | \$ 128,987    | 2003          |
| 298 30305 155GGE181131000897 [CILLIG 27 MEDIUM TRANSIT BUSES BUS 8812 \$ 257,974 0.500 \$ 1209 30300 155GGE18131000898 [CILLIG 27 MEDIUM TRANSIT BUSES BUS 8812 \$ 257,974 0.500 \$ 1211 70132 594KFDQU893419804 WORKHORSE TV TRUCK/SEAL UNIT \$ 170,300 0.700 \$ 18 1910 1910 1910 1910 1910 1910 1910 1  |      |            |                   |                   |                                   |               |             |               |               |
| 299   30300   16GGE1815310000889   GILLIG   22 MEDIUM TRANSIT BUSES BUS #814   \$ 267,074   0.500   \$ 1   140188   FDWE3765FDAD0286   Ford   F250 HORTON TYPE 3 MODEL 463 Ambulance   \$ 129,097   0.900   \$ 1   140188   FDWE3765FDAD0286   Ford   F250 HORTON TYPE 3 MODEL 463 Ambulance   \$ 129,097   0.900   \$ 1   140188   FDWE3765FDAD0286   Ford   F250 HORTON TYPE 3 MODEL 463 Ambulance   \$ 129,097   0.900   \$ 1   140188   FDWE3755FDAD0287   Ford   F250 HORTON TYPE 3 MODEL 463 Ambulance   \$ 129,097   0.900   \$ 1   140180   FDWE3755FDAD0287   Ford   F250 HORTON TYPE 3 MODEL 463 Ambulance   \$ 129,097   0.900   \$ 1   140180   FDWE375FDAD0287   Ford   140180   TRANSIT BUSES BUS #805   \$ 256,290   0.450   \$ 1   140180   FDWE375FDAD0288   Ford   F250 HORTON TYPE 3 MODEL 463 Ambulance   \$ 129,097   0.800   \$ 1   140190   FDWE375FDAD0288   Ford   F250 HORTON TYPE 3 MODEL 463 Ambulance   \$ 129,097   0.800   \$ 1   140190   FDWE375FDAD0288   Ford   F250 HORTON TYPE 3 MODEL 453 Ambulance   \$ 257,290   0.450   \$ 1   140190   FDWE375FDAD0288   Ford   F250 HORTON TYPE 3 MODEL 453 Ambulance   \$ 129,097   0.800   \$ 1   140190   FDWE375FDAD0288   Ford   F250 HORTON TYPE 3 MODEL 453 Ambulance   \$ 129,097   0.800   \$ 1   140190   FDWE375FDAD0288   Ford   F250 HORTON TYPE 3 MODEL 453 Ambulance   \$ 129,097   0.800   \$ 1   120197   0.800   \$ 1   120197   0.800   \$ 1   120197   0.800   \$ 1   120197   0.800   \$ 1   120197   0.800   \$ 1   120197   0.800   \$ 1   120197   0.800   \$ 1   120197   0.800   \$ 1   120197   0.800   \$ 1   120197   0.800   \$ 1   120197   0.800   \$ 1   120197   0.800   \$ 1   120197   0.800   \$ 1   120197   0.800   \$ 1   120197   0.800   \$ 1   120197   0.800   \$ 1   120197   0.800   \$ 1   120197   0.800   0.800   \$ 1   120197   0.800   \$ 1   120197   0.800   \$ 1   120197   0.800   \$ 1   120197   0.800   0.800   \$ 1   120197   0.800   0.800   \$ 1   120197   0.800   0.800   0.800   \$ 1   120197   0.800   0.800   0.800   0.800   0.800   0.800   0.800   0.800   0.800   0.800   0.800   0.800   0.800   0.800   0.800   0.800  |      |            |                   |                   |                                   |               |             |               | 2003          |
| 211   70132   SB4KPD2U,063416004   WORKHORSE   TV TRUCK/SEAL UNIT   S  |      |            |                   |                   |                                   |               |             |               | 2003          |
| 140188   FDWE3F69FDAB5286   Ford   F350 HORTON TYPE 3 MODEL 483 Ambulance   120 097   0,900   \$ 1   |      |            |                   |                   |                                   |               |             |               | 2003          |
| 140189   | _    |            |                   |                   |                                   |               |             |               | _             |
| 10113  |      |            |                   |                   |                                   |               |             |               |               |
| 10117   150GE181811000410   GILLIG   30 TRANSIT BUSES BUS #807   \$ 2.66,289   0.460   \$ 1  | _    |            |                   |                   |                                   |               |             |               |               |
| 10118   156GE181811090411   GILLIG   30 TRANSIT BUSES BUS #808   \$ 286,269   0.450   \$ 1   | 1    | 10115      | 15GGE181811090408 | GILLIG            | 30' TRANSIT BUSES BUS #805        | \$ 256,269    | 0.450       | \$ 115,321    | 2001          |
| 140180   |      |            |                   |                   |                                   |               |             |               |               |
|  |      |            |                   |                   |                                   |               |             |               |               |
| 15251   IFDUFSGTSFED14124 FORD   F550 4X2 #15251   \$ 90,900   0.880   \$ 207   070171   P5024D   ELGIN   FELICAN P DUAL 3-WHEELED STREET SWEEPER \$ 125,084   0.850   \$ 221   970022   IFDUF47F1VEA78581   FORD   F477 500 GPM MINI-POMPER E03   \$ 98,685   0.700   \$ 222   30257   3HTMMAANS3NS8068   INTERNATIONAL   4300 WIALTEC AERIAL DEVICE   \$ 91,697   0.750   \$ 184   80072   S 91,007   0.750   \$ 184   80072   S 91,007   0.750   \$ 184   80072   S 91,007   0.750   \$ 185   140102   IGNLCZKCXF525687   GFEVROLET   TAIOE #6108   \$ 60,123   0.700   \$ 185   140102   IGNLCZKCXF525687   GFEVROLET   TAIOE #6108   \$ 65,749   0.900   \$ 185   80073   Unknown   8 YARD DUMPTRUCK   \$ 74,956   0.700   \$ 185   80073   Unknown   8 YARD DUMPTRUCK   \$ 74,956   0.700   \$ 185   180032   IC9PP0924CH913010   Unknown   CUSTOM TRAILERTRASH PUMP DEWATERING \$ 50,500   0.820   \$ 131   15246   IFTTW/BTSGEA15009 FORD   F-250 #0000   \$ 41,447   0.950   \$ 15   15248   IFTTW/BTSGEA15009 FORD   F-250 #0000   \$ 41,447   0.950   \$ 15   15248   IFTTW/BTSGEA15009 FORD   F-250 #0000   \$ 30,131   \$ 30   17076   IFTSW/BTSGEA15909 FORD   F-250 #0000   \$ 30,131   \$ 30   17076   IFTSW/BTSGEA15909 FORD   F-250 #0000   \$ 30,131   \$ 30   17076   IFTSW/BTSGEA15909 FORD   F-250 #0000   \$ 30,131   \$ 30   17076   IFTSW/BTSGEA15909 FORD   F-250 WAY CREW CAB #8002   \$ 41,447   0.950   \$ 30   30   30   30   30   30   30   |      |            |                   |                   |                                   |               |             |               |               |
| 207   970171   P50240   ELGIN   PELICAN P DUAL 3-WHEELED STREET SWEEPER \$ 125.094   0.850   \$   \$   \$   \$   \$   \$   \$   \$   \$  |      |            |                   |                   |                                   |               |             |               |               |
| 292   292   30257   3HTMMAN83N58886   INTERNATIONAL   4300 W/ALTEC AERIAL DEVICE   \$ 91,697   0.750   \$ 184   80072   GRANE   Truck   \$ 90,123   0.700   \$ 184   80072   GRANE   Truck   \$ 90,123   0.700   \$ 185   17096   1FDVU4XV5HKAS2920 FORD   VAN   \$ 63,026   1.000   \$ 140102   IGNLC2KCXFR258879 CHEVROLET   TAHOE #6198   \$ 65,744   0.900   \$ 185   80073   Unknown   8 YARD DUMPTRUCK   \$ 74,986   0.700   \$ 185   80073   Unknown   8 YARD DUMPTRUCK   \$ 74,986   0.700   \$ 185   80073   Unknown   8 YARD DUMPTRUCK   \$ 74,986   0.700   \$ 181   1810322   103PP0924CH919310   Unknown   CUSTOM TRAILER/TRASH PUMP DEWATERING   \$ 50,509   0.820   \$ 13   15246   1FTTW28TRSGEA 15008 FORD   F-250 #0000   \$ 41,447   0.950   \$ 13   15248   1FTTW28TXGEA15009 FORD   F-250 #0000   \$ 41,447   0.950   \$ 14   15247   1FTTW28TXGEA15009 FORD   F-250 #0001   \$ 41,447   0.950   \$ 15   15048   1FTTW28TXGEA15009 FORD   F-250 #0001   \$ 41,447   0.950   \$ 180   17076   1FTSW3069HED44947 Ford   F350   \$ 39,131   \$ 30   17076   1FTSW3069HED44947 Ford   F350   \$ 39,131   \$ 30   17079   1FTTW28TSGEA15009 FORD   F-850, CONTRACTORS DUMP TRUCK   \$ 54,974   0.700   \$ 328   17079   1FTTW28TSGEA15009 FORD   F-850, CONTRACTORS DUMP TRUCK   \$ 54,974   0.700   \$ 328   17079   1FTTW28TSGEA15009 FORD   F-850, CONTRACTORS DUMP TRUCK   \$ 54,974   0.700   \$ 328   17079   1FTTW28TSGEA15009 FORD   F-850, CONTRACTORS DUMP TRUCK   \$ 54,974   0.700   \$ 328   17075   1FTSW3069HED4494 Ford   F250   TSW3069HED4494 Ford   F250   |      |            |                   |                   |                                   |               |             |               |               |
| 282   30257   3HTMMAAN83N586865   INTERNATIONAL   4300 W/ALTEC AERIAL DEVICE   \$ 91,897   0.750   \$  |      |            |                   |                   |                                   |               |             |               |               |
| 17086  |      |            |                   |                   |                                   |               |             |               |               |
| 140102   | 8    | 30072      |                   | CRANE             | Truck                             | \$ 90,123     | 0.700       | \$ 63,086     | 2008          |
| 185   80073  |      |            |                   |                   |                                   |               |             |               |               |
| 16163  |      |            | 1GNLC2KCXFR256679 |                   |                                   |               |             |               |               |
| 151   130032   109PP0924CH013010   Unknown   CUSTOM TRAILER/TRASH PUMP DEWATERING \$   50,509   0.820   \$   13   15246   1FTTV2BT8GEA15008 FORD   F-250 #60001   \$   41,447   0.950   \$   14   15247   1FTTV2BT8GEA15909 FORD   F-250 #60001   \$   41,447   0.950   \$   15248   1FT1WEBT8GEA15910 FORD   F-250 #6001   \$   41,447   0.950   \$   15   15248   1FT1WEBT8GEA15910 FORD   F-250 4X4 CREW CAB #8002   \$   41,447   0.950   \$   330   17076   1FT8W3C89HED44947 Ford   F350   \$   39,131   \$   38,131   \$   38,131   \$   38,131   \$   38,133   \$   38,131   \$   38,133   \$   38,131   \$   38,133 |      |            | FE                |                   |                                   |               |             |               |               |
| 15246  | _    |            |                   |                   |                                   |               |             |               |               |
| 14         15247         1FTTW2BTXGEA1590 FORD         F-250 #8001         \$ 41,447         0.950 \$           15         15248         1FT1WEBT6GEA15910 FORD         F-250 4X4 CREW CAB #8002         \$ 41,447         0.950 \$           330         17076         1FT8W3C69HED44847 Ford         F350         \$ 39,131         \$           188         80185         3FRWF65A48V69303         FORD         F-850, CONTRACTORS DUMP TRUCK         \$ 54,974         0.700 \$           328         17079         1FT7W2A68HED45464         Ford         F250         \$ 36,978         \$           74         140047         1FT7W2BT1FEA13349 FORD         250 UNIT 5188         \$ 39,333         0.880 \$           75         140048         1FT7W2BT3FEA13349 FORD         F-250 UNIT 5187         \$ 39,333         0.880 \$           67         130220         575200J11E1204274         Unknown         PORTABLE RESTROOM TRAILER         \$ 38,733         0.880 \$           68         130221         575200J11E1204274         Unknown         PORTABLE RESTROOM TRAILER         \$ 38,733         0.880 \$           239         160117         1FMPU15516LA78805 FORD         EXPEDITION MCL100E EVIDENCE COLLECTION         \$ 47,310         0.700 \$           391         15218         1FDWE37LBFDA  |      |            |                   |                   |                                   |               |             |               | 2012          |
| 15   | 1    | 5240       |                   |                   |                                   |               |             |               |               |
| 17076   1FT8W3C69HED44847   Ford   F350   \$ 39,131   \$ 188   80185   3FRWF65A48V69303   FORD   F-850, CONTRACTORS DUMP TRUCK   \$ 54,974   0.700   \$ 32,330   17079   1FT7W2A68HED45484   Ford   F250   \$ 36,978   \$ 36,978   \$ 374   140047   1FT7W2B11FEA13349   FORD   250 UNIT 5188   \$ 39,333   0.880   \$ 375   140048   1FT7W2B11FEA13349   FORD   250 UNIT 5187   \$ 39,333   0.880   \$ 375   140048   1FT7W2B1XFEA13348   FORD   F-250 UNIT 5187   \$ 39,333   0.880   \$ 375   140048   1FT7W2B1XFEA13348   FORD   F-250 UNIT 5187   \$ 39,333   0.880   \$ 375   140048   1FT7W2B1XFEA13348   FORD   F-250 UNIT 5187   \$ 39,333   0.880   \$ 375   140048   1FT7W2B1XFEA13348   FORD   F-250 UNIT 5187   \$ 38,733   0.880   \$ 38,733   |      |            |                   |                   |                                   |               |             |               |               |
| 17079  | 1    | 17076      |                   |                   | F350                              |               |             |               | 2017          |
| 74 140047 1F17W2BT1FEA13349 FORD 250 UNIT 5188 \$ 39,333 0.880 \$ 75 140048 1F17W2BTXFEA13348 FORD F-250 UNIT 5187 \$ 39,333 0.880 \$ 87 130220 575200J11E1204274 Unknown PORTABLE RESTROOM TRAILER \$ 38,733 0.880 \$ 88 130221 575200J11E1205053 Unknown PORTABLE RESTROOM TRAILER \$ 38,733 0.880 \$ 239 080117 1FMPU15518LA78805 FORD EXPEDITION MCL100E EVIDENCE COLLECTION \$ 47,310 0.700 \$ 150 15218 1FDWE3FL8FDA14983 FORD ECOLINE CARGO VAN #4983 \$ 37,807 0.880 \$ 331 17075 1FTBF2A65HED70347 Ford F250 \$ 32,470 \$ 39 18101 1FAHP2MK2GG117808 FORD INTERCEPTOR \$ 32,339 0.950 \$ 40 18102 1FAHP2MK0GG117807 FORD INTERCEPTOR \$ 32,339 0.950 \$ 41 18103 1FAHP2MK4GG117808 FORD INTERCEPTOR \$ 32,339 0.950 \$ 41 18103 1FAHP2MK4GG117808 FORD INTERCEPTOR \$ 32,339 0.950 \$ 45 18172 1FDRF3G61GED28926 FORD F-360 \$ 33,517 0.900 \$ 29 18085 1FM5K8AR3GGC08267 FORD EXPLORER \$ 31,103 0.950 \$ 31 18087 1FM5K8AR3GGC08267 FORD EXPLORER \$ 31,103 0.950 \$ 31 18087 1FM5K8AR3GGC08266 FORD EXPLORER \$ 31,103 0.950 \$ 31 18087 1FM5K8AR3GGC08266 FORD EXPLORER \$ 31,103 0.950 \$ 31 18087 1FM5K8AR3GGC08266 FORD EXPLORER \$ 31,103 0.950 \$ 31 18087 1FM5K8AR3GGC08266 FORD EXPLORER \$ 31,103 0.950 \$ 31 18087 1FM5K8AR3GGC08266 FORD EXPLORER \$ 31,103 0.950 \$ 31 18087 1FM5K8AR3GGC08266 FORD EXPLORER \$ 31,103 0.950 \$ 31 18087 1FM5K8AR3GGC08266 FORD EXPLORER \$ 31,103 0.950 \$ 31 18087 1FM5K8AR3GGC08266 FORD EXPLORER \$ 31,103 0.950 \$ 31 18087 1FM5K8AR3GGC08266 FORD EXPLORER \$ 31,103 0.950 \$ 31 18087 1FM5K8AR3GGC08266 FORD EXPLORER \$ 31,103 0.950 \$ 31 18087 1FM5K8AR3GGC08266 FORD EXPLORER \$ 31,103 0.950 \$ 31 18087 1FM5K8AR3GGC08266 FORD EXPLORER \$ 31,103 0.950 \$ 31 18087 1FM5K8AR3GGC08266 FORD EXPLORER \$ 31,103 0.950 \$ 31 18087 1FM5K8AR3GGC08266 FORD EXPLORER \$ 31,103 0.950 \$ 31 18087 1FM5K8AR3GGC08266 FORD EXPLORER \$ 31,103 0.950 \$ 31 18087 1FM5K8AR3GGC08266 FORD EXPLORER \$ 31,103 0.950 \$ 31 18087 1FM5K8AR3GGC08266 FORD EXPLORER \$ 31,103 0.950 \$ 31 18087 1FM5K8AR3GGC08266 FORD EXPLORER \$ 32,433 0.850 \$ 32,433 0.850 \$ 32,433 0.850 \$ 32,433 0.850 \$ 32,433 0.850 \$ 32,433 0.850 \$ 32,433 0.85  | 8    | 30185      | 3FRWF65A48V69303  | FORD              | F-850, CONTRACTORS DUMP TRUCK     | \$ 54,974     | 0.700       | \$ 38,482     | 2008          |
| 75 140048 1FT7W2BTXFEA13348 FORD F-250 UNIT 5187 \$ 39,333 0.880 \$ 67 130220 575200J11E1204274 Unknown PORTABLE RESTROOM TRAILER \$ 38,733 0.880 \$ 8 130221 575200J11E1205053 Unknown PORTABLE RESTROOM TRAILER \$ 38,733 0.880 \$ 8 130221 575200J11E1205053 Unknown PORTABLE RESTROOM TRAILER \$ 38,733 0.880 \$ 9 160117 1FMPU15516LA78805 FORD EXPEDITION MCL100E EVIDENCE COLLECTION \$ 47,310 0.700 \$ 160117 1FMPU15516LA78805 FORD EXPEDITION MCL100E EVIDENCE COLLECTION \$ 47,310 0.700 \$ 160117 1FMPU15516LA78805 FORD ECOLINE CARGO VAN #4983 \$ 37,807 0.880 \$ 3331 17075 1FTBF2A85HED70347 Ford F250 \$ 32,339 0.950 \$ 32,470 \$ 30 16101 1FAHP2MK2GG11760FORD INTERCEPTOR \$ 32,339 0.950 \$ 40 16102 1FAHP2MKQGG117607 FORD INTERCEPTOR \$ 32,339 0.950 \$ 41 16103 1FAHP2MK4GG117607 FORD INTERCEPTOR \$ 32,339 0.950 \$ 41 16103 1FAHP2MK4GG117607 FORD INTERCEPTOR \$ 32,339 0.950 \$ 45 16172 1FDRF3G61GED28926 FORD F-350 \$ 33,517 0.900 \$ 30 16172 1FDRF3G61GED28926 FORD F-350 \$ 33,517 0.900 \$ 30 16085 1FM5K8AR3GGC08267 FORD EXPLORER \$ 31,103 0.950 \$ 30 16087 1FM5K8AR1GGC08266 FORD EXPLORER \$ 31,103 0.950 \$ 30 16087 1FM5K8AR1GGC08266 FORD EXPLORER \$ 31,103 0.950 \$ 30 16087 1FM5K8AR1GGC08266 FORD EXPLORER \$ 31,103 0.950 \$ 30 16087 1FM5K8AR1GGC08266 FORD EXPLORER \$ 31,103 0.950 \$ 30 16087 1FM5K8AR1GGC08266 FORD EXPLORER \$ 31,103 0.950 \$ 30 16087 1FM5K8AR1GGC08266 FORD EXPLORER \$ 31,103 0.950 \$ 30 16087 1FM5K8AR1GGC08266 FORD EXPLORER \$ 31,103 0.950 \$ 30 16087 1FM5K8AR1GGC08266 FORD EXPLORER \$ 31,103 0.950 \$ 30 16087 1FM5K8AR1GGC08266 FORD EXPLORER \$ 31,103 0.950 \$ 30 16087 1FM5K8AR1GGC08266 FORD EXPLORER \$ 31,103 0.950 \$ 30 16087 1FM5K8AR1GGC08266 FORD EXPLORER \$ 31,103 0.950 \$ 30 16087 1FM5K8AR1GGC08266 FORD EXPLORER \$ 31,103 0.950 \$ 30 16087 1FM5K8AR1GGC08266 FORD EXPLORER \$ 31,103 0.950 \$ 30 16087 1FM5K8AR1GGC08266 FORD EXPLORER \$ 31,103 0.950 \$ 30 16087 1FM5K8AR1GGC08266 FORD EXPLORER \$ 31,103 0.950 \$ 30 16087 1FM5K8AR1GGC08266 FORD EXPLORER \$ 31,103 0.950 \$ 30 16087 1FM5K8AR1GGC08266 FORD EXPLORER \$ 31,103 0.950 \$ 30 16087 1FM5K8AR1GGC08266 FORD EXPLORE  |      |            |                   |                   |                                   |               |             |               | 2017          |
| 67         130220         575200J11E1204274         Unknown         PORTABLE RESTROOM TRAILER         \$ 38,733         0.880         \$           68         130221         575200J11E1205053         Unknown         PORTABLE RESTROOM TRAILER         \$ 38,733         0.880         \$           239         060117         1FMPU15516LA78805         FORD         EXPEDITION MCL100E EVIDENCE COLLECTION         \$ 47,310         0.700         \$           59         15218         1FDWE3FLBFDA14983 FORD         ECOLINE CARGO VAN #4983         \$ 37,807         0.880         \$           331         17075         1FTBF2A65HED70347         Ford         F250         \$ 32,470         \$           39         16101         1FAHP2MK2GG117608 FORD         INTERCEPTOR         \$ 32,339         0.950         \$           40         16102         1FAHP2MK0GG117607 FORD         INTERCEPTOR         \$ 32,339         0.950         \$           41         18103         1FAHP2MK4GG117609 FORD         INTERCEPTOR         \$ 33,517         0.900         \$           45         18102         1FDRF3G61GED28826 FORD         F350         \$ 33,517         0.900         \$           45         18172         1FDRF3G61GED28826 FORD         F350         \$ 31,103  |      |            |                   |                   |                                   |               |             |               |               |
| 68         130221         575200J11E1205053         Unknown         PORTABLE RESTROOM TRAILER         \$ 38,733         0.880         \$           239         080117         TFMPU1551BLA78805         FORD         EXPEDITION MC1100E EVIDENCE COLLECTION         \$ 47,310         0.700         \$           59         15218         1FDWE3FLBFDA14983         FORD         ECOLINE CARGO VAN #4983         \$ 37,607         0.880         \$           331         17075         1FIBF2A65HED70347         Ford         F250         \$ 32,470         \$           39         16101         1FAHP2MK2GG117608         FORD         INTERCEPTOR         \$ 32,339         0.950         \$           40         16102         1FAHP2MK0GG117607         FORD         INTERCEPTOR         \$ 32,339         0.950         \$           41         16103         1FAHP2MK4GG117608         FORD         INTERCEPTOR         \$ 32,339         0.950         \$           45         16172         1FDRF3G81GED28926         FORD         F-350         \$ 33,517         0.900         \$           29         16085         1FM5K8AR3GGC08266         FORD         EXPLORER         \$ 31,103         0.950         \$           31         16087         1FM6K8AR1GGC082  |      |            |                   |                   |                                   |               |             |               |               |
| 239   080117   1FMPU15518LA78805   FORD   EXPEDITION MCL100E EVIDENCE COLLECTION   \$ 47,310   0.700   \$ 15218   1FDWE3FL8FDA14983   FORD   ECOLINE CARGO VAN #4983   \$ 37,807   0.880   \$ 33,17075   1FTBF2A65HED70347   Ford   F250   \$ 32,470   \$ 39   16101   1FAHP2MK2GG117808   FORD   INTERCEPTOR   \$ 32,339   0.950   \$ 40   16102   1FAHP2MK2GG117807   FORD   INTERCEPTOR   \$ 32,339   0.950   \$ 41   16103   1FAHP2MK4GG117808   FORD   INTERCEPTOR   \$ 32,339   0.950   \$ 41   16103   1FAHP2MK4GG117808   FORD   INTERCEPTOR   \$ 32,339   0.950   \$ 45   16172   1FDRF3G81GED28926   FORD   F-350   \$ 33,517   0.900   \$ 29   16085   1FM5K8AR3GGC08267   FORD   EXPLORER   \$ 31,103   0.950   \$ 31   16087   1FM5K8AR1GGC08268   FORD   EXPLORER   \$ 31,103   0.950   \$ 31   16087   1FM5K8AR1GGC08268   FORD   EXPLORER   \$ 31,103   0.950   \$ 31   16087   1FM5K8AR1GGC08268   CHEVROLET   TAHOE UNIT#4035   \$ 34,567   0.820   \$ 275   050128   SFRPF75V65V208510   FORD   F750 DUMP TRUCK UNIT 703   \$ 48,185   0.800   \$ 157   110018   1GNLC2E08BR328353   CHEVROLET   TAHOE   \$ 32,433   0.850  |      |            |                   |                   |                                   |               |             |               |               |
| 59         15218         1FDWE3FL8FDA14983 FORD         ECOLINE CARGO VAN #4983         \$ 37,807         0.880         \$           331         17075         1FTBF2A65HED70347 Ford         F250         \$ 32,470         \$           39         16101         1FAHP2MK2GG117808 FORD         INTERCEPTOR         \$ 32,339         0.950         \$           40         16102         1FAHP2MK4GG117807 FORD         INTERCEPTOR         \$ 32,339         0.950         \$           41         18103         1FAHP2MK4GG117809 FORD         INTERCEPTOR         \$ 32,339         0.950         \$           45         16172         1FDRF3G61GED28926 FORD         F-350         \$ 33,517         0.900         \$           29         16085         1FM5K8AR3GGC08267 FORD         EXPLORER         \$ 31,103         0.950         \$           31         16087         1FM5K8AR1GGC08266 FORD         EXPLORER         \$ 31,103         0.950         \$           317         120085         1GNSKE08CR276425         CHEVROLET         TAHOE UNIT #4035         \$ 34,567         0.820         \$           275         050128         3FRPF75V65V209510         FORD         F750 DUMP TRUCK UNIT 703         \$ 46,195         0.800         \$           15   |      |            |                   |                   |                                   |               |             |               |               |
| 331   17075   1FTBF2A65HED70347   Ford   F250   \$ 32,470   \$ 39   18101   1FAHP2MK2GG117608   FORD   INTERCEPTOR   \$ 32,339   0.950   \$ 40   18102   1FAHP2MK2GG117607   FORD   INTERCEPTOR   \$ 32,339   0.950   \$ 41   18103   1FAHP2MK4GG117607   FORD   INTERCEPTOR   \$ 32,339   0.950   \$ 45   18172   1FDRF3G81GED28926   FORD   F-350   \$ 33,517   0.900   \$ 29   18085   1FM5K8AR3GGC08267   FORD   EXPLORER   \$ 31,103   0.950   \$ 31   18087   1FM5K8AR1GGC08268   FORD   EXPLORER   \$ 31,103   0.950   \$ 31   18087   1FM5K8AR1GGC08268   FORD   EXPLORER   \$ 31,103   0.950   \$ 31   18087   1FM5K8AR1GGC08268   FORD   EXPLORER   \$ 31,103   0.950   \$ 31   18087   18085   1808   |      |            |                   |                   |                                   |               |             |               |               |
| 39   |      |            |                   |                   |                                   | +             |             |               |               |
| 16102   1FAHP2MK0GG117807 FORD   INTERCEPTOR   \$ 32,339   0.950   \$  |      |            |                   |                   |                                   |               |             |               |               |
| 41     16103     1FAHP2MK4GG11760QFORD     INTERCEPTOR     \$ 32,339     0.950   \$       45     16172     1FDRF3G61GED28926 FORD     F-350     \$ 33,517     0.900   \$       29     16085     1FM5K8AR3GGC08267 FORD     EXPLORER     \$ 31,103     0.950   \$       31     16087     1FM5K8AR1GGC08266 FORD     EXPLORER     \$ 31,103     0.950   \$       147     120085     1GNSKE08CR276425     CHEVROLET     TAHOE UNIT #4035     \$ 34,567     0.820   \$       275     050128     3FRPF75Y65V209510     FORD     F750 DUMP TRUCK UNIT 703     \$ 48,195     0.600   \$       157     110018     1GNLC2E08BR328353     CHEVROLET     TAHOE     \$ 32,433     0.850   \$   | 1    | 16102      | 1FAHP2MK0GG117607 | FORD              | INTERCEPTOR                       | \$ 32,339     | 0.950       | \$ 30,722     | 2016          |
| 29         16085         1FM5K8AR3GGC0826TFORD         EXPLORER         \$ 31,103         0.950         \$           31         16087         1FM5K8AR1GGC08266FORD         EXPLORER         \$ 31,103         0.950         \$           147         120085         1GNSKE08CR276425         CHEVROLET         TAHOE UNIT #4035         \$ 34,567         0.820         \$           275         050128         3FRPF75V65V209510         FORD         F750 DUMP TRUCK UNIT 703         \$ 46,195         0.800         \$           157         110018         1GNLC2E08BR326353         CHEVROLET         TAHOE         \$ 32,433         0.850         \$  |      |            |                   |                   |                                   | \$ 32,339     | 0.950       |               |               |
| 16087   1FM5K8AR1GGC0828EFORD   EXPLORER   \$ 31,103   0.950   \$   147   120085   1GNSKE08CR276425   CHEVROLET   TAHOE UNIT #4035   \$ 34,567   0.820   \$   275   050128   3FRPF75Y65V209510   FORD   F750 DUMP TRUCK UNIT 703   \$ 46,195   0.800   \$   157   110018   1GNLC2E08BR328353   CHEVROLET   TAHOE   \$ 32,433   0.850   \$  |      |            |                   |                   |                                   |               |             |               |               |
| 147         120085         1GNSKE08CR276425         CHEVROLET         TAHOE UNIT #4035         \$ 34,567         0.820         \$           275         050128         3FRPF75Y65V209510         FORD         F750 DUMP TRUCK UNIT 703         \$ 46,195         0.800         \$           157         110018         1GNLC2E08BR326353         CHEVROLET         TAHOE         \$ 32,433         0.850         \$  |      |            |                   |                   |                                   |               |             |               |               |
| 275 050128 3FRPF75Y65V209510 FORD F750 DUMP TRUCK UNIT 703 \$ 46,195 0.600 \$ 157 110018 1GNLC2E08BR326353 CHEVROLET TAHOE \$ 32,433 0.850 \$  |      |            |                   |                   |                                   |               |             |               |               |
| 157   110018   1GNLC2E08BR326353 CHEVROLET   TAHOE   \$ 32,433   0.850   \$  |      |            |                   |                   |                                   |               |             |               |               |
|  |      |            |                   |                   |                                   |               |             |               |               |
| 156   110017   1GNLC2E07BR324383   CHEVROLET   TAHOE   \$ 32,162   0.850   \$  |      |            |                   |                   |                                   |               |             |               |               |
|  |      |            |                   |                   |                                   |               |             |               | 2016          |



| CITY O   | F KEY WEST A     | AUTO SCHEDULE                          | Auto CAT Property ( | AT Property Coverage - Depreciated MYM | \$ 19,241,090          |                             | \$ 14,921,262          | 78%           |
|----------|------------------|--|---------------------|--|------------------------|-----------------------------|------------------------|---------------|
| Jnit#    | Department       | Full VIN                               | Make                | Model and Description                  | Acquisition<br>Value   | Depreciation<br>MYM 7-10-17 | Actual Cash<br>Value   | Year<br>Built |
| 8        | 16035            | 1FAHP2MKGG104280                       |                     | INTERCEPTOR                            | \$ 28,013              |                             | \$ 26,612              | 201           |
| 9        | 16036            | 1FAHP2MKDGG104288                      |                     | INTERCEPTOR                            | \$ 28,013              |                             |                        | 201           |
| 0        | 16057<br>16058   | 1FAHP2ML3GG104284                      |                     | INTERCEPTOR                            | \$ 28,013              |                             |                        |               |
| 2        | 16059            | 1FAHP2MK5GG104285<br>1FAHP2MK7GG104286 |                     | INTERCEPTOR<br>INTERCEPTOR             | \$ 28,013<br>\$ 28,013 |                             | \$ 26,612<br>\$ 26,612 | 201           |
| 3        | 16078            | 1FAHP2MK9GG104290                      |                     | INTERCEPTOR                            | \$ 28,013              |                             |                        | 201           |
| 4        | 16079            | 1FAHP2MK8GG104281                      |                     | INTERCEPTOR                            | \$ 28,013              |                             |                        | 201           |
| 5        | 16080            | 1FAHP2MK1GG104283                      |                     | INTERCEPTOR                            | \$ 28,013              |                             |                        |               |
| б        | 16081            | 1FAHP2MK9GG104287                      |                     | INTERCEPTOR                            | \$ 28,013              |                             |                        | 201           |
| 7        | 16082            | 1FAHP2MK2GG104289                      |                     | INTERCEPTOR                            | \$ 28,013              |                             |                        | 201           |
| 0<br>4   | 16096<br>16096   | 1FAHP2MKXGG104283<br>1FT7W2A83GED28554 |                     | INTERCEPTOR<br>F-250                   | \$ 28,013<br>\$ 28,999 |                             |                        |               |
| 5        | 16097            | 1F17W2A65GED28555                      |                     | F-250                                  | \$ 28,999<br>\$ 28,999 |                             |                        |               |
| 8        | 16098            | 1FT7W2A67GED28556                      |                     | F-250                                  | \$ 28,999              |                             |                        |               |
| 6        | 140052           | 1FM5K8AR2EGC0834                       |                     | EXPLORER UNIT #5197                    | \$ 29,594              |                             |                        | 201           |
| 7        | 140053           | 1FM5K8AR6EGC08339                      |                     | EXPLORER 4D UNIT 5196                  | \$ 29,594              | 0.880                       |                        | 201           |
| 8        | 140054           | 1FM5K8AR4EGCO833                       |                     | EXPLORER 4D UNIT #5195                 | \$ 29,594              |                             |                        |               |
| 9        | 140055           | 1FMK58AR5EGCO216                       |                     | EXPLORER 4D UNIT 5194                  | \$ 29,594              | 0.880                       |                        | 201           |
| 0        | 140056           | 1FM5K8AR3EGCO216                       |                     | EXPLORER 4D UNIT 5193                  | \$ 29,594              | 0.880                       |                        | 201           |
| 1        | 140057<br>17059  | 1FM5K8AR7EGC02156<br>1FTYE1CMXHKA02041 |                     | EXPLORER<br>TRANSIT VAN                | \$ 29,594<br>\$ 25,931 | 0.880<br>1.000              |                        | 201           |
| 2        | 140058           | 1FM5KAR1EGC08121                       |                     | EXPLORER 4D UNIT 5189                  | \$ 29,234              |                             |                        |               |
| 3        | 140059           | 1FM5K8AR5EGC08123                      |                     | EXPLORER 4DR                           | \$ 29,234              |                             |                        |               |
| 4        | 140080           | 1FM5K8AR3EGC08122                      |                     | EXPLORER 4D 5190                       | \$ 29,234              |                             |                        | 201           |
| 3        | 16095            | 1FDRF3G64GED28533                      | FORD                | F-350                                  | \$ 28,007              |                             |                        | 201           |
| 29       | 17078            | 1FM5K7B84HGC90303                      | Ford                | Explorer                               | \$ 24,980              |                             | \$ 24,980              |               |
| 10       | 15245            | 1FTSW2CM4FKB1267                       |                     | CARGO VAN T-350 #5198                  | \$ 27,650              |                             |                        | 201           |
| 22       | 130141           | 1FM5K7AR1DGC25703                      |                     | EXPLORER                               | \$ 27,610              |                             |                        |               |
| 23       | 130142           | 1FM5K7AR3DGC25706                      |                     | EXPLORER                               | \$ 27,610              |                             |                        | 201           |
| 3<br>39  | 15047<br>130159  | 1FT7W2A65FEB54663<br>1FM5K7AR8DCG40332 |                     | F-250 PICK UP TRUCK #4663<br>EXPLORER  | \$ 27,537<br>\$ 27,454 | 0.880<br>0.880              | \$ 24,232<br>\$ 24,160 | 201           |
| 2        | 15252            | 1FAHPZMK2FG180528                      |                     | INTERCEPT #5158                        | \$ 26,213              |                             |                        | 201           |
| 2        | 16094            | 1FTBF2A6XGED28528                      |                     | F-250                                  | \$ 26,200              |                             |                        |               |
| 7        | 120091           | 1FAHP2L83DG138999                      |                     | TAURUS                                 | \$ 26,146              | 0.880                       |                        | 201           |
| 8        | 120092           | 1FAHP2L81DG138998                      | FORD                | TAURUS                                 | \$ 26,148              | 0.880                       | \$ 23,009              | 201           |
| 9        | 120093           | 1FAHP2L8XDG138997                      |                     | TAURUS                                 | \$ 26,146              |                             | \$ 23,009              | 201           |
| 00       | 120094           | 1FAHP2L86DG138995                      |                     | TAURUS                                 | \$ 26,146              |                             |                        | 201           |
| 01<br>02 | 120095<br>120096 | 1FAHP2L88DG138996<br>1FAHP2L84DG139000 |                     | TAURUS<br>TAURUS                       | \$ 26,146<br>\$ 26,146 |                             |                        | 201<br>201    |
| 03       | 120090           | 1FAHP2L84DG138994                      |                     | TAURUS                                 | \$ 26,146<br>\$ 26,146 |                             |                        | 201           |
| 04       | 120098           | 1FAHP2L80DG138992                      |                     | TAURUS                                 | \$ 26,146              | 0.880                       |                        | 201           |
| 05       | 120099           | 1FAHP2L89DG138991                      |                     | TAURUS                                 | \$ 26,148              |                             |                        |               |
| 08       | 120100           | 1FAHP2L87DG138990                      |                     | TAURUS                                 | \$ 26,146              |                             |                        | 201           |
| 07       | 120101           | 1FAHP2L80DG138989                      | FORD                | TAURUS                                 | \$ 26,146              | 0.880                       | \$ 23,009              | 201           |
| 08       | 120102           | 1FAHP2L89DG138988                      |                     | TAURUS                                 | \$ 26,146              | 0.880                       |                        | 201           |
| 09       | 120103           | 1FAHP2L87DG138987                      |                     | TAURUS                                 | \$ 26,146              |                             |                        |               |
| 10<br>12 | 120104<br>120106 | 1FAHP2L85DG138986<br>1FAHP2L83DG138985 |                     | TAURUS<br>TAURUS                       | \$ 26,146<br>\$ 26,146 |                             |                        | 201           |
| 13       | 130001           | 1FAHP2L82DG144740                      |                     | TAURUS                                 | \$ 25,813              | 0.880                       | \$ 22,715              | 201           |
| 14       | 130002           | 1FAHP2L82DG144739                      |                     | TAURUS                                 | \$ 25,813              |                             |                        | 201           |
| 15       | 130003           | 1FAHP2L82DG139002                      |                     | TAURUS                                 | \$ 25,813              |                             |                        | 201           |
| 16       | 130004           | 1FAHP2L86DG139001                      |                     | TAURUS                                 | \$ 25,813              | 0.880                       |                        | 201           |
| 19       | 130138           | 1FAHP2L80DG212668                      | FORD                | TAURUS                                 | \$ 25,813              |                             | \$ 22,715              | 201           |
| 20       | 130139           | 1FAHP2L80DG212871                      |                     | TAURUS                                 | \$ 25,813              |                             |                        |               |
| 21       | 130140           | 1FAHP2L82DG212672                      |                     | TAURUS                                 | \$ 25,813              |                             |                        |               |
| 24<br>25 | 130143<br>130144 | 1FAHP2L85DG212665<br>1FHAP2L87DG212666 |                     | TAURUS<br>TAURUS                       | \$ 25,813<br>\$ 25,813 |                             |                        |               |
| 26<br>26 | 130146           | 1FAHP2L82DG212669                      |                     | TAURUS                                 | \$ 25,813              |                             |                        |               |
| 27       | 130147           | 1FAHP2L89DG212670                      |                     | TAURUS                                 | \$ 25,813              |                             |                        |               |
| 28       | 130148           | 1FAHP2L84DG212673                      |                     | TAURUS                                 | \$ 25,813              |                             | \$ 22,715              | 201           |
| 29       | 130149           | 1FAHP2L86DG212674                      | FORD                | TAURUS                                 | \$ 25,813              | 0.880                       | \$ 22,715              | 201           |
| 46       | 13045            | 1FAHP2L89DG212667                      |                     | TAURUS                                 | \$ 25,813              |                             | \$ 22,715              | 201           |
| 30       | 130150           | 1FAHP2L81DG212632                      |                     | TAURUS                                 | \$ 25,777              |                             |                        |               |
| 31       | 130151           | 1FAHP2L83DG212633                      |                     | TAURUS                                 | \$ 25,777              |                             |                        |               |
| 32       | 130152           | 1FAHP2L85DG212634                      |                     | TAURUS                                 | \$ 25,777              |                             |                        |               |
| 33<br>34 | 130153<br>130154 | 1FAHP2L87DG212635<br>1FAHP2L89DG212636 |                     | TAURUS #5180                           | \$ 25,777<br>\$ 25,777 |                             |                        |               |
| 35       | 130154           | 1FAHP2L89DG212637                      |                     | TAURUS                                 | \$ 25,777              |                             |                        |               |
| 36       | 130156           | 1FAHP2L82DG212638                      |                     | TAURUS                                 | \$ 25,777              |                             |                        |               |
| 37       | 130157           | 1FAHP2L84DG212639                      |                     | TAURUS                                 | \$ 25,777              |                             |                        | 201           |
| 38       | 130158           | 1FAHP2L80DG212640                      |                     | TAURUS                                 | \$ 25,777              |                             |                        |               |
|          |                  |  |                     |  |                        |                             |                        |               |



| CITY O     | KEY WEST A       | UTO SCHEDULE  | Auto CAT Property | Coverage - Depreciated MYM  | \$ 19,241,090          |                             | \$ 14,921,262          | 78%           |
|------------|------------------|---|-------------------|---|------------------------|-----------------------------|------------------------|---------------|
| Unit#      | Department       | Full VIN  | Make              | Model and Description   | Acquisition<br>Value   | Depreciation<br>MYM 7-10-17 | Actual Cash<br>Value   | Year<br>Built |
| 111        | 120105           | 1FAHP2L8XDG139003   | FORD              | TAURUS  | \$ 25,434              | 0.880                       | \$ 22,382              | 2013          |
| 150        | 130005           | 1FAHP2L82DG138993   |                   | TAURUS  | \$ 25,813              | 0.860                       | \$ 22,199              |               |
| 158        | 110019           | 2FABP7BV7BX162630   |                   | CROWN VICTORIA  | \$ 25,191              | 0.850                       |                        |               |
| 150        | 110020<br>110021 | 2FABP7BV3BX162625   |                   | CROWN VICTORIA  | \$ 25,191              |                             | \$ 21,412              |               |
| 160<br>161 | 110021           | 2FABP7BV5BX162626<br>2FABP7BV7BX162627                      |                   | CROWN VICTORIA  | \$ 25,191<br>\$ 25,191 | 0.850<br>0.850              | \$ 21,412<br>\$ 21,412 |               |
| 162        | 110022           | SFABP7BV9BX162628   |                   | CROWN VICTORIA  | \$ 25,191              | 0.850                       |                        |               |
| 163        | 110024           | 2FABP7BV0BX162629   |                   | CROWN VICTORIA  | \$ 25,191              | 0.850                       |                        |               |
| 164        | 110050           | 2FABP7BV9BX162631   | FORD              | CROWN VICTORIA  | \$ 25,191              | 0.850                       | \$ 21,412              | 2011          |
| 165        | 110051           | 2FABP7BV0BX162632   |                   | CROWN VICTORIA  | \$ 25,191              | 0.850                       | \$ 21,412              |               |
| 166        | 110052           | 2FABP7BV2BX162633   |                   | CROWN VICTORIA  | \$ 25,191              | 0.850                       |                        |               |
| 167<br>168 | 110053           | 2FABP7BV4BX162634   |                   | CROWN VICTORIA  | \$ 25,191              | 0.850                       |                        |               |
| 169        | 110054<br>110055 | 2FABP7BV6BX162635<br>2FABP7BV8BX162636                      |                   | CROWN VICTORIA  | \$ 25,191<br>\$ 25,191 | 0.850<br>0.850              |                        |               |
| 170        | 110056           | 2FABP7BVXBX162637   |                   | CROWN VICTORIA  | \$ 25,191              | 0.850                       |                        |               |
| 258        | 060142           | 1FMPU15556LA83358   |                   | EXPEDITION 4X2 REAR A/C, PWR WIND/DOORS,                            | \$ 29,843              |                             |                        |               |
| 193        | 080272           | 1FTSX21598EC80235   |                   | F-250 UNIT 5090   | \$ 28,515              | 0.700                       |                        |               |
| 194        | 080273           | 1FTSX21578EC80234   |                   | F 250 UNIT #5089  | \$ 28,515              | 0.700                       | \$ 19,981              | 2008          |
| 177        | 090128           | 2FAHP71V09X116546   | FORD              | CROWN VICTORIA POLICE CAR   | \$ 24,710              | 0.800                       | \$ 19,768              |               |
| 178        | 090138           | 2FAHP71V29X116564   |                   | CROWN VICTORIA CAR  | \$ 24,710              | 0.800                       |                        |               |
| 179        | 090143           | 2FAHP71V39X116556   |                   | CROWN VICTORIA CAR  | \$ 24,710              | 0.800                       |                        |               |
| 180<br>172 | 090144           | 2FAHP71V49X116551   |                   | CROWN VICTORIA CAR  | \$ 24,710              | 0.800                       |                        |               |
| 174        | 100182<br>100184 | 2FABP7BV5AX141497   |                   | CROWN VICTORIA POLICE INTERCEPTOR                                   | \$ 24,602              | 0.800<br>0.800              |                        |               |
| 175        | 100184           | 2FABP7BV9AX141499<br>2FABP7BV1AX141500                      |                   | CROWN VICTORIA POLICE INTERCEPTOR CROWN VICTORIA POLICE INTERCEPTOR | \$ 24,602<br>\$ 24,602 | 0.800                       |                        |               |
| 173        | 100183           | 2FABP7BV7AX141498   |                   | CROWN VICTORIA POLICE INTERCEPTOR                                   | \$ 24,556              | 0.800                       |                        |               |
| 261        | 060266           | 1FTSW20P76ED91479   |                   | F-250 4X2 DIESEL CREW CAB, SHORT BED                                | \$ 27,993              | 0.700                       | \$ 19,595              |               |
| 176        | 110014           | 2FABP7BV3AX140915   |                   | CROWN VICTORIA  | \$ 24,469              | 0.800                       | \$ 19,575              |               |
| 71         | 130217           | 1FT7W2A61EEA22479   |                   | F250 UNIT 7202  | \$ 22,660              | 0.860                       |                        |               |
| 72         | 130218           | 1FT7W2A6XEEA22478   |                   | F250 UNIT 7203  | \$ 22,660              | 0.880                       | \$ 19,488              | 2014          |
| 73         | 130219           | 1FT7W2A68EEA22480   |                   | F250 UNIT 7204  | \$ 22,660              | 0.880                       |                        |               |
| 4          | 17039            | 1FMTMF1C88HKC8648   |                   | F-150   | \$ 19,438              | 1.000                       |                        |               |
| 63         | 15279            | 1FTBF2A63FED18471   |                   | F-250 PICK UP TRUCK #8471   | \$ 21,724              | 0.880                       | \$ 19,117              | 2015          |
| 256        | 060140           | 1FMPU15516LA83356   |                   | EXPEDITION 4X2 REAR A/C, PWR WIND/DOORS,                            | \$ 29,843              | 0.630                       |                        |               |
| 257<br>43  | 060141<br>16112  | 1FMPU15536LA83357<br>JTDKDTB36G1135638                      |                   | EXPEDITION 4X2 REAR A/C, PWR WIND/DOORS, PRIUS                      | \$ 29,843<br>\$ 20,683 | 0.630<br>0.900              |                        |               |
| 215        | 060025           | 1FTSW20P16EA04778   |                   | F-250 4X2 CREW CAB 6.0L DIESEL                                      | \$ 25,842              | 0.700                       |                        |               |
| 216        | 060026           | 1FTSW20P98EB44996   |                   | F-250 4X2 CREW CAB 6.0L DIESEL                                      | \$ 25,842              | 0.700                       |                        |               |
| 28         | 16084            | 1FTMF1C82GKE78152   |                   | F-150 UNIT #8152  | \$ 19,866              | 0.900                       |                        |               |
| 64         | 16002            | JTDKDTB39F1113762   | TOYOTA            | PRIUS   | \$ 20,184              | 0.880                       | \$ 17,762              | 2015          |
| 195        | 080274           | 1FTNX20578EC52691   |                   | F 250 UNIT 4034   | \$ 25,222              | 0.700                       |                        |               |
| 16         | 16033            | NM0LE6E79F1201385   |                   | TRANSIT CONNECT VAN   | \$ 19,088              | 0.900                       | \$ 17,179              |               |
| 85         | 140081           | JTDKDTB31E1070386   |                   | PRIUS   | \$ 19,752              | 0.880                       |                        |               |
| 86         | 140082           | JTDKDTB32E1565017   |                   | PRIUS   | \$ 19,752              | 0.860                       |                        |               |
| 87<br>88   | 140083<br>140084 | JTDKDTB39E1564947<br>JTDKDTB34E1070012                      |                   | PRIUS<br>PRIUS #7304  | \$ 19,752<br>\$ 19,752 | 0.860<br>0.860              | \$ 16,987<br>\$ 16,987 |               |
| 238        | 060115           | 1FTSX20506ED91478   |                   | F-250 UTILITY BODY, STD UNIT 5066                                   | \$ 26,397              | 0.630                       | \$ 16,630              |               |
| 141        | 130172           | JTDKDTB30D1048071   |                   | PRIUS #7300   | \$ 19,693              | 0.840                       |                        |               |
| 142        | 130173           | JTDKDTB35D1048258   |                   | PRIUS #7301   | \$ 19,693              | 0.840                       |                        |               |
| 143        | 130174           | JTDKDTB30D1048345   |                   | PRIUS #7302   | \$ 19,693              | 0.840                       |                        |               |
| 144        | 130175           | JTDKDTB33D1048484   | TOYOTA            | PRIUS#7303  | \$ 19,693              | 0.840                       |                        |               |
| 225        | 060040           | 1FTSW20P96EB28586   |                   | F-250 4X2 CREW CAB 6.0L DIESEL                                      | \$ 25,842              | 0.630                       |                        |               |
| 145        | 130183           | 1FTBF2A65DEB91591   |                   | 250 2WD UNIT 785  | \$ 18,995              | 0.840                       |                        |               |
| 230<br>232 |                  | 1FTSX20P56EB77829   |                   | F-250 4X2 SUPERCAB UNIT 739   | \$ 24,979              |                             |                        |               |
|            | 060050<br>060051 | 1FTSX20P76EB77704<br>1FTSX20P06EB77785                      |                   | F-250 4X2 CREW CAB 6.0L DIESEL<br>F-250 4X2 CREW CAB 6.0L DIESEL    | \$ 24,979              |                             |                        |               |
| 233<br>236 |                  | 1FTSX20P06EB77748   |                   |   | \$ 24,979<br>\$ 24,979 |                             |                        |               |
| 240        |                  | 1FMEU62E16UB40979   |                   | EXPLORER 4X2 POLICE UNIT  | \$ 22,068              |                             |                        |               |
|            |                  | 1FMEU62E76UB38086   |                   | EXPLORER 4X2 POLICE UNIT 5043                                       | \$ 22,068              |                             |                        | 2006          |
|            |                  | 1FMEU62E36UB40983   |                   | EXPLORER 4X2 POLICE UNIT  | \$ 22,068              |                             |                        |               |
|            |                  | 1FMEU62EX6UB40978   |                   | EXPLORER 4X2 POLICE UNIT  | \$ 22,068              |                             |                        |               |
| 244        |                  | 1FMEU62EX6UB40981   |                   | EXPLORER 4X2 POLICE UNIT  | \$ 22,068              |                             |                        |               |
|            |                  | 1FMEU62E56UB38085   |                   | EXPLORER 4X2 POLICE UNIT  | \$ 22,068              |                             |                        |               |
| 246        | 060127           | 1FMEU62E96UB38087   |                   | EXPLORER 4X2 POLICE UNIT5038  | \$ 22,068              |                             |                        |               |
| 234        | 060075           | 1FTWF30P86EB70321   |                   | F-350 4X2 SD REGULAR CAB 6.0L DIESEL                                | \$ 24,099              |                             |                        |               |
| 154        | 110012           | 3FAHP0HG8BR144825   |                   | FUSION  | \$ 17,805              |                             |                        |               |
|            | 110013           | 3FAHP0HGXBR144826   |                   | FUSION  | \$ 17,805              |                             |                        |               |
|            |                  | RETMETOWODECERSON   | EORD              | E150 #2301  | 9 18 077               | n 00n                       | S 14.052               |               |
| 118        | 130128           | 1FTMF1CM2DFC58768   |                   | F150 #2301<br>IE-350 4X2 SUPERCAB 6 0L DIESEL TOW PCKG              | \$ 16,877<br>\$ 23,383 |                             |                        |               |
|            | 130128<br>060032 | 1FTMF1CM2DFC58768<br>1FTWF30P26EB67608<br>1FTWF30P86EA37963 | FORD              |   | \$ 23,383              | 0.630                       | \$ 14,731              | 2006          |



| CITY O     | F KEY WEST A     | UTO SCHEDULE                           | Auto CAT Property C | Coverage - Depreciated MYM   | \$ 19,241,090          |                             | \$ 14,921,262        | 78%           |
|------------|------------------|--|---------------------|--|------------------------|-----------------------------|----------------------|---------------|
| Unit#      | Department       | Full VIN                               | Make                | Model and Description  | Acquisition<br>Value   | Depreciation<br>MYM 7-10-17 | Actual Cash<br>Value | Year<br>Built |
| 219        | 060031           | 1FTWF30P36EB70324                      |                     | F-350 4X2 SD REGULAR CAB 6.0L DIESEL                               | \$ 23,203              | 0.630                       | \$ 14,618            | 2000          |
| 117        | 130127           | 1FTMF1CMXDFC66648                      |                     | F-150 #7201  | \$ 16,462              |                             |                      | 2013          |
| 204<br>217 | 070162<br>060029 | 1FTRX12W87FB76165<br>1FTWF30P36EB38831 |                     | F150 EXT CAB, V8 AUTOMATIC<br>F-350 4X2 SD REGULAR CAB 6.0L DIESEL | \$ 22,033<br>\$ 22,635 | 0.650<br>0.630              |                      | 2007          |
| 262        | 060267           | 1FBSS31L66DA90693                      |                     | E-350 PASSENGER VAN, PARTITION, REAR/SID                           | \$ 20,291              |                             |                      | 200           |
| 247        | 060128           | 1FMEU62E56UB40984                      |                     | EXPLORER 4X2 (UNMARKED) POLICE UNIT                                | \$ 20,133              | 0.700                       |                      | 200           |
| 190        | 070165           | 1FTRX12W18FA04836                      |                     | F-150 4X2, WHITE UNIT 5088   | \$ 20,048              | 0.700                       |                      | 200           |
| 263        | 060335           | 2G1WS551769403287                      |                     | IMPALA (UNMARKED)-POLICE PACKAGE 3.9 V6                            | \$ 19,564              | 0.700                       |                      |               |
| 149        | 120090           | 1FTMF1CF9CFC60923                      |                     | F150 PICKUP UNIT 2101  | \$ 16,583              |                             | \$ 13,598            | 201           |
| 286        | 040084           | 1FDWW36S14EC95410                      |                     | CREW CAB WITH STAKE BODY & LIFT                                    | \$ 23,500              | 0.550                       |                      | 200           |
| 196        | 080275           | 1FTNE24W78DA03984                      |                     | ECONLINE VAN UNIT 7089   | \$ 18,399              | 0.700                       |                      |               |
| 273<br>214 | 050126<br>060024 | 1FTNX20555EC07373<br>1FTSE34LX6HA99338 |                     | F-250<br>E-350 SD CARGO VAN 5.4L V-8, VINYL FLR                    | \$ 18,378<br>\$ 18,363 | 0.700<br>0.700              |                      |               |
| 213        | 060024           | 1FMEU62E36UA52032                      |                     | EXPLORER SPEC# 16 MIDSIZE UTILITY 4X2                              | \$ 20.178              |                             |                      |               |
| 35         | 060023           | 1FMEU62E56UA93035                      |                     | EXPLORER SPEC# 16 MIDSIZE UTILITY 4X2                              | \$ 20,178              | 0.630                       |                      | _             |
| 237        | 060114           | 1FTSS34L06DA67305                      |                     |  | \$ 19,132              | 0.630                       |                      |               |
| 255        | 060138           | 1FMEU62E88UB40977                      |                     | EXPLORER 4X2 AM/FM/CD, A/C, PWR WIN/DOOR                           |                        | 0.630                       |                      |               |
| 320        | 10215            | 1GDJH1CPWJ517643                       | GMC                 | FLATBED W/16' DUMP TRUCK   | \$ 29,225              | 0.400                       | \$ 11,690            | 199           |
| 224        | 060039           | 1FBNE31LX6HA80312                      |                     | E350 XL SUPER DUTY WAGON 5.4L V8                                   | \$ 18,541              | 0.630                       | \$ 11,681            | 200           |
| 231        | 060048           | 1FTSE34L96HA99329                      |                     | E-350 SD CARGO VAN 5.4L V-8, UNIT 719                              | \$ 18,363              | 0.630                       |                      | 200           |
| 288        | 040148           | 1FTNW20L64ED69335                      |                     | F250 CREW CAB HEAVY DUTY PICKUP UNIT 726                           | \$ 20,698              | 0.550                       |                      |               |
| 248        | 060129<br>15274  | 1FTRX12W86NB52677                      |                     | F150 4X2 EXTENDED CAB 4.6 UNIT 763                                 | \$ 17,890<br>\$ 12,649 | 0.630                       |                      | 200           |
| i0<br>i2   | 140089           | 406EB1920GA036584<br>4XBB53632EA012071 |                     | TRAILER 8.5 X 19<br>Boat Trailer                                   |                        | 0.880<br>0.860              |                      | 201           |
| 226        | 060043           | 1FTSS34L26HA87855                      | King                | E350 SD SUPER CARGO VAN UNIT 750                                   | \$ 12,850<br>\$ 17,516 | 0.630                       |                      | 200           |
| 274        | 050127           | 1FTNX20535EC07372                      |                     | F-250 FOR MARINE UNIT  | \$ 18,378              | 0.600                       |                      | 200           |
| 227        | 060044           | 1FTSS34L76HA35900                      |                     | E350 SD SUPER CARGO VAN 5.4L V8 UNIT 761                           | \$ 17,202              | 0.630                       |                      | 200           |
| 264        | 050022           | 1FBSS31L65HA98431                      | Ford                | E-350 FIFTEEN PASSENGER VAN UNIT 748                               | \$ 18,017              | 0.600                       | \$ 10,810            | 200           |
| 189        | 070164           | 1FMCU02Z38KB33263                      | Ford                | ESCAPE SUV, AUTOMATIC TRANS UNIT 3066                              | \$ 15,248              | 0.700                       | \$ 10,674            | 200           |
| 289        | 040150           | 1FTNX20L34EC94493                      | FORD                | F250 EXTENDED CAB PICKUP UNIT 714                                  | \$ 19,122              | 0.550                       | \$ 10,517            | 200           |
| 90         | 040151           | 1FTNX20L14EC74095                      |                     | F250 EXTENDED CAB PICKUP UNIT 708                                  | \$ 19,122              | 0.550                       |                      | 200           |
| 285        | 030326           | 1FTNW20L24EA26974                      |                     | F250 PICK-UP TRUCK, CREW-CAB,4X2                                   | \$ 18,997              | 0.550                       |                      |               |
| 201        | 070041           | 1FTRX12W07NA29599                      |                     | F150 4X2 S/C 4.6L V8 ENGINE, OXF. WHITE,                           | \$ 15,831              | 0.650                       |                      | 200           |
| 222        | 060034           | 1FTRF12W36KB40974                      |                     | F150 4X2 STYLESIDE REG CAB 4.6L V-8                                | \$ 16,247              | 0.630                       |                      | 200           |
| 280        | 060046<br>060028 | 1FTRF12W56KB41060<br>1FTPX125X5NC08633 |                     | F150 4X2 STYLESIDE REG UNIT 736<br>F150 4X2 STYLESIDE UNIT 314     | \$ 16,247<br>\$ 16,932 | 0.630<br>0.600              |                      | 200<br>200    |
| 270        | 050045           | 1FTRX12W65FA70536                      |                     | F-150 4X2 1/2 TON, EX CAB UNIT 878                                 | \$ 16,923              | 0.600                       |                      |               |
| 268        | 050040           | 1FTRX12W35NA99174                      |                     | F-150 4X2 1/2 TON, EXTENDED CAB UPGRADE                            | \$ 16,920              | 0.600                       |                      | 200           |
| 269        | 050043           | 1FTRX12W15NA99173                      |                     | F-150 4X2 1/2 TON, EXTENDED CAB UPGRADE                            | \$ 16,920              | 0.600                       |                      | _             |
| 249        | 060130           | 1FTVX12546NB52679                      |                     | F150 4X2 EXTENDED CAB 4.6L V8 LONG BED                             | \$ 15,933              | 0.630                       |                      |               |
| 250        | 060132           | 1FTVX12546NB52682                      | FORD                | F150 (FMT) 4X2 EXT. CAB 4.6L V8 LONG BED                           | \$ 15,933              | 0.630                       | \$ 10,038            |               |
| 251        | 060133           | 1FTVX12596NB52676                      | FORD                | F150 (FMT) 4X2 EXT. CAB 4.6L V8 LONG BED                           | \$ 15,933              | 0.630                       | \$ 10,038            | 200           |
| 253        | 060136           | 1FTVX12526NB52678                      | FORD                | F150 4X2 EXTENDED CAB 4.6L V8 LONG BED                             | \$ 15,933              | 0.630                       |                      | 200           |
| 254        | 060137           | 1FTVX12576NB52675                      |                     | F150 4X2 EXTENDED CAB 4.6L V8 LONG BED                             | \$ 15,933              | 0.630                       |                      | 200           |
| 260        | 060144           | 1FTVX12526NB52681<br>53BLTEB29HU025243 |                     | F150 (FMT) 4X2 EXT. CAB 4.8L V8 LONG BED<br>TRAILER                | \$ 15,933              | 0.630                       |                      |               |
| 203        | 17060<br>070155  | 1FTRF12247KD41717                      | Ford                | F150, REG CAB, V6, AUTO TRANS                                      | \$ 9,895<br>\$ 14,870  | 1.000<br>0.650              | \$ 9,895<br>\$ 9,666 | 201           |
| 206        | 070166           | 1FTRF12267KD41717                      |                     | F-150 REG CAB, V6, AUTO TRANS                                      | \$ 14,870              | 0.650                       |                      | 200           |
| 208        | 070177           | 1FTRF12287KD41719                      |                     | F-150 REG CAB, V6, AUTO TRANS                                      | \$ 14,870              | 0.650                       |                      |               |
| 205        | 070163           | 1FTRF12237KD53504                      |                     | F150, REG CAB, V6, AUTO TRANS                                      | \$ 14,491              | 0.650                       |                      |               |
| 223        | 060038           | 1FTRF12216NA01857                      |                     | F150 4X2 STYLESIDE REG CAB 4.2L V8                                 | \$ 14,911              | 0.630                       |                      |               |
| 228        | 060045           | 1FTRF12296NA19717                      | FORD                | F150 4X2 STYLESIDE REG UNIT 724                                    | \$ 14,911              | 0.630                       | \$ 9,394             |               |
| 287        | 040147           | 1FTNF20L94ED24230                      |                     | F-250 HEAVY-DUTY PICKUP UNIT 704                                   | \$ 17,030              | 0.550                       |                      |               |
| 324        |                  | 1WC200J24L3019577                      |                     | Boom Trailer   | \$ 23,000              |                             |                      |               |
| 200        | 060145           | 1FMYU02Z07KA49695                      |                     | ESCAPE XLS 4CYL. AUTOMATIC   | \$ 13,964              |                             |                      |               |
| 271        | 050084           | 1FTRF12W35NB39899                      |                     | F-150 REGULAR / STANDARD CAB 4X2, 4.6L V                           | \$ 14,855              |                             |                      |               |
| 272        | 050086<br>060134 | 1FTRF12W85NB39901<br>1FMYU02Z66KD53760 |                     |  | \$ 14,855<br>\$ 13,964 |                             |                      |               |
| 252<br>268 |                  | 1FTRF12W65NA96059                      |                     | ESCAPE 4X2 HOUR METER, A/C, AUTO<br>F-150 LONG BED P/U             | \$ 13,904              |                             |                      |               |
| 310        |                  | 1WC200L2323048841                      |                     | 24' HAZMAT TRAILER BID #004-02                                     | \$ 21,927              |                             |                      |               |
| 281        | 060037           | 1FTRF12W05NA87907                      |                     | F150 4X2 STYLESIDE REG CAB 4.6L V8                                 | \$ 14,504              |                             |                      |               |
| 282        | 060042           | 1FTRF12W35NB58908                      |                     | F150 4X2 STYLESIDE REG UNIT 729                                    | \$ 14,450              |                             |                      |               |
| 56         | 15210            | 1HD1FHM16FB655215                      | HARLEY DAVIDSON     | FLHP MC-1  | \$ 9,495               | 0.900                       | \$ 8,546             | 201           |
| 07         | 15211            | 1HD1FHM12FB654496                      |                     |  | \$ 9,495               |                             |                      |               |
| 279        | 060027           | 1FTRF12W15NB54613                      |                     | F150 4X2 STYLESIDE REG UNIT 301                                    | \$ 14,190              |                             |                      |               |
| 265        | 050024           | 1FTNE24L25HA98433                      |                     | E-250 CARGO VANS UNIT 760  | \$ 13,890              |                             |                      |               |
| 259        | 060143           | 1FTNE24W86DA67304                      |                     | E-250 CARGO VAN A/C, LIMITED SLIP, HOUR                            | \$ 13,040              |                             |                      |               |
| 319        | 000097           | 1GCGC24RXYR11429                       |                     | 3/4 TON FLEETSIDE PICKUP V8  | \$ 19,913              |                             |                      |               |
| 278        | 060021<br>060022 | 1FTRF12266NA54165                      |                     | F150 4X2 STYLESIDE REG CAB 4.2L V8                                 | \$ 13,100              |                             |                      |               |
| 212        |                  | 1FTRF12286KB27215                      |                     | F-150 4X2 REG CAB 4.0 V-8 ENGINE, AUTO                             | \$ 12,015<br>\$ 12,185 |                             |                      |               |
| 267        | 050026           | 1FTRF12245NA96056                      | FURD                | F-150 REGULAR/STANDARD CAB P/U UNIT 325                            | \$ 12,165              | 0.600                       | <b>⇒</b> 1,299       | 2005          |



|  | O YIK | F KEY WEST A | NUTO SCHEDULE              | Auto CAT Property | Coverage - Depreciated MYM            | \$ | 19,241,090 |       | \$ | 14,921,262 |            |
|--|-------|--------------|----------------------------|-------------------|---------------------------------------|----|------------|-------|----|------------|------------|
| 3030251   TFINF20J38ED86727   FORD   F-250 34 TON HO PICK UP TRUCK AV2   \$ 15,900   0.450   \$ 7,198   3030254   TFINF20J38ED8727   FORD   F-250 34 TON HO PICK UP TRUCK AV2   \$ 15,900   0.450   \$ 7,198   3030256   TFINF2DJ38ED85728   FORD   F-250 34 TON HO PICK UP TRUCK AV2   \$ 15,900   0.450   \$ 7,198   3030256   TFINF2DJ38ED85728   FORD   F-250 34 TON HO PICK UP TRUCK AV2   \$ 15,900   0.450   \$ 7,198   3030256   TFINF2DJ38ED85728   FORD   F-250 34 TON HO PICK UP TRUCK AV2   \$ 15,900   0.450   \$ 7,198   3030236   TFINF2DJ38ED85728   FORD   F-250 34 TON HO PICK UP TRUCK AV2   \$ 15,900   0.450   \$ 7,198   3030236   TFINF2DJ38ED85728   FORD   GEODALINA  | Init# | Department   | Full VIN                   | Make              | Model and Description                 |    |            |       |    |            | Yea<br>Bui |
| 3032254   TFIN*20L4SED58722   FORD   | 76    | 050157       | 1FTRF12285KF14247          | FORD              |                                       | \$ | 12,165     | 0.600 | \$ | 7,299      | 2          |
| 303286   TFINE JURS JEBS 728 FORD  | 11    |              |                            |                   |                                       | \$ |            |       |    |            | - 2        |
| 190238   1FTRE 14W03HB337F   FORD  | 2     |              | 1FTNF20L43ED58722          | FORD              | F-250 3/4 TON HD PICK UP TRUCK 4X2    | \$ | 15,990     | 0.450 | \$ | 7,196      |            |
| 130223   SVJ6FD2229EL000479   KAUPMAN   Trailer   \$ 6,700   0.880   \$ 5,839  | 3     |              | 1FTNF20L63ED58723          | FORD              | F-250 3/4 TON HD PICK UP TRUCK 4X2    | \$ | 15,990     | 0.450 | \$ | 7,198      |            |
| 18221  | 8     | 030328       | 1FTRE14W03HB83578          | FORD              | ECONOLINE VAN (CARGO VAN UNIT 727     | \$ | 14,775     |       |    | 6,649      |            |
| SB0402   MVC200E2IS018989   WELLS CARSO   Boom Trailer   \$   14,000   0.400   \$   5,800  |       | 130223       | 5VGFD2229EL000479          | KAUFMAN           | Trailer                               | \$ | 6,790      | 0.860 | S  | 5,839      | П          |
| SB0402   MVC200E2*LI3018984   WELLS CARSO   Boom Trailer   \$ 14,000   0.400   \$ 5,800   0.30261   2FTEF172X3CA96508   FORD   F-156 PICKUP UNIT 320   \$ 11,996   0.450   \$ 5,388   0.30288   2FTEF172X3CB00000   FORD   F-156 PICKUP UNIT 320   \$ 11,996   0.450   \$ 5,388   0.30288   2FTEF172X3CB00000   FORD   F-156 PICKUP UNIT 316   \$ 11,996   0.450   \$ 5,388   0.30283   TS888X2438M9C2418   Unknown   TANDEM XLUE MOTORCYCLE TRAILER 8.6X24   \$ 7,350   0.700   \$ 6,151   0.30283   TS888X2438M9C2418   Unknown   TANDEM XLUE MOTORCYCLE TRAILER 8.6X24   \$ 7,350   0.700   \$ 4,875   0.30283   TS888X2438M9C2418   Unknown   TANDEM XLUE MOTORCYCLE TRAILER 8.6X24   \$ 7,350   0.700   \$ 4,875   0.3028   TS888X2438M9C2418   Unknown   TRAILER 8.5 X 16* KW BIGHT   \$ 5,370   0.800   \$ 4,752   0.302   0.3028   TRAILER 8.5 X 16* KW BIGHT   \$ 5,370   0.800   \$ 4,752   0.302   0.3028   0.302   | 7     | 15221        | 1FDXE45P681DB59764         | FORD              | USED AMBULANCE MEDT #9764             | \$ | 8,209      | 0.700 | S  | 5,746      | Г          |
| 030286   2FTFFF17213CASE689 FORD   | )     | 880401       | 1WC200E25L3019596          | WELLS CARGO       | Boom Trailer                          | \$ | 14,000     | 0.400 | \$ | 5,600      | Т          |
| 030206   2FTEF172X3CB00000 FORD  | 3     | 880402       | 1WC200E21L3019594          | WELLS CARGO       |                                       | \$ | 14,000     | 0.400 | \$ | 5,600      | Т          |
| TSSB8724389M82418 Unknown  |       | 030261       | 2FTRF17213CA95698          | FORD              | F-150 PICKUP UNIT 320                 | \$ | 11,996     | 0.450 | S  | 5,398      | Г          |
| 1010094   TGCCS14W418228828   CHEVROLET   S-10 COMPACT PICKUP TRUCK   S 12,176   0.400   S 4,782   16105   SVGFD2225GL00437   KAUFMAN   TRAILER R.S. X 16" KW BIGHT   S 5,770   0.880   S 4,725   16267   SVGFD2225GL00437   KAUFMAN   TRAILER R.S. X 16" KW BIGHT   S 5,770   0.880   S 4,726   16009   SSBLTEB2XGJ020308   LOOK   TRAILER R.S. X 20" EWKF85X   S 4,925   0.900   S 4,433   16009   TVGHD18248B040287   ALUMA   TAADEM TRAILER R.S. X 20" EWKF85X   S 4,925   0.900   S 4,433   16100   TWVGHD18248B040287   ALUMA   TAADEM TRAILER R.S. X 20" EWKF85X   S 4,925   0.900   S 4,433   16100   TWVGHD18248B040287   ALUMA   TAADEM TRAILER R.S. X 20" EWKF85X   S 4,925   0.900   S 4,433   16100   TWVGHD18248B040287   ALUMA   TAADEM TRAILER R.S. X 20" EWKF85X   S 2,800   0.700   S 4,375   16100   TWVGHD1824B040287   ALUMA   TAADEM TRAILER R.S. X 20" EWKF85X   S 4,925   0.900   S 4,375   16100   TWVGHD1824B040287   ALUMA   TAADEM TRAILER R.S. X 20" EWKF85X   S 2,800   0.900   S 3,578   16100   TWVGHD1824B040287   ALUMA   TAADEM TRAILER R.S. X 20" EWKF85X   S 3,975   0.900   S 3,578   130040   SSMBE144DD103301   DIAMOND CARGO CUSTOM TRAILER R.Y.14   S 4,000   0.820   S 3,280   140022   SSBLTEAZXEU010697   Unknown   | ,     | 030266       | 2FTRF172X3CB00090          | FORD              | F-150 PICKUP UNIT 316                 | S  | 11,996     | 0.450 | S  | 5,398      | Г          |
| 15105   SVSFD2225GL004337   KAUPMAN   TRAILER   \$ 5.280   0.900   \$ 4.752  |       | 080268       | 1S986X2438M982418          | Unknown           | TANDEM AXLE MOTORCYCLE TRAILER 8.6X24 | \$ | 7,359      | 0.700 | \$ | 5,151      | Т          |
| 15287  | ,     | 010094       | 1GCCS14W418226282          | CHEVROLET         | S-10 COMPACT PICKUP TRUCK             | \$ | 12,176     | 0.400 | \$ | 4,870      | T          |
| 15287  |       | 16105        | 5VGFD2225GL004337          | KAUFMAN           | TRAILER                               | \$ | 5,280      | 0.900 | S  | 4,752      | t          |
| 16099   S3BLTEE2XGUD20308   LOOK   |       | 15287        |                            |                   | TRAILER 8.5' X 16' KW BIGHT           | S  | 5.370      | 0.880 | S  | 4,726      | T          |
| 18100  |       | 16099        | 53BLTEB2XGU020308          | LOOK              | TRAILER 8X5 X 20' EWKF85X             | S  | 4.925      | 0.900 | S  | 4.433      | T          |
| 17085  |       | 070185       | 1YGHD18248B046287          | ALUMA             | TANDEM TRAILER FOR HYDRO-TEK          | \$ |            | 0.700 | \$ | 4,375      | t          |
| 17085   53BLTEA23JU025679   LOOK   TRAILER   \$ 3,399   1.000   \$ 3,399   1.000   \$ 3,399   1.000   \$ 3,399   1.000   \$ 3,399   1.000   \$ 3,399   1.000   \$ 3,399   1.000   \$ 3,290   1.000   \$ 2,203   \$ 3,227   1.0840   \$ 2,711   \$ 3,227   1.0840   \$ 2,271   \$ 3,227   1.0840   \$ 2,271   \$ 3,227   1.0840   \$ 2,271   \$ 3,227   1.0840   \$ 2,271   \$ 3,227   1.0840   \$ 2,271   \$ 3,227   1.0840   \$ 2,271   \$ 3,227   1.0840   \$ 2,271   \$ 3,227   \$ 3,247   \$ 3,227   \$ 3,247   \$ 3,227   \$ 3,247   \$ 3,227   \$ 3,247   \$ 3,227   \$ 3,247   \$ 3,227   \$ 3,247   \$ 3,227   \$ 3,247   \$ 3,227   \$ 3,247   \$ 3,227   \$ 3,247   \$ |       | 16100        | 16VEX1823/G3046965         | BIG TEX           | UTILITY TRAILER 18'                   | \$ | 3.975      | 0.900 | S  | 3,578      | t          |
| 130040   53NBE1414D1010361   DIAMOND CARGO   CUSTOM TRAILER 7X14   \$ 4,000   0.820   \$ 3,280     140022   53BLTEAZXEUD10807   Unknown   Unlity Trailer   \$ 3,399   0.860   \$ 2,023     130037   53NBE1429D1010364   DIAMOND   CARSO TRAILER 7X14   \$ 3,227   0.840   \$ 2,711     130038   53NBE1427D1010383   DIAMOND   CARSO CUSTOM TRAILER 7X14   \$ 3,227   0.840   \$ 2,711     130039   53NBE1427D1010382   DIAMOND   CARSO CUSTOM TRAILER 7X14   \$ 3,227   0.840   \$ 2,711     130039   53NBE1425D1010362   DIAMOND   CARGO CUSTOM TRAILER 7X14   \$ 3,227   0.840   \$ 2,711     130039   53NBE1414HD023361   LOOK   TRAILER 7X14   \$ 3,227   0.840   \$ 2,711     15049   RIKRSA43A4FA119882   YAMAHA   ZUMA 50 SCOOTER #9862   \$ 2,827   0.880   \$ 2,489     15085   RIKRSA43A4FA119882   YAMAHA   SCOOTER #9862   \$ 2,827   0.880   \$ 2,488     130269   Unknown   TRAILER 6 X 12 SINGLE AXEL   \$ 2,773   0.840   \$ 2,329     16193   53BLTEA14HD023361   LOOK   TRAILER   \$ 2,499   0.880   \$ 2,329     16193   53BLTEA14HD023361   LOOK   TRAILER 6 X 12 SINGLE AXEL   \$ 2,773   0.840   \$ 2,329     16193   53BLTEA14HD023361   LOOK   TRAILER 6 X 12 SINGLE AXEL   \$ 2,773   0.840   \$ 2,329     16193   53BLTEA14HD023361   LOOK   TRAILER 6 X 12 SINGLE AXEL   \$ 2,773   0.840   \$ 2,329     16193   53BLTEA14HD023361   LOOK   TRAILER 6 X 12 SINGLE AXEL   \$ 2,773   0.840   \$ 2,329     16193   53BLTEA14HD023361   LOOK   TRAILER 6 X 12 SINGLE AXEL   \$ 2,279   0.880   \$ 2,190     1700369   RIKRSA43A5CA111961   YAMAHA   MOPED ICE3   \$ 2,390   0.860   \$ 2,080     1700369   RIKRSA43A5CA111961   YAMAHA   MOPED ICE3   \$ 2,372   0.880   \$ 2,080     1700369   RIKRSA43A5CA111961   YAMAHA   MOPED ICE3   \$ 3,000   0.860   \$ 2,080     1700369   RIKRSA43A5CA111961   YAMAHA   MOPED ICE3   \$ 3,000   0.860   \$ 2,080     1700369   RIKRSA43A5CA111961   YAMAHA   MOPED ICE3   \$ 3,000   0.860   \$ 2,080     1700360   RIKRSA43A5CA111961   YAMAHA   MOPED ICE3   \$ 3,000   0.860   \$ 2,080     1700360   RIKRSA43A5CA111961   YAMAHA   MOPED ICE3   \$ 3,000   0.860   \$ 2,080     1700360   RIKRSA43A   |       | 17065        | 53BLTEA23JU025679          | LOOK              | TRAILER                               |    | 3.399      | 1.000 | S  |            | t          |
| 140022   S3BLTEA2XEU010897   Unknown   Utility Trailer   \$ 3,399   0.860   \$ 2,923   130037   S3NBE142P01010384   DIAMOND   CARSO TRAILER 7X14   \$ 3,227   0.840   \$ 2,711   130039   S3NBE142P01010383   DIAMOND   CARSO CUSTOM TRAILER 7X14   \$ 3,227   0.840   \$ 2,711   130039   S3NBE1425D1010382   DIAMOND   CARSO CUSTOM TRAILER 7X14   \$ 3,227   0.840   \$ 2,711   17064   S3BTEAL14HU023361   LOOK   TRAILER 7X14   \$ 3,227   0.840   \$ 2,711   17064   S3BTEAL14HU023361   LOOK   TRAILER 7X14   \$ 2,499   1.000   \$ 2,4  |       |              |                            |                   |                                       | _  |            |       |    |            | t          |
| 130037     53NBE142PD1010384   DIAMOND   CARGO TRAILER 7X14     \$ 3,227   0.840   \$ 2,711   130038   53NBE142PD1010383   DIAMOND   CARGO CUSTOM TRAILER 7X14   \$ 3,227   0.840   \$ 2,711   130038   53NBE142PD1010382   DIAMOND   CARGO CUSTOM TRAILER 7X14   \$ 3,227   0.840   \$ 2,711   17084   53BE1425D1010382   DIAMOND   CARGO CUSTOM TRAILER 7X14   \$ 3,227   0.840   \$ 2,711   17084   53BE1425D1010382   DIAMOND   CARGO CUSTOM TRAILER 7X14   \$ 3,227   0.840   \$ 2,711   17084   53BE142L14HU023381   LOOK   TRAILER   \$ 2,499   1.000   \$ 2,499   15049   RKRSA43AFA119862   YAMAHA   ZUMA 50 SCOOTER #8982   \$ 2,827   0.880   \$ 2,488   130289   Unknown   TRAILER 8 X 12 SINGLE AXEL   \$ 2,773   0.840   \$ 2,329   16193   53BLTEA14HU023381   LOOK   TRAILER 8 X 12 SINGLE AXEL   \$ 2,773   0.840   \$ 2,329   16193   53BLTEA14HU023381   LOOK   TRAILER   ROOK   TRAILER   \$ 2,499   0.880   \$ 2,199   0.300441   1ZJBA28383M016645   CONTINENTAL   BOAT TRAILER FOR FA# 030440   \$ 4,800   0.450   \$ 2,160   0.30441   1ZJBA28383M016645   CONTINENTAL   BOAT TRAILER FOR FA# 030440   \$ 4,800   0.450   \$ 2,160   0.70133   HITK5101200002007   HITCH KING   WATER TRAILER, 2AXLE   \$ 3,200   0.650   \$ 2,087   0.30032   4YNBN20213C016789   ANDERSON   TRAILER 6 TON, 20 FOOT   \$ 3,899   0.450   \$ 1,829   0.30032   4YNBN20213C016789   ANDERSON   TRAILER 6 TON, 20 FOOT   \$ 3,899   0.450   \$ 1,755   0.10162   4FPUB141X2G080229   PACE   7 X 14 CARGO TRAILER 5000 LBS, GVW   \$ 3,484   0.400   \$ 1,394   0.500380   1ZJBS18165M035548   CONTINENTAL   BOAT TRAILER 6 TON, 20 FOOT   \$ 3,899   0.450   \$ 1,556   0.0009   TRAILER 6 TON, 20 FOOT   \$ 3,899   0.450   \$ 1,556   0.0009   TRAILER 6 TON, 20 FOOT   \$ 3,899   0.450   \$ 1,556   0.0009   TRAILER 6 TON, 20 FOOT   \$ 3,899   0.450   \$ 1,556   0.0009   TRAILER 6 TON, 20 FOOT   \$ 3,899   0.450   \$ 1,556   0.0009   TRAILER 6 TON, 20 FOOT   \$ 3,899   0.450   \$ 1,556   0.0009   TRAILER 6 TON, 20 FOOT   \$ 3,899   0.450   \$ 1,556   0.0009   TRAILER 6 TON, 20 FOOT   \$ 3,899   0.450   \$ 1,556   0.0009   TRAILER 6 TON, 20 FOO   | _     |              |                            |                   |                                       | _  |            |       |    |            | ۰          |
| 130038   |       |              |                            |                   |                                       | _  |            |       |    |            | ۰          |
| 130039   |       |              |                            |                   |                                       | 3  |            |       |    |            | ۰          |
| 17084   53BTEAL14HU023361   LOOK   TRAILER   \$ 2,499   1.000   \$ 2,499   1.000   \$ 2,499   1.000   \$ 2,499   1.000   \$ 2,499   1.000   \$ 2,499   1.000   \$ 2,499   1.000   \$ 2,499   1.000   \$ 2,488   1.000   RKRSA43A4FA119882 YAMAHA   ZUMA 50 SCOOTER #9862   \$ 2,827   0.880   \$ 2,488   1.000   \$ 2,488   1.000   \$ 2,827   0.880   \$ 2,488   1.000   \$ 2,490   1.000   \$ 2,490   1.000   \$ 2,490   1.000   \$ 2,490   1.000   \$ 2,329   1.000   \$ 2,329   1.000   \$ 2,490   1.000   \$ 2,329   1.000   \$ 2,490   1.000   \$ 2,329   1.000   \$ 2,490   1.000   \$ 2,329   1.000   \$ 2,490   1.000   \$ 2,329   1.000   \$ 2,490   1.000   \$ 2,  |       |              |                            |                   |                                       | 3  |            |       |    |            | ۰          |
| 15049   RKRSA43A4FA119862   YAMAHA   ZUMA 50 SCOOTER #9862   \$ 2,827   0.880   \$ 2,488       15085   RKRSA43A2FA120170   YAMAHA   SCOOTER- GREEN #170   \$ 2,827   0.880   \$ 2,488       130269   Unknown   TRAILER 6 X 12 SINGLE AXEL   \$ 2,773   0.940   \$ 2,329       16183   53BLTEA14HU023361   LOOK   TRAILER   |       |              |                            |                   |                                       |    |            |       |    |            | ۰          |
| 15085   RKRSA43A2FA120170   YAMAHA   SCOOTER-GREEN #170   \$ 2,827   0.880   \$ 2,488   130269   Unknown   TRAILER 6 X 12 SINGLE AXEL   \$ 2,773   0.840   \$ 2,329   16183   \$53BLTEA14HU023361   LOOK   TRAILER   \$ 2,499   0.880   \$ 2,199   0.30441   1ZJBA28393M016645   CONTINENTAL   BOAT TRAILER FOR FA# 030440   \$ 4,800   0.450   \$ 2,160   120089   RKRSA43A5CA111961   YAMAHA   MOPED ICES   \$ 2,372   0.880   \$ 2,087   070133   HITK5101200092007   HITCH KING   WATER TRAILER, 2AXLE   \$ 3,200   0.650   \$ 2,080   100056   RFCRD10459Y669432   PIERSPEED   LASER R51 SCOOTER (BLUE)   \$ 2,286   0.800   \$ 1,829   0.30232   4YNBN20213C016789   ANDERSON   TRAILER 6 TON, 20 FOOT   \$ 3,899   0.450   \$ 1,755   0.10162   4FPUB141X2G080229   PACE   7' X 14' CARGO TRAILER 5000 LBS, GVW   \$ 3,484   0.400   \$ 1,394   0.50260   1ZJBS18165M035548   CONTINENTAL   BOAT TRAILER 5000 LBS, GVW   \$ 3,484   0.400   \$ 1,056   16090   1ZJBB1519FM092803   Continental   Trailer 16' Falvanized   \$ 1,008   0.880   \$ 887   0.60168   MODEL# TT-12EPB   THEIMAN   TOPLIFTER SERIES LIFTGATE   \$ 1,967   0.400   \$ 787   0.01173   1ZJBA21291M005353   CONTINENTAL   ALUMINUM BOAT TRAILER W/TANDEM AX   1,850   0.400   \$ 787   0.30258   5A5US1212212200056   MIDWEST   SINGLE-AXLE LAWN TRAILER   \$ 1,445   0.400   \$ 578   140070   3LNI-M28747R611690   LINCOLN   MKZ   \$ 1 1,000   \$  |       |              |                            |                   |                                       | _  |            |       |    |            | ۰          |
| 130269   |       |              |                            |                   |                                       | _  |            |       |    |            | ۰          |
| 16193   53BLTEA14HU023361   LOOK   TRAILER   \$ 2,499   0.880   \$ 2,199   |       |              | Tura Cortica El Prizo I Po |                   |                                       |    |            |       | _  |            | ۰          |
| 12JBA28393M016645   CONTINENTAL   BOAT TRAILER FOR FA# 030440   \$ 4,800   0.450   \$ 2,160     120089   RKRSA43A5CA111081   YAMAHA   MOPED ICE3   \$ 2,372   0.880   \$ 2,087     1070133   HITK5101200092007   HITCH KING   WATER TRAILER, 2AXLE   \$ 3,200   0.650   \$ 2,080     100056   RFCRD104507660432   PIERSPEED   LASER R51 SCOOTER (BLUE)   \$ 2,286   0.800   \$ 1,829     1030232   4YNBN20213C016789   ANDERSON   TRAILER 6 TON, 20 FOOT   \$ 3,899   0.450   \$ 1,755     1010162   4FPUB141X2G060229   PACE   7 X 14' CARGO TRAILER 5000 LBS. GVW   \$ 3,484   0.400   \$ 1,394     1050260   1ZJBS15195M035548   CONTINENTAL   BOAT TRAILER   \$ 1,760   0.600   \$ 1,056     16080   1ZJBS1519FM092803   Continental   Trailer 16' Falvanized   \$ 1,008   0.880   \$ 887     1060106   MODEL# TT-12EPB   THEIMAN   TOPLIFTER SERIES LIFTGATE   \$ 1,967   0.400   \$ 787     1010173   1ZJBA21291M005353   CONTINENTAL   ALUMINUM BOAT TRAILER W/TANDEM AX   \$ 1,850   0.400   \$ 740     40080   1ZJBS21124M025692   CONTINENTAL   BOAT TRAILER W/TANDEM AX   \$ 1,850   0.400   \$ 740     40080   1ZJBS21124M025692   CONTINENTAL   BOAT TRAILER W/TANDEM AX   \$ 1,850   0.400   \$ 740     40080   1ZJBS21124M025692   CONTINENTAL   BOAT TRAILER W/TANDEM AX   \$ 1,850   0.400   \$ 740     40080   1ZJBS114184178133   CONTINENTAL   BOAT TRAILER W/TANDEM AX   \$ 1,850   0.400   \$ 740     40080   1ZJBS114184178133   CONTINENTAL   BOAT TRAILER W/TANDEM AX   \$ 1,850   0.400   \$ 740     40080   1ZJBS1141841784133   CONTINENTAL   BOAT TRAILER W/TANDEM AX   \$ 1,850   0.400   \$ 7578     140070   3LNI-M28T47R611690   LINCOLN   M/KZ   \$ 1 1.000   \$ 1 1 1.000  |       |              | 53BI TEA14HI ID23381       |                   |                                       | _  |            |       |    |            | ۰          |
| 120089   RKRSA43A5CA111961   YAMAHA   MOPED ICE3   \$ 2,372   0.880   \$ 2,087   |       |              |                            |                   |                                       | _  |            |       |    |            | ۰          |
| 070133   |       |              |                            |                   |                                       | _  |            |       |    |            | ٠          |
| 100056   | _     |              |                            |                   |                                       | _  |            |       |    |            | ۰          |
| 030232   | _     |              |                            |                   |                                       |    |            |       |    |            | ۰          |
| 010162         4FPUB141X2G080229         PACE         7 X 14 CARGO TRAILER 5000 LBS. GVW         \$ 3,484         0.400         \$ 1,394           050280         1ZJBS18185M035548         CONTINENTAL         BOAT TRAILER         \$ 1,760         0.600         \$ 1,058           16080         1ZJBB1519FM092803         Continental         Trailer 16 Falvanized         \$ 1,008         0.880         \$ 887           060106         MODEL#TT-12EPB         THEIMAN         TOPLIFTER SERIES LIFTGATE         \$ 1,967         0.400         \$ 787           010173         1ZJBA21291M005363         CONTINENTAL         ALUMINUM BOAT TRAILER WITANDEM AX         \$ 1,850         0.400         \$ 740           40089         1ZJBE21124M025962         Continental         Boat Trailer         \$ 1,140         0.550         \$ 627           030258         5A5US121221200056         MIDWEST         SINGLE-AXLE LAWN TRAILER         \$ 1,445         0.400         \$ 578           140070         3LNI-M281478R11690         LINCOLN         MKZ         \$ 1         1.000         \$ 1           140074         2C3JA638H8H73133         CHRYSLER         300 FORFEITURE         \$ 1         1.000         \$ 1           130094         5LMEU68H432,124479         LINCOLN         AVIATOR         \$ 1 <td></td> <td></td> <td></td> <td></td> <td></td> <td>_</td> <td></td> <td></td> <td></td> <td></td> <td>۰</td>  |       |              |                            |                   |                                       | _  |            |       |    |            | ۰          |
| 050260   | ,     |              |                            |                   |                                       | _  |            |       | _  |            | ٠          |
| 16090   1ZJBB1519FM092803   Continental   Trailer 16' Falvanized   \$ 1,008   0.880   \$ 887     060106   MODEL# TT-12EPB   THEIMAN   TOPLIFTER SERIES LIFTGATE   \$ 1,867   0.400   \$ 787     010173   1ZJBA21291M0050353   CONTINENTAL   ALUMINUM BOAT TRAILER W/TANDEM AX   \$ 1,850   0.400   \$ 740     40089   1ZJBE21124M025962   Continental   Boat Trailer   \$ 1,140   0.550   \$ 627     030258   5A5US121221200056   MIDWEST   SINGLE-AXLE LAWN TRAILER   \$ 1,445   0.400   \$ 578     140070   3LNI-M28T47R611690   LINCOLN   MKZ   \$ 1 1,000   \$ 1 1,000   \$ 1 1,000     140087   2C3JA63H177313   CHRYSLER   300 FORFEITURE   \$ 1 1,000   \$ 1 1,000     130094   5LMEU68H432,24479   LINCOLN   AVIATOR   \$ 1 0,450   \$ 0 1,450   \$ 0 0,400                        | 7     |              |                            |                   |                                       | _  |            |       |    |            | ٠          |
| 060106         MODEL#TT-12EPB         THEIMAN         TOPLIFTER SERIES LIFTGATE         \$ 1,967         0.400         \$ 787           010173         1ZJBA21291M005353         CONTINENTAL         ALUMINUM BOAT TRAILER W/TANDEM AX         \$ 1,850         0.400         \$ 740           40089         1ZJBE21124M025982         Continental         Boat Trailer         \$ 1,140         0.550         \$ 627           030258         5ASUS121221200058         MIDWEST         SINGLE-AXLE LAWN TRAILER         \$ 1,445         0.400         \$ 578           140070         3LNI-M28T47R611690         LINCOLN         MKZ         \$ 1         1.000         \$ 1           140087         2C3JA63H8H173133         CHRYSLER         300 FORFEITURE         \$ 1         1.000         \$ 1           130094         5LMEU88H432J24479         LINCOLN         AVIATOR         \$ 1         0.450         \$ 0           880405         42XBB242XLF004356         BOAT MASTER         TRAILER         \$ 0         0.400         \$ 0  |       |              |                            |                   |                                       | _  |            |       |    |            | ۰          |
| 010173   1ZJBA21291M005353   CONTINENTAL   ALUMINUM BOAT TRAILER W/TANDEM AX   \$ 1,850   0.400   \$ 740   | _     |              |                            |                   |                                       | _  |            |       |    |            | ٠          |
| 40089   1ZJBE21124M025962   Continental   Boat Trailer   \$ 1,140   0.550   \$ 627   |       |              |                            |                   |                                       | _  |            |       |    |            | ₽          |
| 030258   |       |              |                            |                   |                                       | _  |            |       |    |            | ۰          |
| 140070         3LNHM28T47R611690         LINCOLN         MKZ         \$         1         1,000         \$         1           140087         2C3JA63H8H173133         CHRYSLER         300 FORFEITURE         \$         1         1,000         \$         1           130094         5LMEU68H432J24479         LINCOLN         AVIATOR         \$         1         0.450         \$         0           880405         42XBB242XLF004356         BOAT MASTER         TRAILER         \$         0         0.400         \$         0   |       |              |                            |                   |                                       |    |            |       |    |            | ۰          |
| 140067         2C3JA63H8H173133         CHRYSLER         300 FORFEITURE         \$ 1         1,000 \$ 1           130094         5LMEU68H432J24479         LINCOLN         AVIATOR         \$ 1         0,450 \$ 0           880405         42XBB242XLF004356         BOAT MASTER         TRAILER         \$ 0         0,400 \$ 0  | _     |              |                            |                   |                                       | _  | 1,440      |       |    |            | ₽          |
| 130094     5LMEU68H432J24479   LINCOLN   AVIATOR   \$ 1   0.450   \$ 0   880405   42XBB242XLF004356   BOAT MASTER   TRAILER   \$ 0   0.400   \$ 0  | )     |              |                            |                   |                                       | _  |            |       | _  |            | ۰          |
| 880405 42XBB242XLF004356 BOAT MASTER TRAILER \$ 0 0.400 \$ 0   | 3     |              |                            |                   |                                       | _  |            |       |    |            | ₽          |
|  | _     |              |                            |                   |                                       | _  |            |       | _  |            | ۰          |
| U3U319     1FPL192U1JADU000/   FEATHERLITE   HORSE TRAILER   \$ -   0.400   \$ -   |       |              |                            |                   |                                       | _  |            |       |    |            | L          |
|  | 3     | 030319       | 1FPL19201JA006067          | FEATHERLITE       | HORSE TRAILER                         | \$ | -          | 0.400 | \$ | -          | L          |

#### **EXCESS WORKERS' COMPENSATION**

<u>Term</u>: October 1, 2017 to October 1, 2018

<u>Insurer</u>: Preferred Governmental Insurance Trust (*Preferred*)

| <b>Contract Terms</b>     | Option 1:                           |
|---------------------------|-------------------------------------|
| Liability Period          | 10/1/2017 - 10/1/2018               |
| Payroll Reporting Period  | 10/1/2017 - 10/1/2018               |
| Payroll                   | \$39,885,218                        |
| Self-Insured Retention    | \$350,000                           |
| Specific Limit            | Statutory                           |
| Employers Liability Limit | \$3,000,000/\$3,000,000/\$3,000,000 |

#### Notes of Importance:

- 1. TPA Fees are not included in this proposal.
- 2. State taxes and assessments are not included in the premium and are the responsibility of the insured.
- 3. If TPA is other than PGCS, first dollar TPA losses required on a quarterly basis.
- 4. You agree to submit on a quarterly, an electronic Excel spreadsheet per the TPA Agreement. The data should be submitted no later than the 15<sup>th</sup> day after the Quarter month ending.
- 5. Final premium subject to payroll audit.

#### LAW ENFORCEMENT LIABILITY

<u>Term</u>: October 1, 2017 to October 1, 2018

Company: QBE Specialty Insurance Company Rated A XIV by A.M. Best

| Each<br>Occurrence | Annual<br>Aggregate | Deductible   |
|--------------------|---------------------|--|
| \$1,000,000        | \$1,000,000         | \$100,000 – Option 1<br>\$250,000 – Option 2<br>\$500,000 – Option 3 |

#### Terms and Conditions include but are not limited to:

- Claim Expenses are not included in the Limit of Liability.
- Claim Expenses are included in the Deductible.
- Policy Form: QBLE-1001 (01/16) An Occurrence Form
- Trade or Sanctions Endorsement QBIL-0285 (08/14)
- Nuclear Energy Exclusion QBLE-2044 (01/16)
- 25% Minimum Earned Premium Endorsement QBLE-2045 (01/16)
- Line of Duty Death Endorsement QBLE-2019 (01/16) \$50,000 per person / \$100,000 aggregate
- Florida Service of Process Endorsement QBIL-0131 (06/13)
- Any Notices or Disclosures required by the state regulatory agency.

#### Subject to:

- Completed, signed and dated original PRU-TX application prior to binding.
- QBE will perform an inspection/loss control audit at the Insured's property and operations soon after inception.

#### Exclusions include but not limited to:

- Auto, Watercraft or Aircraft
- Pollution
- Criminal Acts
- Contractual Liability
- Other than the Named Insured
- Workers' Compensation, Employers' Liability and Similar Laws
- Injury to an Insured
- Non-Monetary Damages
- Investigative or Administrative Proceedings
- Employment Related Actions
- Nuclear
- Damages to Property

# PUBLIC OFFICIALS LIABILITY EMPLOYMENT PRACTICES LIABILITY

Term: October 1, 2017 to October 1, 2018

Company: ACE American Insurance Company

Rated A++ XV by A.M. Best

<u>Form</u>: Claims Made – Duty to Defend

#### **Limits of Liability:**

| Coverage:              | Limit:      | Self-Insured Retention: (each claim) | Retroactive<br>Date: |
|------------------------|-------------|--------------------------------------|----------------------|
| Each Claim             | \$1,000,000 | \$100,000                            |                      |
| Annual Aggregate       | \$1,000,000 | \$100,000                            | Full Prior Acts      |
| Crisis Management Fund | \$25,000    | \$0                                  |                      |

#### Policy and Endorsement forms include but are not limited to:

- PF-23535 / PF-23536 (01/08) Policy Form
- CC-1K11g (01/11) Signatures Endorsement
- ALL21101 (11/06) Trade or Economic Sanctions
- PF-17914 (02/05) OFAC Advisory Notice to Policyholders
- ALL-42490a (02/16) US Foreign Account Tax Compliance Act ("FATCA")
- ALL20887a (03/16) Chubb Producer Compensation Practices & Policies
- ALL5X45 (11/96) Questions about your Insurance
- PF 33468 (02/11) Notice Amended
- PF-23541 (01-08) Bond Exclusion
- PF-48225 (09/16) Amend Exclusion M Other Public Entity Operations Exclusion (EPL carve back for law enforcement agencies and firefighting authorities)
- PF-38981 (01/13) False Claims Act Exclusion
- PF-24285 (02/08) Waiver of Application (subject to receipt of warranty letter)
- PF-37210 (02/12) Network Security or Privacy Liability Exclusion
- PF-47763 (05/16) POL Enhancement Endorsement
- PF-23580 (02/08) FL Amendatory
- PF-24713 (01/08) Cap on Losses from Certified Acts of Terrorism
- PF-17705b (01/15) Cap on Losses from Certified Acts of Terrorism
- TR-19606d (01/15) Policyholder Disclosure Notice of Terrorism Insurance Coverage



# PUBLIC OFFICIALS LIABILITY EMPLOYMENT PRACTICES LIABILITY

#### Notes of Importance:

- 1. The policy includes terrorism coverage required by the Terrorism Risk Insurance Act of 2002.
- 2. Please note that as part of the insurance policy, the Insured will have access to the EPL Risk Management Services. The EPL Risk Management Services is an interactive loss control activity available to ACE USA Public Officials Liability policyholders as part of their policies, as part of ACE USA Professional Risk loss control services. The activity is available to policyholders at no additional cost, and there is no requirement that policyholders use the program. All communications with the EPL Risk Management Services are strictly confidential and will not be disclosed to the Insurer. Please see the enclosed material for more information about the EPL Helpline.

#### **Claims Made Policy**

When a policy is on a claims-made basis, coverage triggers based on the actual filing date or receipt of the claim, in addition to the date of loss or injury. It handles any insured loss or claim filed during the policy period, regardless of when the actual loss or injury occurred, subject to the retroactive date on the declarations. Claims-made coverage applies only to covered loss that occurs after the retroactive date.

#### **Extended Reporting Periods:**

Chubb provides the following Extended Reporting Periods options in the event coverage is cancelled or non-renewed:

**Basic Extended Reporting Period** – continued coverage granted for a period of 60 days following the effective date of termination or nonrenewal, but only for Claims first made during the 60 days and arising from Wrongful Acts taking place prior to the effective date of the termination or nonrenewal.

**Optional Extended Reporting Period** – The Public Entity shall have the right, upon payment of up to 100% of the expiring premium, to purchase an Optional Extended Reporting Period for the period of 12 months following the effective date of the cancellation or nonrenewal, but only for Claims first made during the Optional Extended Reporting Period and arising from Wrongful Acts taking place prior to the effective date of the termination or nonrenewal.



# CRIME CYBER LIABILITY

<u>Term</u>: October 1, 2017 to October 1, 2018

Company: Travelers Casualty & Surety Company of America

Rated A++ XV by A.M. Best

Form: Crime – Occurrence

Cyber Liability – Claims Made

Retroactive Date: 10/1/2016 – Cyber Liability Only

| Crime  |                        |                              |
|--|------------------------|------------------------------|
| Coverage:  | Limit:<br>(Single Loss | Deductible:<br>(Single Loss) |
| Employee Theft – Per Loss – Including Faithful Performance | \$1,000,000            | \$10,000                     |
| Forgery or Alteration                                      | \$1,000,000            | \$10,000                     |
| On Premises  | \$1,000,000            | \$10,000                     |
| In Transit   | \$1,000,000            | \$10,000                     |
| Money Orders & Counterfeit Money                           | \$1,000,000            | \$10,000                     |
| Computer Crime   |                        |                              |
| 1. Computer Fraud  | \$1,000,000            | \$10,000                     |
| 2. Computer Program & Electronic Data Restoration Expense  | Not Covered            |                              |
| Funds Transfer Fraud                                       | \$1,000,000            | \$10,000                     |
| Claim Expense  | \$5,000                | \$0                          |

| Cyber Coverage   |                |                    |  |  |  |  |
|--|----------------|--------------------|--|--|--|--|
| Cyber Risk Policy Aggregate Limit                          | \$1,000,000    |                    |  |  |  |  |
| Third Party Liability Insuring Agreements:                 | Limit:         | <b>Deductible:</b> |  |  |  |  |
| Time I arty Liability flishing Agreements.                 | (Each Claim)   | (Each Claim)       |  |  |  |  |
| A. Network and Information Security                        | \$1,000,000    | \$25,000           |  |  |  |  |
| B. Communication and Media Liability                       | \$1,000,000    | \$25,000           |  |  |  |  |
| C. Regulatory Defense Expenses                             | \$1,000,000    | \$25,000           |  |  |  |  |
| First Party Insuring Agreements:                           | Limit:         | <b>Deductible:</b> |  |  |  |  |
| riist i ai ty insuring Agreements.                         | (Single Event) | (Single Event)     |  |  |  |  |
| D. Crisis Management Event Expenses                        | \$1,000,000    | \$25,000           |  |  |  |  |
| E. Security Breach Remediation & Notification Expenses     | \$1,000,000    | \$25,000           |  |  |  |  |
| F. Computer Program & Electronic Data Restoration Expenses | \$1,000,000    | \$25,000           |  |  |  |  |
| G. Computer Fraud  | Not Covered    | N/A                |  |  |  |  |
| H. Funds Transfer Fraud                                    | Not Covered    | N/A                |  |  |  |  |
| I. E-Commerce Extortion                                    | \$1,000,000    | \$25,000           |  |  |  |  |
| J. Business Interruption & Additional Expenses             | \$1,000,000    | 12 Hours           |  |  |  |  |



# CRIME CYBER LIABILITY

Policy and Endorsement forms include but are not limited to:

| Form:  | Form Number:   |
|--|----------------|
| Modular Declarations Page  | ACF-2001-0716  |
| Crime Policy Form  | CRI-3001-0109  |
| CyberRisk Policy   | CYB-3001-0710  |
| Removal of Short-Rate Cancellation Endorsement   | ACF-7006-0511  |
| Cross-Coverage Notice Endorsement  | ACF-7007-0811  |
| Cap on Losses from Certified Acts of Terrorism Endorsement   | AFE-19004-0115 |
| Federal Terrorism Risk Insurance Act Disclosure  | AFE-19008-0115 |
| Global Coverage Compliance Endorsement – Adding Financial Interest Coverage and Sanctions Condition and Amending Territory Condition | CRI-19072-0315 |
| Replace Insuring Agreement A.2. ERISA Fidelity Endorsement   | CRI-19076-0116 |
| Social Engineering Fraud Insuring Agreement Endorsement  | CRI-19085-0516 |
| Florida Changes Endorsement  | CRI-4029-0210  |
| Table of Contents Florida  | CRI-4031-0109  |
| Florida Cancellation or Termination Endorsement  | CRI-5010-0613  |
| Government Entity Crime Endorsement – Faithful Performance of Duty   | CRI-7126-0109  |
| Government Entity Crime Endorsement Including Coverage for Treasurers and Tax Collectors   | CRI-7129-0109  |
| Replace Exclusion III. A. 8 Endorsement  | CYB-19001-0112 |
| Global Coverage Compliance Endorsement   | CYB-19017-0315 |
| Privacy Policy Endorsement   | CYB-19019-0217 |
| Contingent Business Interruption IT Provider Endorsement   | CYB-19022-0116 |
| Delete War Exclusion Endorsement   | CYB-19046-0217 |
| Expand E-Commerce Extortion to Include Acts by Employees Endorsement   | CYB-19048-0217 |
| Florida Changes Endorsement  | CYB-4006-0211  |
| Florida Table of Contents Endorsement  | CYB-4007-1210  |

#### Subject to:

- 1. Travelers Acceptance of Competitor's Application Form
- 2. What is the maximum number of unique individuals for whom you collect, store or process any amount of personal information?



### CRIME CYBER LIABILITY

#### **Claims Made Policy**

When a policy is on a claims-made basis, coverage triggers based on the actual filing date or receipt of the claim, in addition to the date of loss or injury. It handles any insured loss or claim filed during the policy period, regardless of when the actual loss or injury occurred, subject to the retroactive date on the declarations. Claims-made coverage applies only to covered loss that occurs after the retroactive date.

#### **Extended Reporting Periods:**

Travelers provides the following Extended Reporting Periods options in the event coverage is cancelled or non-renewed:

**Basic Extended Reporting Period** – continued coverage granted for a period of 60 days following the effective date of termination or nonrenewal, but only for Claims first made during the 60 days and arising from Wrongful Acts taking place prior to the effective date of the termination or nonrenewal.

**Extended Reporting Period** – The Public Entity shall have the right, upon payment of up to 75% of the expiring premium, to purchase an Optional Extended Reporting Period for the period of 12 months following the effective date of the cancellation or nonrenewal, but only for Claims first made during the Optional Extended Reporting Period and arising from Wrongful Acts taking place prior to the effective date of the termination or nonrenewal.



#### HULL

Term: October 1, 2017 to October 1, 2018

<u>Company</u>: Great American Insurance Company

(Rated A+ XV by A.M. Best)

| Vessel<br># | Description  | Name                              | Amount<br>Insured | Deductible* |
|-------------|--|-----------------------------------|-------------------|-------------|
| 1           | 2010 26' Fiberglass Workboat                                 | USA Pumpout Boat                  | \$86,000          | \$5,000     |
| 2           | 2010 26' Fiberglass Workboat                                 | USA Pumpout Boat                  | \$86,000          | \$5,000     |
| 3           | 2014 29' Fiberglass Workboat                                 | Safe Boat                         | \$284,923         | \$5,000     |
| 4           | 2014 18' Fiberglass Passenger<br>Vessel w/ Evinrude Outboard | Mako Flats Boat                   | \$4,000           | \$250       |
| 5           | 2003 27' Fiberglass Patrol Boat                              | Full Cabin Safe Boat              | \$141,036         | \$5,000     |
| 6           | 2005 32' Fiberglass Police Boat                              | Donzi w/ Twin Mercury<br>Outboard | \$117,575         | \$5,000     |
| 7           | 2004 21' Fiberglass Passenger<br>Vessel                      | Carolina Skiff                    | \$16,299          | \$1,000     |
| 8           | 1990 21' Fiberglass Workboat                                 | Sea Ark Utility Oil               | \$67,500          | \$5,000     |
| 9           | 1990 21' Fiberglass Workboat                                 | Sea Ark Utility Oil               | \$67,500          | \$5,000     |
| 10          | 1997 16' Fiberglass Passenger<br>Vessel                      | Carolina Skiff                    | \$10,000          | \$1,000     |
| 11          | 20105 Carolina Skiff / J-1450 with Outboard                  |                                   | \$6,217           | \$1,000     |

<sup>\*</sup>Deductible shown is for all covered perils except losses arising out of a Windstorm, in which case a deductible of 5% of value per damaged vessel, subject to a maximum per occurrence aggregate deductible of \$35,000.

| Territories   | Vessels                 |
|---|-------------------------|
| Confined to the inland and coastal waters of the State of Florida within two (2) miles of the shore of the Island of Key West | 1, 2, 11                |
| Confined to the inland and coastal waters of the island of Key West not to exceed 10 nautical miles of the shore.             | 3, 4, 5, 6, 7, 8, 9, 10 |

#### Forms include but not limited to:

- Taylor Hull Clauses, including Strikes, Riots and Civil Commotions
- AIMU Chemical, Biological, Bio-Chemical and Electromagnetic Exclusion
- AIMU Extended Radioactive Contamination Exclusion
- Including Overland Transit
- Including Liner Negligence

| Options Available   | Limit                     |
|---|---------------------------|
| Protection & Indemnity for all Vessels, <b>EXCLUDING</b> crew | \$1,000,000 / \$1,000,000 |
| Protection & Indemnity for all Vessels, <b>INCLUDING</b> Crew | \$1,000,000 / \$1,000,000 |



#### **VESSEL POLLUTION**

<u>Term</u>: October 1, 2017 to October 1, 2018

<u>Company</u>: Great American Insurance Company

(Rated A+ XV by A.M. Best)

<u>Limits</u>: \$1,000,000 Oil Protection Act

\$1,000,000 Comprehensive Environmental Response, Compensation & Liability Act

<u>Deductible</u>: None

#### Vessel:

| Vessel<br># | Description   | Name                  |
|-------------|---|-----------------------|
| 1           | 2010 26' Fiberglass Workboat                                      | USA Pumpout Boat      |
| 2           | 2010 26' Fiberglass Workboat                                      | USA Pumpout Boat      |
| 3           | 2014 29' Fiberglass Workboat                                      | Safe Boat             |
| 4           | 2014 18' Fiberglass Passenger Vessel w/ Evinrude  Mako Flats Boat |                       |
|             | Outboard  |                       |
| 5           | 2003 27' Fiberglass Patrol Boat                                   | Full Cabin Safe Boat  |
| 6           | 2005 32' Fiberglass Police Boat                                   | Donzi w/ Twin Mercury |
| 0           |   | Outboard              |
| 7           | 2004 21' Fiberglass Passenger Vessel                              | Carolina Skiff        |
| 8           | 1990 21' Fiberglass Workboat                                      | Sea Ark Utility Oil   |
| 9           | 1990 21' Fiberglass Workboat                                      | Sea Ark Utility Oil   |
| 10          | 1997 16' Fiberglass Passenger Vessel                              | Carolina Skiff        |
| 11          | 20105 Carolina Skiff / J-1450 with Outboard                       |                       |

#### Notes of Importance:

- Includes Non-OPA / Non-CIRCLA and including State Fines and Penalties.
- 25% Minimum Earned Premium

#### MARINA OPERATOR'S LEGAL LIABILITY

Term: October 1, 2017 to October 1, 2018

<u>Company</u>: Great American Insurance Company

(Rated A+ XV by A.M. Best)

Covered Locations: Garrison Bight Marina – 1800 N. Roosevelt, Key West, FL

Key West Bight Marina – 201 William Street, Key West, FL

| Exposure Base          | Receipts    |
|------------------------|-------------|
| Slip Rental Receipts   | \$4,000,000 |
| Fuel Receipts          | \$1,900,000 |
| Haul & Launch Receipts | \$45,000    |
| Total Renewal Receipts | \$5,945,000 |

| Coverage                                 | Limit       | Self-Insured<br>Retention |  |  |
|--|-------------|---------------------------|--|--|
| Marina Operator's Legal Liability (MOLL) | \$1,000,000 | \$2,500                   |  |  |
| MOLL Protection & Indemnity              | Included    | \$2,300                   |  |  |
| Sublimits                                |             |                           |  |  |
| Limited Pollution Extension              | \$1,000,000 |                           |  |  |
| Marina Operator's Pollution Liability    | \$1,000,000 | \$2,500                   |  |  |
| Land Storage                             | Included    |                           |  |  |

#### Warrantees:

• Any contractor of sub-contractor performing repair or maintenance on the premises or on vessels or equipment on the premises, including docks and moorings, shall be required to provide a Certificate of Insurance with General Liability limits of at least \$1,000,000 and name the City of Key West as an additional insured.

#### Conditions / Exclusions:

- Chemical, Biochemical, Electromagnetic Exclusion Clause
- Pollution Exclusion
- AIMU Extended Radioactive Contamination Exclusion
- Radioactive Contamination Exclusion Clause (USA Endorsement)
- Any and all liability in connection with or arising out of the existence of houseboats located in any covered Marina, including but not limited to the houseboats themselves, as well as any damage to third party vessels or property arising directly or indirectly from the existence of any houseboats in the covered marinas.
- Strikes, Riots, etc.
- Sue & Labor Clause
- 25% Minimum Earned Premium



#### WHARFINGER'S LIABILITY

Term: October 1, 2017 to October 1, 2018

Company: Great American Insurance Company

(Rated A+ XV by A.M. Best)

Covered Locations: Ferry Landing – 100 Grinnell Street, Key West

Cruise Landing – 1 Whitehead Street, Key West

Commercial Landing - Truman Annex & Thomas Street, Key West

| Exposure Base  | Receipts    |  |  |
|--|-------------|--|--|
| Ferry Landing  | \$314,900   |  |  |
| Cruise Landing   | \$1,885,800 |  |  |
| Commercial Landing \$2,029,100   |             |  |  |
| Receipts are per expiring. This quote is subject to change upon receipt of projected |             |  |  |
| Gross Receipts for 2017/2018 if they are higher than expiring.                       |             |  |  |

| Coverage                    | Limit       | Self-Insured<br>Retention |
|-----------------------------|-------------|---------------------------|
| Wharfinger's Liability      | \$2,000,000 | \$10,000                  |
| MOLL Protection & Indemnity | Included    | \$10,000                  |

#### Subject to:

• Renewal quote is based upon expiring gross receipts. It is subject to change upon advice of project Gross Receipts for next year if they are higher than expiring.

#### Terms and Conditions include but are not limited to:

- Condition 7 of the Wharfinger's Legal Liability Policy form is deleted in its entirety and replaced with the Clause below:
  - o 7. It is a condition of this insurance that the Insured will <u>endeavor</u> to keep accurate records of the date and hour of arrival at and the date and hour of departure from the landing described herein of each vessel at risk hereunder, <u>but failure to do so shall not prejudice</u> coverage.
- Exclusions:
  - o Pollution Liability
  - o Nuclear
  - o RACE
  - o Economic Trade Sanction Clause
  - o Chemical, Biological, Bio-chemical, Electromagnetic Exclusion
- 25% Minimum Earned Premium



#### **OUTER MOLE**

<u>Term</u>: October 1, 2017 to October 1, 2018

<u>Company</u>: Great American Insurance Company

(Rated A+ XV by A.M. Best)

Covered Locations: Outer Mole Location

| Coverage         | Limit                             | Self-Insured<br>Retention |
|------------------|-----------------------------------|---------------------------|
| Excess Liability | \$4,000,000 excess of \$1,000,000 | None                      |

#### Subject to:

• Receipt of underlying liability policy.

#### Terms and Conditions include but are not limited to:

• 25% Minimum Earned Premium



### **POLLUTION LIABILITY**

Term: November 1, 2017 to November 1, 2018

Company: Indian Harbor Insurance Company

(Rated A XV by A.M. Best)

Form: Claims Made

Retroactive date: 11/1/2011 – 627 Palm Avenue

8/15/2015 - 5701 College Road

| Coverage   | Limit       | Self-Insured<br>Retention |  |  |
|--|-------------|---------------------------|--|--|
| <b>Each Pollution Condition</b>                          | \$1,000,000 | \$100,000                 |  |  |
| Aggregate Limit  | \$3,000,000 | \$100,000                 |  |  |
| Financial Responsibility                                 |             |                           |  |  |
| Loss or Remediation Expense for Each Pollution Condition | \$1,000,000 |                           |  |  |
| Loss or Remediation Expense Aggregate Limit              | \$1,000,000 |                           |  |  |
| Legal Expense for each Pollution Condition               | \$250,000   | \$100,000                 |  |  |
| Legal Expense Aggregate Liability                        | \$250,000   |                           |  |  |
| Loss, Remediation Expense, or Legal Expense Aggregate    | \$1,250,000 |                           |  |  |

#### Coverage Form & Endorsements include but not limited to:

| Form Description   | Form Number     |
|--|-----------------|
| Coverage Form  | PARL6 MP CP1111 |
| Covered Location Schedule  | PARL6 001a      |
| Retroactive Date(s) for Specific Covered Location(s)   | PARL6 015a      |
| Retroactive Date(s) for Specific Endorsement(s)  | PARL6 015c      |
| Additional Named Insured   | PARL6 025       |
| Municipality Endorsement   | PARL6 070b      |
| Financial Responsibility for Tank(s) – Single State Above Ground and/or Underground Storage Tank(s) Schedule   | PARL6 119a      |
| Mold Matter Exclusion  | PARL6 418a      |
| Ninety (90) Day Notice of Cancellation   | PARL6 902a      |
| Coverage for Certified Acts of Terrorism, Subject to Cap and Coverage for Other Acts of Terrorism Committed Within the United States (if accepted)                 | PARL6 930b      |
| Exclusion of Certified Acts of Terrorism, and Terrorism Committed Outside of United States (if rejected)   | PARL6 931b      |
| State of Florida Storage Tank Financial Assurance Release from Aboveground and/or Underground Storage Tank(s) for Covered Location(s) in the State of Florida Only | PARL6 949g      |



#### POLLUTION LIABILITY

#### **Important notes**:

- 1. Policy limits do not annually reinstate.
- 2. Covered pollution conditions must commence after the retro date of this policy and before the end of the policy period.
- 3. No flat cancellation allowed. Policy is subject to 25% minimum earned premium.
- 4. Premium quoted includes Loss Control/Risk Management Support Service Fee.
- 5. This insurance is issued pursuant to the FL Surplus Lines laws. Entities insured by surplus lines carriers do not have the protection of the FL Insurance Guaranty Act to the extent of any right of recovery for the obligation of an insolvent, unlicensed insurer.

#### Requirements to prior to binding:

- 1. Receipt and satisfactory review of the following prior to binding:
  - a. Completed Storage Tank Coverage Supplemental Application
  - b. Most recent tank tightness test results for all ASTs

#### **Claims Made Policy:**

When a policy is on a claims-made basis, coverage triggers based on the actual filing date or receipt of the claim, in addition to the date of loss or injury. It handles any insured loss or claim filed during the policy period, regardless of when the actual loss or injury occurred, subject to the retroactive date on the declarations. Claims-made coverage applies only to covered losses that occur after the retroactive date.

#### **Extended Reporting Periods:**

XL provides the following Extended Reporting Periods options in the event coverage is cancelled or non-renewed:

**Automatic Extended Reporting Period** – continued coverage granted for a period of 90 days following the effective date of termination or nonrenewal, but only for Claims first made during the 60 days and arising from Wrongful Acts taking place prior to the effective date of the termination or nonrenewal.

**Optional Extended Reporting Period** – The Public Entity shall have the right, upon payment of up to 100% of the expiring premium, to purchase an Optional Extended Reporting Period, for the period of 36 months following the effective date of the cancellation or nonrenewal, but only for Claims first made during the Optional Extended Reporting Period and arising from Wrongful Acts taking place prior to the effective date of the termination or nonrenewal.



<u>Term</u>: October 1, 2017 to October 1, 2018

Company: Commerce and Industry Insurance Company

(Rated A XV by A.M. Best)

Form: Claims Made

#### **Limit of Liability**:

| <b>Coverage Section</b>          | Limit of Liability | Retention | Retroactive<br>Date |
|----------------------------------|--------------------|-----------|---------------------|
| Per Storage Tank Incident        | \$1,000,000        | \$25,000  | Varies – See        |
| Storage Tank Incidents Aggregate | \$10,000,000       | \$25,000  | Schedule            |

#### Notes of Importance:

1. All premiums are fully earned upon tank removal. There will be no credit for midterm removal.

#### Coverage Forms and Endorsements included but not limited to:

Storage Tank Policy 81106(08/09)

Storage Tank Declarations Page 81206(08/09)

Table of Contents 83115(10/03)

Site Schedule 81029(02/13)

Schedule of Coverage Storage Tank Systems 81017(10/02)

Separation of Insureds Endorsement 81026(06/10)

Notice of Loss/Notice of Claim 91968(12/06) CI2940

Gaining the Ultimate Value-Added Advantage through AIG 111209(7/13)

Dedicated Limits Endorsement 87408(12/06)

Florida Cancellation/Nonrenewal Endorsement 76105(06/10)

Florida Amendatory Endorsement 83111(05/10)

Florida Addendum to the Declarations 74825(08/09)

Florida Notice of Loss Control Services 90231(08/13)



#### Claims Made Policy:

When a policy is on a claims-made basis, coverage triggers based on the actual filing date or receipt of the claim, in addition to the date of loss or injury. It handles any insured loss or claim filed during the policy period, regardless of when the actual loss or injury occurred, subject to the retroactive date on the declarations. Claims-made coverage applies only to covered losses that occur after the retroactive date.

#### **Extended Reporting Periods:**

AIG provides the following Extended Reporting Periods options in the event coverage is terminated:

The Named Insured shall be entitled to an Automatic Extended Reporting Period, and (with certain exceptions as described in Paragraph B. of this Section) be entitled to purchase an Optional Extended Reporting Period for any Coverages terminated, upon termination of coverage as defined in Paragraph B.3. of this Section. Neither the Automatic nor the Optional Extended Reporting Period shall reinstate or increase any of the Limits of Liability of this Policy.

#### A. Automatic Extended Reporting Period

Provided that the Named Insured has not purchased any other insurance to replace this insurance and which applies to a Claim or a Confirmed Release otherwise covered hereunder, the Named Insured shall have the right to the following: a period of six (6) months following the effective date of such termination of coverage in which to provide written notice to the Company of a Claim first made during the Policy Period or Automatic Extended Reporting Period and first reported within the Automatic Extended Reporting Period.

A Claim first made during the Policy Period or Automatic Extended Reporting Period and first reported within the Automatic Extended Reporting Period, or Confirmed Release first reported within the Automatic Extended Reporting Period will be deemed to have been made on the last day of the Policy Period, provided that the Claim or Confirmed Release arises from Pollution Conditions that commenced before the end of the Policy Period and is otherwise covered by this Policy. No part of the Automatic Extended Reporting Period shall apply if the Optional Extended Reporting Period is purchased.



#### Extended Reporting Periods, continued:

#### B. Optional Extended Reporting Period

The Named Insured shall be entitled to purchase an Optional Extended Reporting Period upon termination of coverage as defined herein (except in the event of nonpayment of premium), as follows:

- 1. A Claim first made during the Policy Period or during the Optional Extended Reporting Period and first reported during the Optional Extended Reporting Period, or a Confirmed Release first reported within the Optional Extended Reporting Period, if purchased in accordance with the provisions contained in Paragraph 2. below, will be deemed to have been made on the last day of the Policy Period, provided that the Claim or Confirmed Release arises from Pollution Conditions that commenced before the end of the Policy Period and is otherwise covered by this Policy.
- 2. The Company shall issue an endorsement providing an Optional Extended Reporting Period of up to forty (40) months from termination of coverage hereunder for all Storage Tank Systems, or for a Storage Tank System located at a specific facility, provided that the Named Insured:
  - (a) makes a written request for such endorsement which the Company receives within sixty (60) days after termination of coverage as defined herein; and
  - (b) pays when due an amount equal to the premium for the Optional Extended Reporting Period plus any premium for the Policy Period which is owed and has not yet been paid. If these premiums are paid when due, the Extended Reporting Period may not be cancelled, provided that all other terms and conditions of the Policy are met.
- 3. Termination of coverage occurs:
  - (a) at the end of the Policy Period, or
  - (b) at the time the Policy or renewal policy becomes effective with a decrease in the limit of liability, a reduction of coverage, an increased deductible or self-insured retention, new exclusion or any other change in coverage less favorable to the Insured.
- 4. The Optional Extended Reporting Period is available to the Named Insured for not more than 100% of the policy premium of this Policy.



SCHEDULE OF COVERED STORAGE TANK SYSTEMS

Q#103444 17 Pol#: 004808661

| Location Addres  | ss                     | UST/<br>AST       | Capacity<br>Capacity | Install<br>Year |                               |
|--|------------------------|-------------------|----------------------|-----------------|-------------------------------|
|  |                        |                   |                      |                 |                               |
| Key West Pump Station I<br>Government Rd<br>Key West, FI                     | E<br>L 33040           | AST               | 550                  | 1997            | 1/01/97                       |
| Key West Pump Station I<br>Thompson & Seminary St<br>Key West, Fl            | D<br>L 33040           | AST               | 550                  | 1997            | 1/01/97                       |
| Key West City-WWTP<br>Trumbo Point Annex Fler<br>Key West, Fl                | ning Key<br>L 33040    | AST               | 10,000               | 1997            | 1/01/97                       |
| City Of Key West Lift 9<br>250 Amelia St<br>Key West, Fl                     | Station<br>L 33040     | AST               | 450                  | 1987            | 3/25/94                       |
| Key West Public Safety<br>Fire Station<br>1600 N Roosevelt Blvd<br>Key West, | &<br>L 33040           | UST               | 2,500                | 1998            | 1/01/98                       |
| Key West City-Police De<br>1604 No. Roosevelt Rd<br>Key West, Fl             | ept<br>L 33040         | UST               | 5,000                | 2002            | 10/01/03                      |
| City of Key West Trans:<br>141 Overseas Highway<br>Key West, Fl              | fer Station<br>L 33040 | AST<br>AST<br>AST | 2,000<br>250<br>875  | 2009            | 5/22/09<br>5/22/09<br>7/20/09 |
| Key West Bright Ferry 7<br>201 Grinnell Street<br>Key West, Fl               | Terminal<br>L 33040    | UST               | 20,000               | 1999            | 11/01/05                      |
| Key West Bright Marina<br>231 Margaret Street<br>Kev West. Fl                | L 33040                |                   |                      |                 |                               |



|  |          | AST<br>AST | 10,000<br>20,000 | 2003<br>2003 | 11/01/05<br>11/01/05 |
|--|----------|------------|------------------|--------------|----------------------|
| Fire Station #2<br>616 SimontonStreet<br>Key West, | FL 33040 | AST        | 500              | 2007         | 10/01/16             |
| Fire Station #3<br>1491 Kennedy Drive<br>Key West, | FL 33040 | AST        | 500              | 2013         | 10/01/16             |



#### ACCIDENTAL DEATH AND DISMEMBERMENT

<u>Term</u>: October 1, 2017 to October 1, 2018

Company: National Union Fire Insurance Company of Pittsburgh, PA

(Rated A XV by A.M. Best)

<u>Insured's</u>: Class 1: All Full-Time Law Enforcement Officers of the Policyholder

Class 2: All full-time Firefighters of the Policyholder

Class 3: All other law, Administrative, and Dispatchers of the Policyholder

| Benefits                     | Limits   | Note   |
|------------------------------|----------|--|
| Accidental Death             | \$72,764 | <ul> <li>a) If an Insured is killed while: i) in fresh pursuit; or ii) responding to an emergency or what he reasonably believed to be an emergency; or iii) responding to a traffic accident; or iv) while enforcing what is reasonably believed to be a traffic law or ordinance; or v) in the case of firefighter, participating in a training exercise; an additional \$72,764 will be paid.</li> <li>b) If an Insured is killed as a result of an unlawful and intentional act by another person, an additional \$205,818 will be paid.</li> </ul>                    |
| Accidental Dismemberment     | \$72,764 | <ul> <li>a) If an Insured suffers a dismemberment while: i) in fresh pursuit; or ii) responding to an emergency or what he reasonably believed to be an emergency; or iii) responding to a traffic accident; or iv) while enforcing what is reasonably believed to be a traffic law or ordinance; or v) in the case of firefighter, participating in a training exercise; an additional \$72,764 will be paid.</li> <li>b) If an Insured is dismembered as a result of an unlawful and intentional act by another person, an additional \$205,818 will be paid.</li> </ul> |
| Burial Benefit               | \$1,000  | •  |
| Day Care Benefit             | \$2,000  | Max Years: 2 Due to death and dismemberment  |
| Education Benefit            | \$2,000  | Max Years: 2<br>Children or Spouse<br>Undergraduate, Post baccalaureate, Career Certificate  |
| Medical Continuation Benefit | \$5,000  | Due to death   |
| Weekly Accident Indemnity    | \$100    | Benefit Period: 52 weeks, non-retroactive<br>Elimination Period: 7 days<br>Percentage of Salary: 66.67%  |



# ACCIDENTAL DEATH AND DISMEMBERMENT

Policy forms include but are not limited to:

| Form Description  | Form Number                |
|---|----------------------------|
| Blanket Accident Insurance Policy                               | C11695DBG-FL               |
| Master Application  | C11696DBG (Rev 01/15) – FL |
| Injury Definition and Exclusions Amendatory Rider               | S30399DBG-FL               |
| Florida Statutory Benefit Endorsement                           | S30404DBG-FL (Rev 8-12)    |
| Florida annual Accidental Death Benefit Adjustment Rider        | S30405DBG-FL               |
| Florida Statutory Burial Benefit Rider                          | S30587DBG-FL               |
| Day Care Benefit Rider  | S30588DBG-FL               |
| Florida Statutory Medical Continuation Rider                    | S30589DBG-FL               |
| Florida Education Benefit Rider                                 | S30590DBG-FL               |
| Weekly Accident Indemnity Rider                                 | S30576DBG-FL               |
| Coverage Territory Endorsement                                  | 89644 (7/05)               |
| Policy Amendment  | S30841DBG-FL               |
| Important Consumer Service Information Regarding Your Insurance | U40002-FL                  |

# PREMIUM RECAPITULATION RECOMMENDED OPTION Page 1 of 4 REVISED 8/23/2017

|   | Annual Premium       | Check Accept | Option<br>Reject |
|---|----------------------|--------------|------------------|
| Property Loss Limit                           |                      |              |                  |
| \$5,000,000 Loss Limit                        | * 44 <b>=</b> 000 00 |              |                  |
| Arch Specialty & Endurance American Specialty | \$415,000.00         |              |                  |
| Policy Fee                                    | \$70.00              |              |                  |
| Broker Fee                                    | \$350.00             |              |                  |
| Total   | \$415,420.00         | Ш            | Ш                |
| \$10,000,000 Loss Limit                       |                      |              |                  |
| Arch Specialty & Endurance American Specialty |                      |              |                  |
| Maxum Indemnity                               | \$566,000.00         |              |                  |
| Policy Fee                                    | \$105.00             |              |                  |
| Broker Fee                                    | \$350.00             |              |                  |
| Total   | \$566,455.00         |              |                  |
| \$25,000,000 Loss Limit                       |                      |              |                  |
| Arch Specialty & Endurance American Specialty |                      |              |                  |
| Maxum Indemnity, Aspen Specialty, Lloyds,     |                      |              |                  |
| Evanston Ins., Liberty Surplus, Lloyds        | \$816,000.00         |              |                  |
| Policy Fee                                    | \$280.00             |              |                  |
| Broker Fee                                    | \$350.00             |              |                  |
| Total   | \$816,630.00         |              |                  |
| \$15,000,000 Loss Limit                       | \$690,117.00         | INDICA       | ATION            |
| \$20,000,000 Loss Limit                       | \$765,117.00         | ON           | LY               |
| Boiler & Machinery (Travelers)                | \$8,370.00           |              |                  |
| • ` ` ′                                       | ,                    |              |                  |
| Optional Terrorism (Lloyds of London)         | \$5,750.00           |              |                  |
| Broker Fee                                    | \$35.00              | _            | _                |
| Total   | \$5,785.00           |              |                  |



## PREMIUM RECAPITULATION RECOMMENDED OPTION Page 2 of 4 REVISED 8/23/2017

|   | <u>Annual</u><br><u>Premium</u>                               | Check Accept | Option<br>Reject  |
|---|---|--------------|-------------------|
| Flood – Excluding Storm Surge (Lloyds of London) Broker Fee Total Optional – TRIA Terrorism | \$150,000.00<br><u>\$35.00</u><br>\$150,035.00<br>\$10,000.00 |              |                   |
| Excess General Liability, Auto Liability and Workers'                                       |   | roforrod)    | _                 |
| Excess General Liability  Excess General Liability  | \$50,975.00   |              |                   |
| Excess Automobile Liability   | \$40,700.00   | ä            | $\overline{\Box}$ |
| Excess Workers' Compensation  | \$165,857.00  |              |                   |
| Optional Automobile Physical Damage   | <b>*</b> • • • • • • • • • • • • • • • • • • •                | _            | _                 |
| Option 1 – \$1,000 Ded. – All Vehicles  | \$65,180.00   |              |                   |
| Option 2 - \$25,000 Ded. – Vehicles over \$25,000   | \$50,986.00   |              | Ц                 |
| Law Enforcement Liability (QBE)   |   |              |                   |
| Option 1 – \$100,000 SIR  | \$224,931.00  |              |                   |
| Loss Control Audit  | \$5,000.00  |              |                   |
| Option 1 Total  | \$229,931.00  | Ц            | Ш                 |
| Option 2 - \$250,000 SIR  | \$154,327.00  |              |                   |
| Loss Control Audit  | \$5,000.00  |              |                   |
| Option 2 Total  | \$159,327.00  |              |                   |
| Option 3 – \$500,000 SIR  | \$119,603.00  |              |                   |
| Loss Control Audit  | \$5,000.00  |              | _                 |
| Option 3 Total  | \$124,603.00  |              |                   |
| Public Officials / Employment Practices Liab. (ACE)   | \$39,806.00*  |              |                   |



## PREMIUM RECAPITULATION RECOMMENDED OPTION Page 3 of 4 REVISED 8/23/2017

|   | Annual Premium  | Check<br>Accept          | Option<br>Reject  |
|---|---|--------------------------|-------------------|
| Crime & Cyber Liability (Travelers)   | \$10,364.05*  |                          |                   |
| Hull (Great American) Optional Protection & Indemnity Optional Protection & Indemnity for Crews   | \$9,165.00<br>\$9,820.00<br>\$2,175.00 / Crew                       |                          |                   |
| <b>Vessel Pollution (Great American)</b>  | \$3,620.00  |                          |                   |
| Marina Operator's Legal Liab. (Great American)  | \$22,472.00   |                          |                   |
| Wharfinger's Liability (Great American)   | \$16,066.00   |                          |                   |
| Outer Mole Excess Liability (Great American)  | \$8,684.00  |                          |                   |
| Pollution Liability (XL – Indian Harbor) Option 1: 2 Locations – Per Expiring Optional Terrorism Option 2: 4 Locations – Include WWTP & Landfill Optional Terrorism | \$12,542.25*<br>\$125.42*<br>\$22,185.63*<br>\$221.86*              |                          |                   |
| Storage Tank Liability (Commerce & Industry) Optional Terrorism   | \$4,503.95*<br>\$41.00*   |                          |                   |
| AD&D (AIG)  1-Year Term, Annual Installment  2-Year Term, Annual Installment  2-Year Term, Prepay  *Quote issued included commission, however, premium              | \$5,558.15*<br>\$5,280.20*<br>\$10,560.40*<br>shown above is net of | □<br>□<br>□<br>all commi | □<br>□<br>ssions. |

Brown PRIA
PUBLIC RISK INSURANCE AGENCY

## PREMIUM RECAPITULATION RECOMMENDED OPTION Page 4 of 4 REVISED 8/23/2017

I authorize PRIA to request the underwriters to bind coverage on the items indicated above and acknowledge receipt of the Compensation and Financial Condition Disclosure(s) provided in this proposal.

| (Signature)    |      |      |
|----------------|------|------|
| (Name & Title) |      | <br> |
| (Date)         | <br> | <br> |



#### **Notes of Importance:**

- 1. Quotes provided in the proposal are valid until 10/1/2017. After this date terms and conditions are subject to change by the underwriters.
- 2. *Preferred* is not subject to the Florida Insurance Guaranty Act, in the event it becomes unable to meet its claims payment obligations. However, insured is named on excess of loss policies.
- 3. Some of the Carriers of the *Preferred* excess of loss policies are issued pursuant to the FL Surplus Lines laws. Entities insured by surplus lines carriers do not have the protection of the FL Insurance Guaranty Act to the extent of any right of recovery for the obligation of an insolvent, unlicensed insurer.
- 4. Quote is subject to review and acceptance by *Preferred* Board of Trustees.
- 5. Premiums are subject to change if all lines of coverage quoted are not bound. Premiums are subject to minimum premiums upon binding. Please refer to the individual quotes for details.
- 6. Not all coverages requested may be provided in this quotation.
- 7. Flood quotes from NFIP may be available. Please advise your agent if you have property located in zones A or V and would like to have separate NFIP quotes.
- 8. Property values are based on information supplied by you. You should have reviewed your property schedule and as you deem necessary have appraisals done to verify your reported values are accurate based on current market conditions.
- 9. The Trust requires all Members to maintain valid and current certificates of workers' compensation insurance for all work performed by persons other than its employees.
- 10. With the exception of Workers' Compensation, the total premium is due within 30 days of inception. Premium financing can be arranged if needed.
- 11. Quote is not bound until written orders to bind are received from the insured and the Trust/Company subsequently accepts the risk.
- 12. Should signed application reveal differing details/data than original application received, the entire quote/binder is subject to revision and possible retraction.
- 13. Higher limits of liability may be available. Please consult with your agent.
- 14. This proposal is based upon exposures to loss made known to the Public Risk Insurance Agency. Any changes in exposures (i.e. new operations, new acquisitions of property or change in liability exposure) need to be promptly reported to us in order that proper coverage may be put into place.
- 15. This proposal is intended to give a brief overview. Please refer to coverage agreements for complete information regarding definition of terms, deductibles, sub-limits, restrictions and exclusions that may apply. In the event of any differences, the policy will prevail.



#### **Retail Compensation Disclosure**

In addition to the commissions or fees received by us for assistance with the placement, servicing, claims handling, or renewal of your insurance coverages, other parties, such as excess and surplus lines brokers, wholesale brokers, reinsurance intermediaries, underwriting managers and similar parties, some of which may be owned in whole or in part by Brown & Brown, Inc., may also receive compensation for their role in providing insurance products or services to you pursuant to their separate contracts with insurance or reinsurance carriers. That compensation is derived from your premium payments. Additionally, it is possible that we, or our corporate parents or affiliates, may receive contingent payments or allowances from insurers based on factors which are not client-specific, such as the performance and/or size of an overall book of business produced with an insurer. We generally do not know if such a contingent payment will be made by a particular insurer, or the amount of any such contingent payments, until the underwriting year is closed. That compensation is partially derived from your premium dollars, after being combined (or "pooled") with the premium dollars of other insured's that have purchased similar types of coverage. We may also receive invitations to programs sponsored and paid for by insurance carriers to inform brokers regarding their products and services, including possible participation in company-sponsored events such as trips, seminars, and advisory council meetings, based upon the total volume of business placed with the carrier you select. We may, on occasion, receive loans or credit from insurance companies. Additionally, in the ordinary course of our business, we may receive and retain interest on premiums you pay from the date we receive them until the date of premiums are remitted to the insurance company or intermediary. In the event that we assist with placement and other details of arranging for the financing of your insurance premium, we may also receive a fee from the premium finance company.

<u>Questions and Information Requests</u>: Should you have any questions or require additional information, please contact this office at 386-252-6176 or, if you prefer, submit your question or request online at <a href="http://www.bbinsurance.com/customerinquiry.shtml">http://www.bbinsurance.com/customerinquiry.shtml</a>.

#### PREFERRED Compensation Disclosure

We appreciate the opportunity to assist with your insurance needs. Information concerning additional compensation paid to other entities for this placement and related services appears below. Please do not hesitate to contact us if any additional information is required.

Our office is owned by Brown & Brown, Inc. Brown & Brown entities operate independently and are not required to utilize other companies owned by Brown & Brown, Inc., but routinely do so.

For the 2017 – 2018 policy year, your insurance was placed with Preferred Governmental Insurance Trust (*Preferred*). *Preferred* is an insurance trust formed by Florida public entities through an Interlocal Agreement for the purpose of providing its members with an array of insurance coverages and services. *Preferred* has contracted with entities owned by Brown & Brown, Inc. to perform various services. As explained below, those Brown & Brown entities are compensated for their services.

*Preferred* has contracted with Public Risk Underwriters (PRU), a company owned by Brown & Brown, Inc., to administer *Preferred*'s operations. The administrative services provided by PRU to *Preferred* include:

- Underwriting
- Coverage review
- Marketing
- Policy Review
- Accounting
- Issuance of *Preferred* Coverage Agreements
- Preferred Member Liaison
- Risk Assessment and Control

Pursuant to its contract with *Preferred*, PRU receives an administration fee, based on the size and complexity of the account, of up to 12.5% of the premium you pay to *Preferred*. PRU may also receive commissions from insurance companies with whom it places your coverage, which commissions are derived from the premium you pay to *Preferred*. Multiple underwriters may be involved in the placement of your coverage. If so, they also may be compensated for their services from the premium you pay to *Preferred*.

*Preferred* has also contracted with Preferred Governmental Claims Solutions (PGCS), a company owned by Brown & Brown, Inc., for purposes of administering the claims of *Preferred* members. The services provided by PGCS to *Preferred* may include:

- Claims Liaison with Insurance Company
- Claims Liaison with *Preferred* Members
- Claims Adjustment

#### **PREFERRED** Compensation Disclosure (continued)

Pursuant to its contract with *Preferred*, PGCS receives a claims administration fee for those accounts which PGCS services of up to 5% of the non-property portion of the premiums you pay to *Preferred*.

*Preferred* also utilizes wholesale insurance brokers, some of which (such as Peachtree Special Risk Brokers and MacDuff Underwriters) are owned by Brown & Brown, Inc., for the placement of *Preferred*'s insurance policies, and for individual risk placements for some *Preferred* members (excess and surplus lines, professional liability coverage, etc.). The wholesale insurance broker may provide the following services:

- Risk Placement
- Coverage review
- Claims Liaison with Insurance Company
- Policy Review
- Current Market Intelligence

The wholesale insurance broker's compensation is derived from your premium, and is largely dictated by the insurance company. It typically ranges between 10% and 17% of the premiums you pay to *Preferred* for your coverage. Some wholesale brokers used by Brown & Brown to place your coverage may also act as Managing General Agents for various insurance companies, and may be compensated directly by those insurance companies for their services in placing and maintaining coverage with those particular companies.

The wholesale insurance brokerage utilized in the placement of property insurance was Peachtree Special Risk Brokers, which is a company owned by Brown & Brown Inc. Furthermore, any professional liability coverage afforded by the package of insurance you purchased was acquired through Apex Insurance Services, which is also a company affiliated with Brown & Brown Inc.

#### **Wholesale Business Compensation Disclosure**

#### Wholesale Broker/Managing General Agent: RT Specialty

This intermediary is not owned in whole or part by Brown & Brown, Inc., the parent company of Public Risk Insurance Agency. Brown & Brown entities operate independently and are not required to utilize other companies owned by Brown & Brown, Inc., but routinely do so. In addition to providing access to the insurance company, the Wholesale Insurance Broker/Managing General Agent may provide additional services including, but not limited to: underwriting; loss control; risk placement; coverage review; claims coordination with insurance company; and policy issuance. Compensation paid for those services may be up to 15% of the premium you pay for coverage, and any compensation paid for those services is derived from your premium payment.

#### Wholesale Broker/Managing General Agent: Public Risk Underwriters, Texas

This intermediary is owned in whole or part by Brown & Brown, Inc., the parent company of Public Risk Insurance Agency. Brown & Brown entities operate independently and are not required to utilize other companies owned by Brown & Brown, Inc., but routinely do so. In addition to providing access to the insurance company, the Wholesale Insurance Broker/Managing General Agent may provide additional services including, but not limited to: underwriting; loss control; risk placement; coverage review; claims coordination with insurance company; and policy issuance. Compensation paid for those services may be up to 15% of the premium you pay for coverage, and any compensation paid for those services is derived from your premium payment.

#### Wholesale Broker/Managing General Agent: Hull & Company

This intermediary is owned in whole or part by Brown & Brown, Inc., the parent company of Public Risk Insurance Agency. Brown & Brown entities operate independently and are not required to utilize other companies owned by Brown & Brown, Inc., but routinely do so. In addition to providing access to the insurance company, the Wholesale Insurance Broker/Managing General Agent may provide additional services including, but not limited to: underwriting; loss control; risk placement; coverage review; claims coordination with insurance company; and policy issuance. Compensation paid for those services may be up to 15% of the premium you pay for coverage, and any compensation paid for those services is derived from your premium payment.

#### Wholesale Broker/Managing General Agent: Policy Managers

This intermediary is not owned in whole or part by Brown & Brown, Inc., the parent company of Public Risk Insurance Agency. Brown & Brown entities operate independently and are not required to utilize other companies owned by Brown & Brown, Inc., but routinely do so. In addition to providing access to the insurance company, the Wholesale Insurance Broker/Managing General Agent may provide additional services including, but not limited to: underwriting; loss control; risk placement; coverage review; claims coordination with insurance company; and policy issuance. Compensation paid for those services may be up to 15% of the premium you pay for coverage, and any compensation paid for those services is derived from your premium payment.

#### NOTICE OF CARRIER FINANCIAL STATUS

Risk Management Associates, Inc. dba Public Risk Insurance Agency, and its parent company, Brown & Brown, Inc. (collectively "Brown & Brown") do not certify, warrant or guarantee the financial soundness or stability of any insurance carrier or alternative risk transfer or pooling entity. We endeavored to place your coverage with an insurance carrier with an A.M. Best Company financial rating of "A-" or better.\* While Brown & Brown cannot certify, warrant or guarantee the financial soundness or stability of any insurance carrier or alternative risk transfer or pooling entity or otherwise predict whether the financial condition of any such entity might improve or deteriorate, we are hereby providing you with notice and disclosure of financial condition so that you can make an informed decision regarding the placement of coverage. Accordingly, with receipt of this notice you acknowledge the following with regard to the placement and any subsequent renewal of the coverage indicated below:

- Brown & Brown may have other options for your insurance placement, including quotations with insurance carriers holding an "A-" or better rating from A.M. Best Company. Alternative quotes may be available with an A- or better rated carrier upon your request.
- Coverage is being placed through Preferred Governmental Insurance Trust ("Preferred"), which is as a Florida local government self-insurance fund established pursuant to Section 624.4622, Florida Statutes, as such Preferred is not rated by the A.M. Best Company.
- Preferred is not subject to the protections afforded by any state guaranty fund or association.
- The financial condition of insurance companies and other coverage providers including local government self-insurance funds like Preferred may change rapidly and that such changes are beyond the control of Brown & Brown.
- You should review the financial and membership information from Preferred and agree to abide by the conditions of membership established by Preferred.
- You should consider the information provided, including the Preferred coverage quote and coverage placement and review it with your accountants, legal counsel and advisors.

Named Insured: City of Key West

**Policy Number: TBD** 

**Policy Period:** 10/1/2017 – 10/1/2018

**Date of Notice:** 8/17/2017

\* A.M. Best Rating Guide: Rating for Stability: A++ to D = Highest to lowest rating

Rating for Assets/ Surplus: 15 to 1 - Largest to smallest rating



| Guide to Bests Ratings |        |   |
|------------------------|--------|---|
| Best Category          | Rating | Description                                   |
| Secure                 | A++    | Superior                                      |
| Secure                 | A+     | Superior                                      |
| Secure                 | A      | Excellent                                     |
| Secure                 | A-     | Excellent                                     |
| Secure                 | B++    | Very Good                                     |
| Secure                 | B+     | Very Good                                     |
| Vulnerable             | В      | Fair  |
| Vulnerable             | B-     | Fair  |
| Vulnerable             | C++    | Marginal                                      |
| Vulnerable             | C+     | Marginal                                      |
| Vulnerable             | C      | Weak  |
| Vulnerable             | C-     | Weak  |
| Vulnerable             | D      | Poor  |
| Vulnerable             | E      | Under Regulatory Supervision                  |
| Vulnerable             | F      | In Liquidation                                |
| Vulnerable             | S      | Rating Suspended                              |
| Not Rated              | NR-1   | Insufficient Data                             |
| Not Rated              | NR-2   | Insufficient Size and/or operating experience |
| Not Rated              | NR-3   | Rating Procedure Inapplicable                 |
| Not Rated              | NR-4   | Company Request                               |
| Not Rated              | NR-5   | Not Formally Followed                         |
| Rating Modifier        | u      | Under Review                                  |
| Rating Modifier        | q      | Qualified                                     |
| Affiliation Code       | g      | Group   |
| Affiliation Code       | p      | Pooled  |
| Affiliation Code       | r      | Reinsured                                     |

| Guide to Best's Financial Size Categories |         |                                   |
|---|---------|-----------------------------------|
| Reflects size of                          | I       | Less than \$1,000,000             |
| insurance company                         | II      | \$1,000,000 - \$2,000,000         |
| based on their                            | Ш       | \$2,000,000 - \$5,000,000         |
| capital, surplus                          | IV      | \$5,000,000 - \$10,000,000        |
| and conditional                           | ${f V}$ | \$10,000,000 - \$25,000,000       |
| reserve funds in                          | VI      | \$25,000,000 - \$50,000,000       |
| U.S. dollars.                             | VII     | \$50,000,000 - \$100,000,000      |
|   | VIII    | \$100,000,000 - \$250,000,000     |
|   | IX      | \$250,000,000 - \$500,000,000     |
|   | X       | \$500,000,000 - \$750,000,000     |
|   | XI      | \$750,000,000 - \$1,000,000,000   |
|   | XII     | \$1,000,000,000 - \$1,250,000,000 |
|   | XIII    | \$1,250,000,000 - \$1,500,000,000 |
|   | XIV     | \$1,500,000,000 - \$2,000,000,000 |
|   | XV      | Greater than \$2,000,000,000      |

Public Risk Insurance Agency always strives to place your coverage with highly secure insurance companies. We cannot, however, guarantee the financial stability of any carrier.



### ITEMS REQUIRED TO BIND

# Documents Provided Under Separate Cover **REVISED 8/23/2017**

#### **Loss Limit Property:**

- TRIA Disclosures
- Inspection Contact Information
- Acknowledgement of Non-Admitted Carrier

#### Preferred Excess General Liability, Auto Liability and Workers' Compensation:

- Uninsured Motorist Form
- Preferred Signature Page
- Preferred SIR Signature Page
- Preferred Participation Agreement

#### **Law Enforcement Liability:**

- PRU-TX Law Enforcement Liability Application
- Acknowledgement of Non-Admitted Carrier

#### **Public Officials Liability/Employment Practices Liability:**

Warranty Letter

#### **Crime & Cyber Liability:**

• What is the maximum number of unique individuals for whom you collect, store or process any amount of personal information?

#### Marine:

- Licenses and/or Resumes of common operators of the fleet if P&I coverage is requested.
- Confirmation of the projected gross receipts of the wharfinger's exposure.

#### **Pollution Liability:**

- Completed Storage Tank Coverage Supplemental Application
- Most recent tank tightness test results for all ASTs
- Acknowledgement of Non-Admitted Carrier

#### **Storage Tank Liability:**

- TRIA Terrorism Accept/Reject Form
- Proposal Acceptance Form

Per Florida Statute, the insured is required to sign the following E&S disclosure:

| City of Key West                                 |      |  |
|--|------|--|
| Named Insured                                    |      |  |
|  |      |  |
| Signature of Insured's Authorized Representative | Date |  |
|  |      |  |
| Name of Excess and Surplus Lines Carrier         |      |  |
| Property   |      |  |
| Type of Insurance                                |      |  |
| 10/1/2017  |      |  |
| Effective Date of Coverage                       |      |  |



Per Florida Statute, the insured is required to sign the following E&S disclosure:

| City of Key West                                 |      |  |
|--|------|--|
| Named Insured                                    |      |  |
|  |      |  |
|  |      |  |
| Signature of Insured's Authorized Representative | Date |  |
|  |      |  |
| Lloyds of London                                 |      |  |
| Name of Excess and Surplus Lines Carrier         |      |  |
|  |      |  |
| Terrorism  |      |  |
| Type of Insurance                                |      |  |
|  |      |  |
| 10/1/2017  |      |  |
| Effective Date of Coverage                       |      |  |

Per Florida Statute, the insured is required to sign the following E&S disclosure:

| City of Key West                                 |      |  |
|--|------|--|
| Named Insured                                    |      |  |
|  |      |  |
|  |      |  |
| Signature of Insured's Authorized Representative | Date |  |
| QBE Specialty Insurance Company                  |      |  |
| Name of Excess and Surplus Lines Carrier         |      |  |
|  |      |  |
| Law Enforcement Liability                        |      |  |
| Type of Insurance                                |      |  |
|  |      |  |
| 10/1/2017  |      |  |
| Effective Date of Coverage                       |      |  |



Per Florida Statute, the insured is required to sign the following E&S disclosure:

| City of Key West                                 |      |
|--|------|
| Named Insured                                    |      |
|  |      |
|  |      |
| Signature of Insured's Authorized Representative | Date |
| Indian Harbor Insurance Company                  |      |
| Name of Excess and Surplus Lines Carrier         |      |
| Dellada a Liabilia                               |      |
| Pollution Liability                              |      |
| Type of Insurance                                |      |
|  |      |
| 11/1/2017  |      |
| Effective Date of Coverage                       |      |

