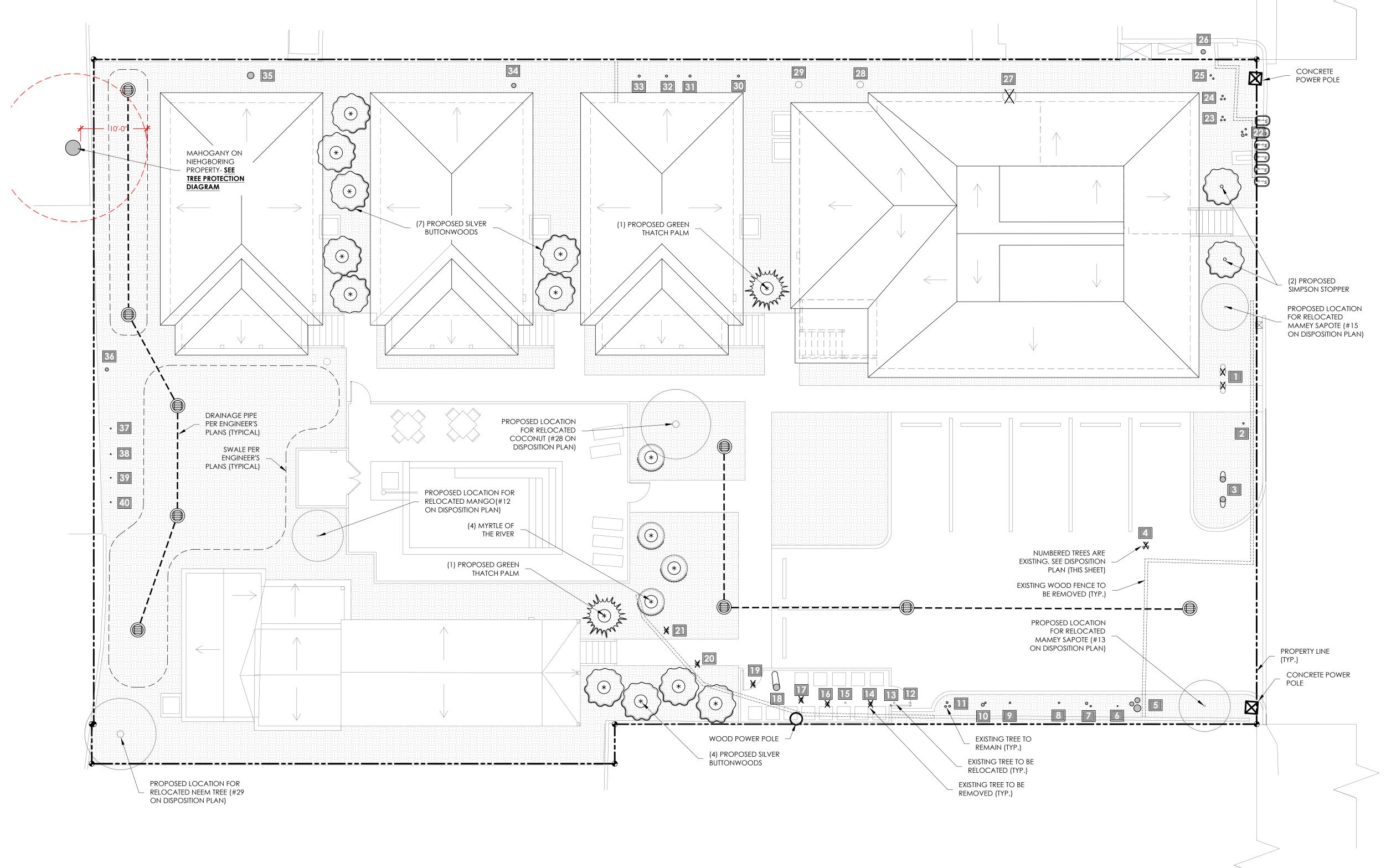
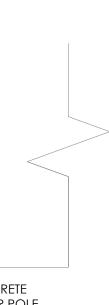
# disposition plan



SILVER PALMS INN 1020 MARGARET STREET

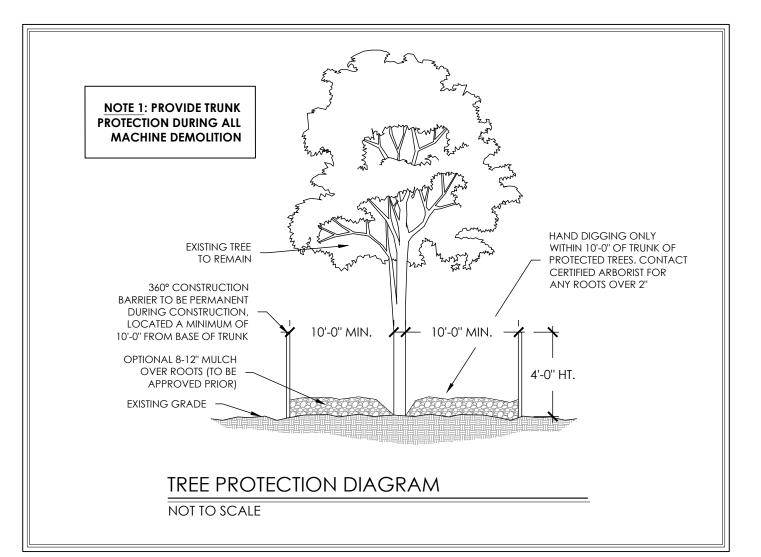
# TREE DISPOSITION & PLANTING PLAN



### PROPOSED PLANT LIST (REPLACEMENTS)

TREES & PALMS				
QTY.	Botanical Name	Common Name	Specification	Caliper
11	Conocarpus erectus	Silver buttonwood	8' PH. Full and Bushy	1" Min.
4	Calyptranthes zuzygium	Myrtle of the River	8' PH	1" Min.
2	Thrinax radiata	Green Thatch Palm	6' PH	n/a
2	Myrcianthes fragrans	Simpson Stopper	5' PH, Full and Bushy	1" Min.

TREE DISPOSITION PLAN							
ID	Botanical Name	Common Name	Size	Disposition			
TREES & PALMS							
1	Cocos nucifera	Coconut Palm	Double, > 10' HT	REMOVE			
2	Annona sp.	Soursop	4" Caliper	REMAIN			
3	Cocos nucifera	Coconut Palm	Double, > 10' HT	REMAIN			
4	Conocarpus erectus	Silver buttonwood	5" Caliper	REMOVE			
5	Moringa oleifera	Moringa Tree	16" Caliper	REMAIN			
6	Euphoria longana	Longan	1" Caliper	REMAIN			
7	Conocarpus erectus	Silver buttonwood	3" Caliper	REMAIN			
8	Mangifera indica	Mango	1" Caliper	REMAIN			
9	Mangifera indica	Mango	1" Caliper	REMAIN			
10	Conocarpus erectus	Silver buttonwood	4" Caliper	REMAIN			
11	Annona sp.	Soursop	6" Caliper	REMAIN			
12	Mangifera indica	Mango	1" Caliper	RELOCATE			
13	Pouteria sapota	Mamey Sapote	1" CA, Unregulated	RELOCATE			
14	Conocarpus erectus	Silver buttonwood	Hedge, Unregulated	REMOVE			
15	Pouteria sapota	Mamey Sapote	1" CA, Unregulated	RELOCATE			
16	Conocarpus erectus	Silver buttonwood	Hedge, Unregulated	REMOVE			
17	Conocarpus erectus	Silver buttonwood	Hedge, Unregulated	REMOVE			
18	Azadirachta indica	Neem Tree	14" Caliper	REMAIN			
19	Conocarpus erectus	Silver buttonwood	Hedge, Unregulated	REMOVE			
20	Conocarpus erectus	Silver buttonwood	3" Caliper	REMOVE			
21	Conocarpus erectus	Silver buttonwood	3" Caliper	REMOVE			
22	Conocarpus erectus	Silver buttonwood	6" Caliper	REMAIN			
23	Conocarpus erectus	Silver buttonwood	5" Caliper	REMAIN			
24	Conocarpus erectus	Silver buttonwood	4" Caliper	REMAIN			
25	Conocarpus erectus	Silver buttonwood	3" Caliper	REMAIN			
26	Moringa oleifera	Moringa Tree	5" Caliper	REMAIN			
27	Syzygium samarangense	Wax Jambu	20" Caliper	REMOVE			
28	Cocos nucifera	Coconut Palm	< 10' HT	RELOCATE			
29	Azadirachta indica	Neem Tree	10" Caliper	RELOCATE			
30	Unknown Tree	Unknown Tree	3" Caliper	REMAIN			
31	Mangifera indica	Mango	2" Caliper	REMAIN			
32	Annona sp.	Soursop	1" Caliper	REMAIN			
33	Mangifera indica	Mango	1" Caliper	REMAIN			
34	Psidium sp.	Guava	6" Caliper	REMAIN			
35	Unknown Tree	Unknown Tree	12" Caliper	REMAIN			
36	Mangifera indica	Mango	1" Caliper	REMAIN			
37	Euphoria longana	Longan	1" Caliper	REMAIN			
38	Annona sp.	Soursop	1" Caliper	REMAIN			
39	Annona sp.	Soursop	1" Caliper	REMAIN			
40	Annona sp.	Soursop	1" Caliper	REMAIN			
70		3001300					

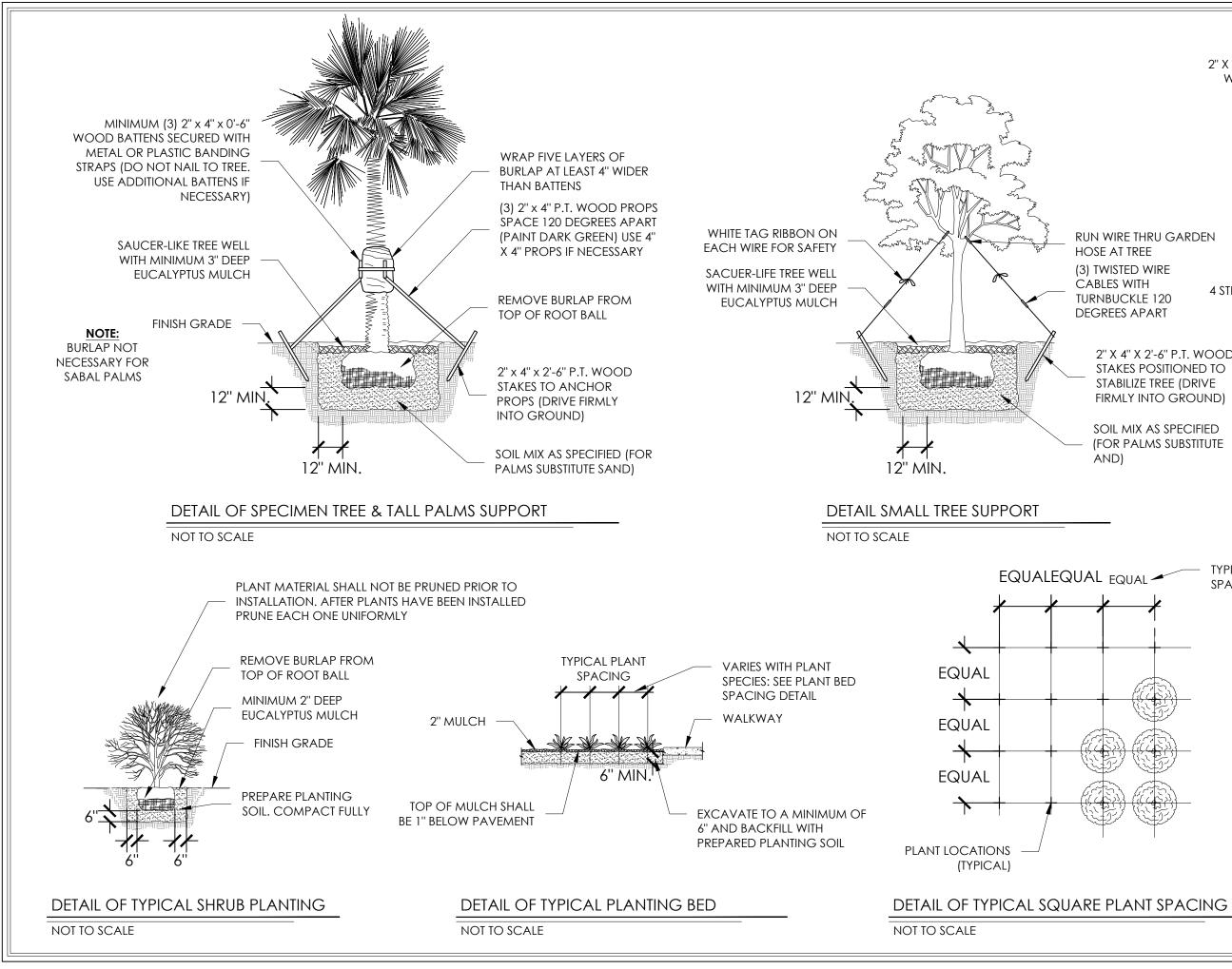


NOTE: GENERAL CONTRACTOR TO COORDINATE ALL TREE REMOVALS & RELOCATIONS WITH QUALIFIED LANDSCAPE CONTRACTOR OR ARBORIST AS WELL AS COORDINATION WITH CITY AND TREE COMMISSION OFFICIALS. NO EXCEPTIONS.

**NOTE:** CONTRACTOR TO CONFIRM ALL JURISDICTIONAL APPROVALS ARE IN PLACE BEFORE PROCEEDING WITH ANY SITE WORK. NO EXCEPTIONS



CRAIG REYNOLDS landscape architecture craigreynolds.net 305.292.7243 517 Duval Street, Suite 204 Key West, Florida 33040



### GENERAL LANDSCAPE NOTES:

- . CHANGES MAY OCCUR DURING THE NORMAL COURSE OF IMPLEMENTATION. VERBAL CHANGE ORDERS WILL NOT BE HONORED. ANY CHANGES MUST BE SUBMITTED TO LANDSCAPE ARCHITECT IN WRITING AS A CHANGE ORDER TO BE REVIEWED AND APPROVED IN WRITING BY OWNER/CLIENT.
- . ALL NEWLY PLANTED AREAS TO RECEIVE 100% COVERAGE BY AUTOMATIC IRRIGATION SYSTEM (DRIP PREFERRED) UNLESS OTHERWISE DIRECT BY OWNER. LANDSCAPE CONTRACTOR TO COORDINATE INSTALLATION OF IRRIGATION SYSTEM WITH IRRIGATION CONTRACTOR. IRRIGATION TIME CLOCK TO BE HARD WIRED ON COMPLETION - RESPONSIBILITY OF IRRIGATION CONTRACTOR. LANDSCAPE CONTRACTOR TO HAND WATER OR ARRANGE FOR WATERING DURING PLANTING UNTIL IRRIGATION SYSTEM IS 100% OPERABLE. THIS IS THE RESPONSIBILITY OF THE LANDSCAPE CONTRACTOR.
- . LANDSCAPE CONTRACTOR TO BECOME FAMILIAR WITH THE SCOPE OF WORK AS WELL AS THE SITE, DIGGING CONDITIONS, AND ANY OBSTACLES PRIOR TO BIDDING. 4. LANDSCAPE CONTRACTOR SHALL LOCATE AND VERIFY ALL UNDERGROUND UTILITIES
- PRIOR TO DIGGING.
- 5. ALL PLANT MATERIAL IS TO BE FLORIDA NO. 1 OR BETTER. FLORIDA DEPARTMENT OF AGRICULTURE GRADES AND STANDARDS, PARTS I & II, 1975, RESPECTIVELY. 6. ALL TREES TO BE STAKES IN A GOOD WORKMANLINE MANNER. NO NAIL STAKING
- PERMITTED (REFER TO PLANTING DETAILS). 7. LANDSCAPE PLAN SHALL BE INSTALLED IN COMPLIANCE WITH ALL LOCAL CODES. 8. ALL TREE HOLES TO BE BACK FILLED AROUND AND UNDER ROOT BALL WITH WASHED BEACH SAND. ALL SHRUB BEDS TO BE INSTALLED WITH WASHED BEACH SAND (SEE SPEC).
- 9. ALL SHRUBS AND GROUND COVERS SHALL BE GUARANTEED FOR SIX MONTHS FROM DATE OF FINAL ACCEPTANCE. ALL TREES & PALMS ARE TO GUARANTEED FOR ONE YEAR FROM DATE OF FINAL ACCEPTANCE - NO EXCEPTIONS
- 10. ALL PLANTING BEDS SHALL BE WEED AND GRASS FREE. 11. ALL TREES, PALMS, SHRUBS AND GROUND COVER PLANTS SHALL BE FERTILIZED AT INSTALLATION ACCORDING TO MANUFACTURERS' RECOMMENDATIONS. TYPE AND AMOUNT OF FERTILIZER IS UP TO DISCRETION OF LANDSCAPE CONTRACTOR IN ORDER TO AVOID "BURN" ON PLANTS THAT MAY ALREADY CONTAIN FERTILIZER FROM NURSERY AND ENSURE PROPER ESTABLISHMENT TO MAINTAIN CONTRACTORS WARRANTY. 12. PLANTING PLAN SHALL TAKE PRECEDENCE OVER PLANT LIST IN CASE OF
- DISCREPANCIES.
- 13. NO CHANGE SHALL BE MADE WITHOUT PRIOR CONSENT OF LANDSCAPE ARCHITECT. 14. ALL MATERIAL SHALL BE SUBJECT TO AVAILABILITY AT TIME OF INSTALLATION.
- SUBSTITUTIONS MAY BE MADE AFTER CONSULTATION WITH LANDSCAPE ARCHITECT. 15. LANDSCAPE CONTRACTOR TO COORDINATE HIS WORK WITH GENERAL CONTRACTOR,
- IRRIGATION CONTRACTOR, AND THE ELECTRICAL CONTRACTOR.
- 16. ALL EXISTING PLANT MATERIAL TO REMAIN SHALL BE PROTECTED. 17. ALL TREES TO BE RELOCATED WILL BE ROOT PRUNED 30 DAYS MINIMUM (OR MORE IF
- REQUIRED BY SPECIES). UPON RELOCATION, THIN OUT 30% OF THE RELOCATED TREES' CANOPY. 18. AFTER REMOVAL OR RELOCATION OF EXISTING TREES AND PALMS, BACKFILL TREE PIT
- WITH WASHED BEACH SAND, AND SOD DISTURBED AREA, IF REQUIRED. 19. ALL TREES ON SOD AREA SHALL RECEIVE A MULCH RING 2" IN DIAMETER TYPICAL.
- 20. ALL TREES SHALL HAVE 2" CALIPER AT D.B.H. MINIMUM FOR A 10' HEIGHT TREE.
- 21. ALL 1 GALLON MATERIAL TO HAVE 12" SPREAD MINIMUM, ALL 3 GALLON MATERIAL TO HAVE 20-24" SPREAD MINIMUM. 22. LANDSCAPE CONTRACTOR TO BE COUNTY OR CITY LICENSED WHERE WORK IS TO BE
- PERFORMED. LIABILITY AND WORKMANS COMP INSURANCE IS REQUIRED FOR EACH AND EVERY EMPLOYEE TO BE ON-SITE AT ANY TIME DURING IMPLEMENTATION. PAPERWORK TO THIS EFFECT TO BE PROVIDED ON REQUEST WITHIN 2 BUSINESS DAYS.

## SILVER PALMS INN 1020 MARGARET STREET

TREE BRACING NOTES:

2" AND LARGER CALIPER TREES BRACED BY GUYING:

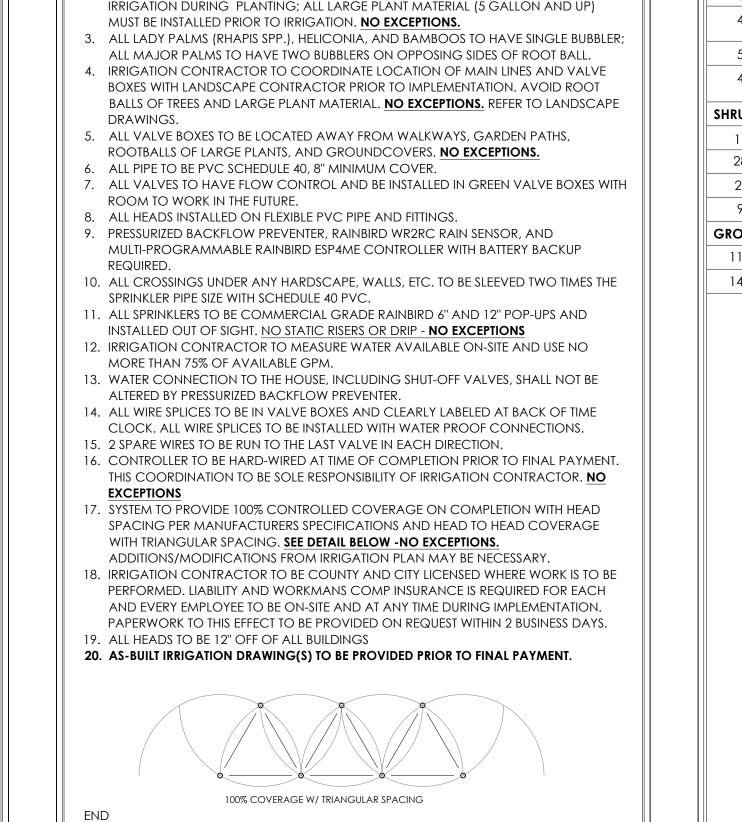
- 1. CHOOSE THE CORRECT SIZE AND NUMBER OF STAKES AND SIZE OF HOSE AND WIRE. GUYING SHALL BE COMPLETED WITHIN 48 HOURS OF PLANTING THE TREE 2. CUT LENGTHS OF STAKING HOSE TO EXTEND 2 INCHES PAST TREE TRUNK WHEN WRAPPING AROUND.
- SPACE STAKES EVENLY ON OUTSIDE OF WATER RING AND DRIVE EACH FIRMLY INTO GROUND. STAKES SHOULD BE DRIVEN AT A 30 DEGREE ANGLE WITH THE POINT OF THE STAKE TOWARD THE TREE UNTIL 4 TO 5 INCHES ARE LEFT SHOWING.
- 4. PLACE THE HOSE AROUND THE TRUNK JUST ABOVE THE LOWEST BRANCH. THREAD THE WIRE THROUGH THE HOSE AND PAST THE STAKE, ALLOWING APPROXIMATELY 2 FEET OF EACH OF THE TWO ENDS BEYOND THE STAKE BEFORE CUTTING THE WIRE.
- 6. TWIST WIRE AT RUBBER HOSE TO KEEP IT IN PLACE PULL WIRE DOWN AND WIND BOTH ENDS AROUND STAKE TWICE. TWIST WIRE BACK
- ONTO ITSELF TO SECURE IT BEFORE CUTTING OFF THE EXCESS. 8. THE ABOVE PROCEDURES ARE TO BE FOLLOWED FOR EACH STAKE, KEEPING THE TREE STRAIGHT AT ALL TIMES. THERE SHOULD BE A 1 TO 3 INCH SWAY IN THE TREE (THE
- WIRES SHOULD NOT BE PULLED TIGHT) FOR BEST ESTABLISHMENT. 9. FLAG THE GUY WIRES WITH SURVEYORS FLAGGING OR APPROVED EQUAL FOR
- SAFETY. 10. GUYS ARE NOT TO BE REMOVED UNTIL APPROVED BY LANDSCAPE CONTRACTOR.

SPECIMEN TREES AND TALL PALMS BRACED WITH PROPS:

- 11. CHOOSE THE CORRECT SIZE, LENGTH, AND NUMBER OF PROPS TO BE USED (PRESSURE TREATED (PT) 2"X4", 4"X4").
- 12. WRAP AT LEAST 5 LAYERS OF BURLAP AROUND TRUNK OF THE PALM AT LEAST 4 INCHES WIDER THAN THE BATTENS BEING USED. BATTENS SHOULD BE MOUNTED AT A POINT  $\frac{1}{3}$  OF THE DISTANCE FROM GROUND TO THE CLEAR TRUNK OF THE TREE OR PALM, BUT NOT LESS THAN 4 FEET, WHICHEVER IS GREATER.
- 13. SELECT THE PROPER LENGTH AND SIZE OF BATTENS (PT 2"X4"X12"-16") 14. USE THE SAME NUMBER OF BATTENS AS PROPS BEING USED.
- 15. PLACE THE BATTENS VERTICALLY AND EVENLY SPACED AGAINST THE BURLAP.
- 16. PLACE THE BATTENS IN PLACE WITH METAL OR PLASTIC BANDING STRAPS. DO NOT NAIL INTO TREE.
- 17. WEDGE LOWER END OF PROP INTO SOIL AND SECURE WITH A 2"X4"X30" STAKES. PROPS SHOULD BE INSTALLED AT A 30 TO 40 DEGREE ANGLE FROM THE BATTENS AND OF SUFFICIENT LENGTH TO REACH THE GROUND. NOTE: ON STRAIGHT TREES OR PALMS, SPACE PROPS EQUAL DISTANCE AROUND TREE OR PALM. ON CURVED PALMS
- OR TREES, SPACE PROPS AGAINST THE FRONT OF THE CURVE OF THE PALM OR TREE. 18. CUT A SMOOTH ANGLE AT THE END OF THE PROPS. ALIGN WITH AND NAIL INTO BATTENS. DO NOT PENETRATE TREE OR PALM WITH NAILS.
- 19. IF IT APPEARS THAT ADDITIONAL CONSTRUCTION WORK WILL TAKE PLACE NEAR TO OR IN VICINITY OF THE NEWLY BRACED TREES OR PALMS, THEN PROPS ARE TO BE CLEARED LABELED WITH THE STATEMENT "DO NOT REMOVE".
- 20. PROPS ARE NOT TO BE REMOVED UNTIL APPROVED BY THE LANDSCAPE CONTRACTOR.

END



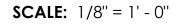


Qty.	Botanical Name	Common Name	Specifications
ORNAM	ENTAL/ NON-CANOPY TREES & PALMS		
2	Coccoloba diversifolia	Pigeon Plum	8' PH, standard, full and bushy
6	Myrcianthes fragrans	Simpson Stopper	6' PH, standard, full and bushy
4	Krugiodendron ferreum	Black Ironwood	(1) 8' PH, standard. (3) 7 gallon, full and bushy
5	Calyptranthes zuzygium	Myrtle of the River	7 gallon, full and bushy
4	Sabal Palmetto	Cabbage Palm	slicks, CT +/- 10' - must clear eaves of building
SHRUBS	& ACCENTS		
11	Serenoa repens	Saw Palmetto	green, 14" PH MIN.
28	Gymnanthes lucida	Crabwood	7 gallon, full
21	Chrysobalanus icaco	Cocoplum	3 gallon, full
9	Byrsonima lucida	Locust Berry	3 gallon, full
GROUNI	DCOVER		
115	Chrysobalanus icaco 'Horizontal'	Horizontal Cocoplum	3 gallon, full
140	Lantana camara 'Purple'	Purple Trailing Lantana	1 gallon, full

### 2" X 4" X 2'-6" P.T. wood stake NBUCKLE TREE PIT FORCED -RUBBER HOSE 4 STRAND #10 ROOT BALL GALVANIZED GAUGE WIRE TWISTED WHITE TAG RUN WIRE THRU GARDEN RIBBON ON EACH HOSE AT TREE WIRE FOR SAFETY (3) TWISTED WIRE CABLES WITH 4 STRAND #10 GALVANIZED TURNBUCKLE 120 GAUGE WIRE TWISTED DEGREES APART TURNBUCKLE 2" X 4" X 2'-6" P.T. WOOD STAKES POSITIONED TO STABILIZE TREE (DRIVE FIRMLY INTO GROUND) 2" X 4" X 2'-6" P.T. WOOD STAKES POSITIONED TO STABILIZE TREE SOIL MIX AS SPECIFIED (DRIVE FIRMLY INTO GROUND) (FOR PALMS SUBSTITUTE AND) DETAIL OF TYPICAL TREE GUYING NOT TO SCALE TYPICAL PLANT spacing TYPICAL PLANT Spacing PLANT LOCATIONS (TYPICAL) EQU EQUAI 🖌 EQ.🖌 EQ. / DETAIL OF TYPICAL TRIANGULAR PLANT SPACING NOT TO SCALE

### **IRRIGATION NOTES:**

- IRRIGATION CONTRACTOR TO PROVIDE LINE ITEMS IN BID WITH ALL MATERIALS USED INCLUDING BUT NOT LIMITED TO HEAD COUNT AND TYPE, NUMBER OF VALVES, AND
- ESTIMATED USAGE IN GPM. NO EXCEPTIONS. 2. LANDSCAPE IRRIGATION CONTRACTOR TO COORDINATE INSTALLATION OF IRRIGATION WITH PROJECT LANDSCAPE CONTRACTOR TO AVOID DAMAGE TO
- IRRIGATION DURING PLANTING; ALL LARGE PLANT MATERIAL (5 GALLON AND UP)

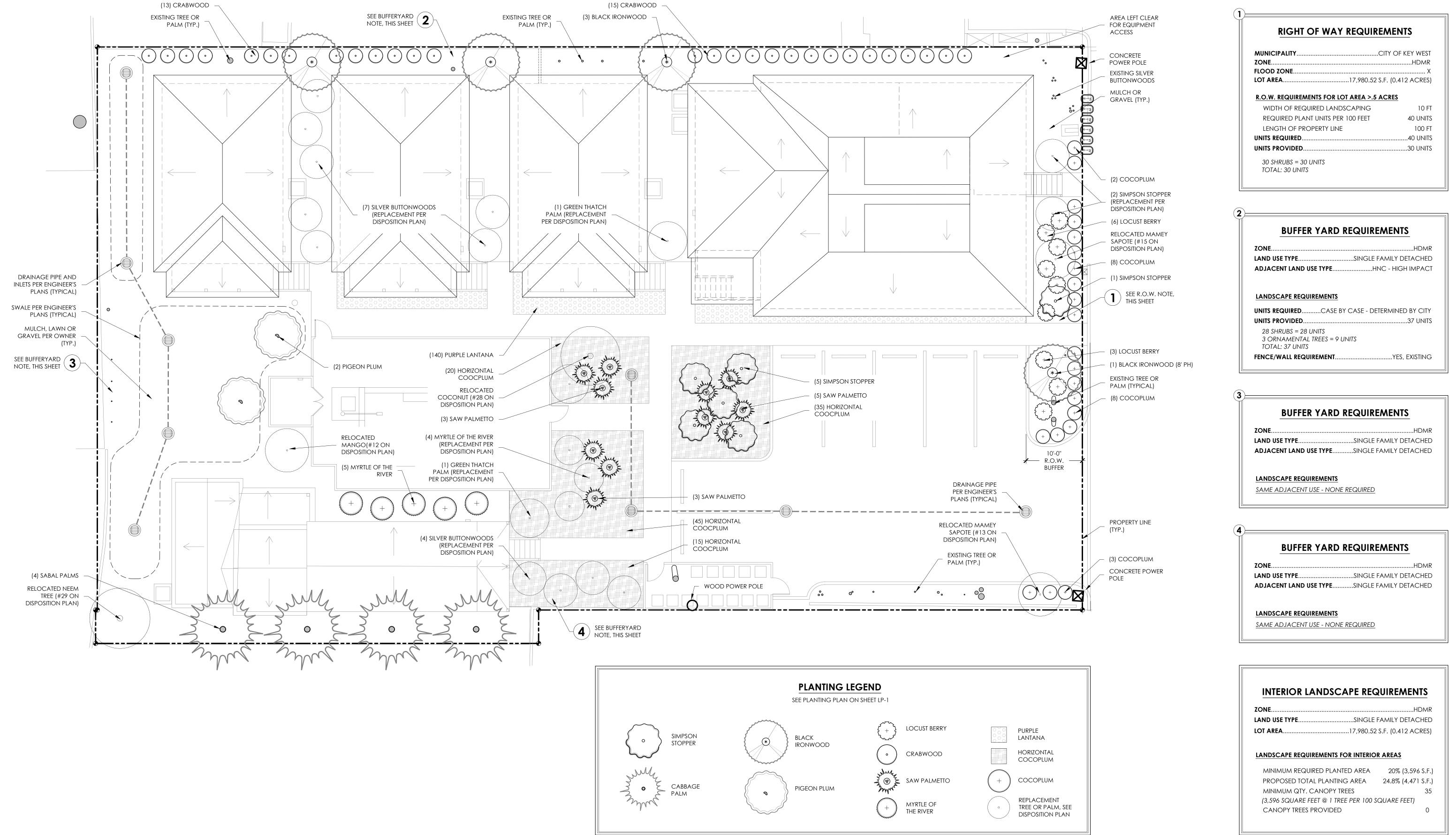


**DATE:** August 17, 2020

drawn by: LMK







## SILVER PALMS INN 1020 MARGARET STREET

## PLANTING PLAN

**SCALE:** 1/8" = 1' - 0"

**DATE:** August 17, 2020

SHEET LP-2

